# Fact Book 2017

University of Pittsburgh



Institutional Research



#### Foreword

The Office of Institutional Research is pleased to present the University of Pittsburgh *Fact Book 2017*. This annually produced book is intended to be a useful source of information about the University of Pittsburgh. The information provided on these pages reflects much of what Institutional Research reports on behalf of the University, throughout the year. The Fact Book includes the most current information available for either an academic or fiscal year, as well as historical information.

Most of the information included in the Fact Book is compiled by Institutional Research from data sources developed by the office to respond to the planning, budgeting, and governmental compliance requirements of the University. If the source of the data presented is different from Institutional Research, the office providing this information is cited. In regards to these offices, Institutional Research is wholeheartedly grateful for the assistance that they have provided. IR's Director, Bob Goga, along with Information and Reporting Analyst, Diane Drazdzinski, while primarily responsible for content and presentation, are also grateful for the valuable support and significant contribution provided by IR Project Director, Rob Rodgers.

We hope that you find the Fact Book useful and informative. We encourage your comments and suggestions on how to improve future editions.



Office of Institutional Research | 1909 Cathedral of Learning, Pittsburgh, PA 15260 www.ir.pitt.edu | Phone: 412-624-6767 | Fax: 412-648-0384





# **GENERAL INFORMATION**



# **MISSION STATEMENT**

The University of Pittsburgh, founded in 1787, is one of the oldest institutions of higher education in the United States. As one of the nation's distinguished comprehensive universities, the resources of the University constitute an invaluable asset for the intellectual, economic, and social enrichment of Pennsylvania, while the international prestige of the University enhances the image of Pennsylvania throughout the world.

The University's mission is to:

- provide high-quality undergraduate programs in the arts and sciences and professional fields, with emphasis upon those of special benefit to the citizens of Pennsylvania;
- offer superior graduate programs in the arts and sciences and the professions that respond to the needs of Pennsylvania, as well as to the broader needs of the nation and the world:
- engage in research, artistic, and scholarly activities that advance learning through the extension of the frontiers of knowledge and creative endeavor;
- cooperate with industrial and governmental institutions to transfer knowledge in science, technology, and health care;
- offer continuing education programs adapted to the personal enrichment, professional upgrading, and career advancement interests and needs of adult Pennsylvanians; and
- make available to local communities and public agencies the expertise of the University in ways that are consistent with
  the primary teaching and research functions and contribute to social, intellectual, and economic development in the
  Commonwealth, the nation, and the world.

The trustees, faculty, staff, students, and administration of the University are dedicated to accomplishing this mission, to which they pledge their individual and collective efforts, determined that the University shall continue to be counted among the prominent institutions of higher education throughout the world.



### **GUIDE TO FACT BOOK DEFINITIONS**

For the most part, universities share in the terminology used to describe enrollment, employment, and indeed, all other facets of a university's activities. However, there are nuances that are peculiar to each. The definitions that are presented here reflect the taxonomy used by the University of Pittsburgh, and as such are referenced here in the *Fact Book*.

#### Academic Rank

A categorization which includes: Professor, Associate Professor, Assistant Professor, Instructor, Lecturer, and Other, with that last category used for faculty who are Librarians, Scholars, and Teachers.

#### **Academic Year**

This is the year that begins on September 1 and then ends on August 31. Comprising this twelve-month period is the Fall Term, which runs from late August to December; the Spring Term, which runs from January to April; and the Summer Term, which runs from May to August. Summer Sessions run concurrently with the Summer Term.

#### Campus

This is one of the five geographic locations of the University of Pittsburgh. In addition to the Pittsburgh Campus, the regional campuses of the University are located in: Johnstown, Greensburg, Titusville, and Bradford.

#### **Certificate Category**

There are various types of certificates that are awarded at the completion of specific academic programs. As such, the certificate designation is based upon the level of the academic program. The first order of specificity is Undergraduate Certificate versus Graduate Certificate. Then within each, provision is made for further levels of detail, as follows: Undergraduate Certificates are specifically designated in the Fact Book as CERT; Graduate Certificates as: ADVCT, ADVCTM, ADVCTD, ADVCTG, and ADVCTP.

#### **Certificate Program**

An academic program whose completion is recognized by conferring upon the student an award referred to as a certificate.

#### **Degree Category**

A degree classification which includes: Associate, Baccalaureate, Master's, Doctorate-Research/Scholarship, and Doctorate-Professional Practice.

#### Degree Program

An academic program whose completion is recognized by conferring upon the student an award referred to as a degree.

#### Degree Type

A specific degree within a degree category, for example: BA, MA, PhD, MD, and so on.



### **GUIDE TO FACT BOOK DEFINITIONS (continued)**

#### **Fiscal Year**

The year begins on July 1 and then ends on June 30.

#### Full-Time Equivalent (FTE) Enrollment

A calculated number derived by adding the number of full-time students to 40 percent of the number of part-time students.

#### Instructional Faculty

University faculty associated with teaching activities, as defined by the American Association of University Professors.

#### Level

#### Graduate Students

Those students enrolled in programs leading to a graduate degree or certificate. Also included are those students who are enrolled for graduate coursework but who are not seeking a graduate degree or certificate.

#### Graduate Students (continued)

Doctoral students are enrolled in programs that are classified as follows:

#### **Doctorate-Professional Practice**

These degree programs are the professional degree programs of the School of Medicine (MD), the School of Dental Medicine (DMD), the School of Pharmacy (PharmD), the School of Law (JD), the School of Nursing (DNP), the School of Health and Rehabilitation Sciences (AUD, DPT, CSCD), and the School of Education (EdD – approved in June 2014).

#### Doctorate-Research/Scholarship

Degree programs in this classification are all doctoral degree programs other than those identified as Doctorate-Professional Practice.

#### Undergraduate Students

Those students enrolled in programs leading to an undergraduate degree or certificate. Also included are students enrolled for undergraduate coursework but who are not seeking an undergraduate degree or certificate.

#### **Postdoctoral Associate**

This is a transitional position and is viewed as preparatory for an academic and or research career. Individuals in this classification are considered employees of the University.

#### **Postdoctoral Scholar**

This is a transitional position and is viewed as preparatory for an academic and or research career. Individuals in this position are paid from a University grant that prohibits the individual from being considered an employee, or are paid from a grant whose funding source does not permit collection of a fringe rate, or are being paid a stipend by an agency outside the University.



# **GUIDE TO FACT BOOK DEFINITIONS (continued)**

#### Race

#### For Faculty and Staff

The U.S. Department of Labor classification wherein an individual's race is reported in terms of the following: Black or African American, American Indian or Alaskan Native, Asian, Native Hawaiian or Other Pacific Islander, Hispanic or Latino, White, and Two or More Races.

#### For Students

The U. S. Department of Education's classification taxonomy wherein an individual's race is reported in terms of the following: International, Black or African American, American Indian or Alaskan Native, Asian, Native Hawaiian or Other Pacific Islander, Hispanic or Latino, White, and Two or More Races.

#### **Research Associate**

This is an appointment that involves substantially full-time research or scholarship, is renewable, and is not viewed as preparation for another position. These Individuals are considered employees of the University.

#### School

This is an academic unit that is responsible for the administration of the institution's academic programs.

#### Status

#### Full-time students

Undergraduate students registered for 12 or more credits in a term. Graduate students and first professional students registered for 9 or more credits in a term.

#### Part-time students

Undergraduate students registered for fewer than 12 credits in a term. Graduate students and first professional students registered for fewer than 9 credits in a term.

#### **Tenure**

A status accorded to those members of the University's faculty who have demonstrated high ability and achievement in their dedication to the growth of human knowledge.



# SPECIALIZED ACCREDITATIONS BY SCHOOL, PROGRAM, AND ACCREDITING AGENCY

The University of Pittsburgh is accredited by the Middle States Commission on Higher Education, 3624 Market Street, Philadelphia, PA 19104, 267-284-5000. The following table lists, by school and program, specialized accreditations.

School	Program/Other	Description	Accrediting Agency
	Chemistry	Baccalaureate degree program	American Chemical Society
Dietrich School of Arts and Sciences	Clinical Psychology	Doctoral (research/scholarship) degree program	American Psychological Association, Committee on Accreditation and Psychological Clinical Science Accreditation System
		Baccalaureate, master's, and doctoral degree	
	Theatre Arts	(research/scholarship) programs	National Association of Schools of Theatre
	English Language Institute	Intensive English Program	Commission on English Language Accreditation
Katz Graduate School of Business and College of Business Administration	Business	Baccalaureate and master's degree programs	American Assembly of Collegiate Schools of Business International: Association to Advance Collegiate Schools of Business
	Orientation and Mobility for Visually Impaired and Teacher of the Visually Impaired	Teacher certification programs	Association for Education and Rehabilitation of the Blind and Visually Impaired
	Applied Behavior Analysis Program	Teacher certification program	Behavior Analyst Certification Board
School of Education	Early Childhood Education Program, Education of Students with Mental and Physical Disabilities Certification Program, K-12 Principal Certification Program, Master of Arts in Teaching Program, Primary Plus: PreK-4 Teacher Certification Program, Reading Specialist Certification Program, Special Education Program, Superintendent's Letter of Eligibility Certification Program, Supervisor of Curriculum and Instruction Certification Program, and the Supervisor of Special Education Certification Program	Teacher certification programs	Pennsylvania Department of Education



# SPECIALIZED ACCREDITATIONS BY SCHOOL, PROGRAM, AND ACCREDITING AGENCY (continued)

School	Program/Other	Description	Accrediting Agency
Swanson School of Engineering	Bioengineering, Chemical Engineering, Civil Engineering, Computer Engineering, Cooperative Engineering Education Program (excluding Engineering Physics within this program), Electrical Engineering, Engineering Physics, Engineering Science, Industrial Engineering, Materials Science and Engineering, Mechanical Engineering and Metallurgical Engineering	Baccalaureate degree programs	Accreditation Board for Engineering and Technology, Inc.
School of Law	Law	Doctoral (professional practice) degree program	American Bar Association, Council of the Section of Legal Education and Admissions to the Bar
Graduate School of Public and International Affairs	International Development, Public Administration, and Public and International Affairs	Master's degree programs	Network of Schools of Public Policy, Affairs, and Administration, Commission on Peer Review and Accreditation
School of Social Work	Social Work	Baccalaureate and master's degree programs	Council on Social Work Education, Commission on Accreditation
School of Information	Library and Information Science	Master's degree program	American Library Association, Committee on Accreditation
Sciences	Library Science K-12 Teacher Certification Program	Teacher certification	Pennsylvania Department of Education (conducted through the University's School of Education)
School of Dental	Dental Medicine	Doctoral (professional practice) degree program	American Dental Association, Commission on Dental Accreditation
Medicine	Dental Hygiene and Dental Specialties	Certificate program	American Dental Association, Commission on Dental Accreditation
	Nursing	Baccalaureate, master's, and doctoral (professional practice) degree programs	Commission on Collegiate Nursing Education
School of Nursing	Nurse Anesthesia	Master's degree program	American Association of Nurse Anesthetists, Council on Accreditation of Nurse Anesthesia Education Programs
	Nursing	Continuing education programs	American Nurses Credentialing Center, Pennsylvania State Nurses Association
	School Nurse	Certification program	Pennsylvania Department of Education
School of Pharmacy	Pharmacy	Doctoral (professional practice) degree program	Accreditation Council for Pharmacy Education



# SPECIALIZED ACCREDITATIONS BY SCHOOL, PROGRAM, AND ACCREDITING AGENCY (continued)

School	Program/Other	Description	Accrediting Agency
	Public Health	All master's and doctoral (research/scholarship) degree programs	Council on Education for Public Health
Graduate School of Public Health	Genetic Counseling	Master's degree programs	American Board of Genetic Counseling, Accreditation Council
	Health Administration	Master's degree programs	Commission on Accreditation of Healthcare Management Education
School of Medicine	Medicine	Doctoral (professional practice) degree program	Liaison Committee on Medical Education of the Council on Medical Education of the American Medical Association and the Association of American Medical Colleges
	Athletic Training	Baccalaureate degree program	Commission on Accreditation of Athletic Training Education
	Nutrition and Dietetics, and Coordinated Master in Nutrition and Dietetics	Baccalaureate degree program	American Council for Education in Nutrition and Dietetics, the Accrediting Agency for the Academy of Nutrition and Dietetics.
	Emergency Medicine	Baccalaureate degree program	Commission on Accreditation of Allied Health Information, Committee on Accreditation for the Emergency Medical Services Professionals
	Health Information Management	Baccalaureate degree program	Commission on Accreditation for Health Informatics and Information Management Education
School of Health and Rehabilitation	Occupational Therapy	Master's degree program	American Occupational Therapy Association, Accreditation Council for Occupational Therapy Education
Sciences	Physical Therapy	Doctoral (professional practice) degree program	Commission on Accreditation in Physical Therapy Education
	Rehabilitation Counseling	Master's degree program	Council on Rehabilitation Education
	Speech-Language Pathology	Master's degree program	Council on Academic Accreditation in Audiology and Speech-Language Pathology
	Audiology	Doctoral (professional practice) degree program	Council on Academic Accreditation in Audiology and Speech-Language Pathology
	Physician Assistant Studies	Master's degree program	Accreditation Review Commission on Education for the Physician Assistant, Inc.
	Prosthetics and Orthotics	Master's degree program	National Commission on Orthotics and Prosthetics Education, through the Commission on Accreditation of Allied Health Programs



# SPECIALIZED ACCREDITATIONS BY SCHOOL, PROGRAM, AND ACCREDITING AGENCY (continued)

School	Program/Other	Description	Accrediting Agency
	Civil Engineering Technology, Electrical Engineering Technology, and Mechanical Engineering Technology	Baccalaureate degree programs	Technology Accreditation Commission of the Accreditation Board for Engineering and Technology, Inc.
Johnstown	Early Childhood, Elementary Education, Secondary Education, and Middle Level Education	Teacher certification programs	Pennsylvania Department of Education
	Surgical Technology	Associate degree program	Commission on Accreditation of Allied Health Education Programs
	School Nurse	Certification program	Pennsylvania Department of Education
	Nursing	Baccalaureate degree program	Commission on Collegiate Nursing Education
	Respiratory Care	Associate degree program	Commission on Accreditation of Respiratory Care
Greensburg	Early Childhood Education, Secondary Education, and Spanish Education	Teacher certification programs	Pennsylvania Department of Education
Titusville	Nursing	Associate degree program	Accreditation Commission for Education in Nursing
intusville	Physical Therapist Assistant	Associate degree program	Commission on Accreditation in Physical Therapy Education
	Nursing	Associate and baccalaureate degree programs	Accreditation Commission for Education in Nursing
	Athletic Training	Baccalaureate degree program	Commission on Accreditation of Athletic Training Education
Bradford	Health and Physical Education (K-12)	Baccalaureate degree program	Pennsylvania Department of Education
	Early Level Education (Pre K-4)	Teacher certification programs	Pennsylvania Department of Education (conducted through the University's School of Education)
University Counseling Center	Psychology	Doctoral internship program	American Psychological Association, Committee on Accreditation
Western Psychiatric Institute and Clinic	Clinical Psychology	Internship training program	American Psychological Association, Committee on Accreditation

Source: Office of the Provost, June 2016.



### MEMBER INSTITUTIONS OF THE ASSOCIATION OF AMERICAN UNIVERSITIES

The University of Pittsburgh is a member of the Association of American Universities (AAU), a prestigious organization of 62 preeminent doctorate-granting research institutions in the United States and Canada. The University identifies the AAU as an appropriate peer group for statistical and policy comparisons. The following table provides an alphabetical listing of the 36 public and 26 private universities that comprise the membership of the organization. The table also indicates the state or country in which each institution is located (the abbreviation CN denotes the two Canadian schools), along with the year of admission to the AAU.

#### **AAU Member Institutions: Public**

Georgia Institute of TechnologyGA2010	University of ArizonaAR1985	University of Maryland1969
Indiana University1909	University of California, BerkeleyCA1900	University of Michigan1900
Iowa State University1958	University of California, DavisCA1996	University of Minnesota1908
McGill University1926	University of California, IrvineCA1996	University of MissouriMO1908
Michigan State University1964	University of California, Los AngelesCA1974	University of North CarolinaNC1922
Ohio State University0H1916	University of California, San DiegoCA1982	University of OregonOR1969
Pennsylvania State UniversityPA1958	University of California, Santa BarbaraCA1995	University of PittsburghPA1974
Purdue University1958	University of Colorado1966	University of TexasTX1929
Rutgers, The State University of New JerseyNJ1989	University of Florida FL1985	University of Toronto
Stony Brook University - SUNY <sup>1</sup> NY2001	University of Illinois1908	University of VirginiaVA1904
Texas A&M UniversityTX2001	University of Iowa1909	University of WashingtonWA1950
University at Buffalo - SUNY¹NY1989	University of KansasKS1909	University of WisconsinWI1900

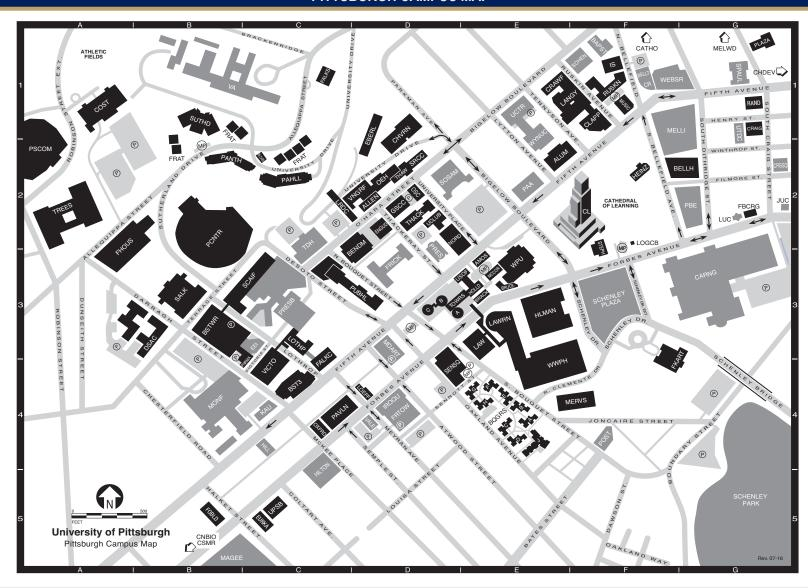
#### **AAU Member Institutions: Private**

Boston University	MA 2012	Emory University GA 19	995	Tulane UniversityLA1958
Brandeis University	MA 1985	Harvard UniversityMA19	900	University of Chicago1900
Brown University	RI 1933	Johns Hopkins University	900	University of PennsylvaniaPA1900
California Institute of Technology	CA 1934	Massachusetts Institute of Technology MA 19	934	University of RochesterNY1941
Carnegie Mellon University	PA 1982	New York University NY 19	950	University of Southern CaliforniaCA1969
Case Western Reserve University	OH 1969	Northwestern University 19	917	Vanderbilt UniversityTN1950
Columbia University	NY 1900	Princeton University	900	Washington UniversityMO1923
Cornell University	NY 1900	Rice UniversityTX19	985	Yale University1900
Duke University	NC 1938	Stanford University CA 19	900	

<sup>&</sup>lt;sup>1</sup>State University of New York.



# PITTSBURGH CAMPUS MAP



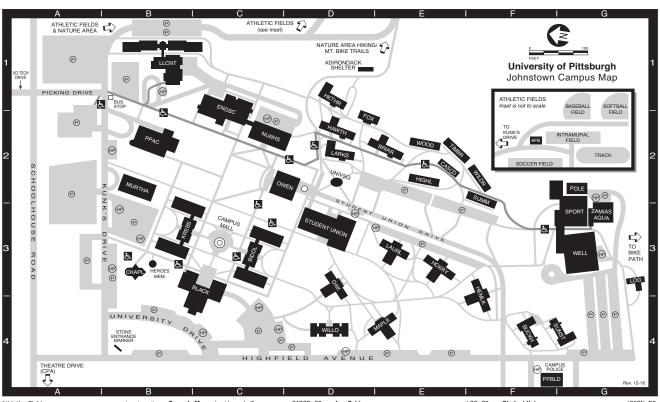


# PITTSBURGH CAMPUS MAP (continued)

Allen HallALLEN		Fraternity Housing ComplexFRAT	B1 C2	UPMC PresbyterianPRESB UPMC Presbyterian South TowerPRESB-S	C3 C3
(Office of Admissions and Financial	EZ	a Evials Fina Auto Building	F3	Public HealthPUBHL	D3
Aid. Office of Alumni Relations)		• Frick Fine Arts BuildingFKART Gardner Steel Conference Center	D2	(Crabtree and Parran Halls)	D3
	Ε0	Heinz Memorial ChapelHEINZ	F2	(	G1
Amos Hall (residence hall)AMOS	E3		C4	Rand BuildingRAND	F1
BAPST (map abbreviation for First Baptist Church)	E3	Hill BuildingHILL	E3	Ruskin HallRUSKN Ryan Catholic Newman CenterCATHO	F1
Barco Law BuildingLAW		Hillman Library			гі
Bellefield Hall BELLH		Hilton Garden Inn	C4	(The Oratory) off map	G1
Bellefield Presbyterian ChurchPRES		Holland Hall (residence hall)	E3	St. Paul Cathedral	
Bellefield TowersBELLT	F1	• Information Sciences Building	F1	Salk HallSALK	B3
Benedum Hall	D3	Iroquois BuildingIROQU	D4	• Scaife HallSCAIF	C3
Thomas E. Starzl Biomedical		Jewish University Center	G2	Schenley Park	G4
Science Tower (Tower 1) and	DO.	Kaufmann Medical BuildingKAU	C4	Schenley PlaceSCHEN	F1
Biomedical Science Tower 2BSTWR		• Langley HallLANGY	E1	Schenley Plaza	F3
Biomedical Science Tower 3BST3		LAW (map abbreviation for Barco Law Building)	Ε0.	Sennott Square SENSQ	D4
Bouquet Gardens BQGRS	E4	Lawrence HallLAWRN	E3	Soldiers & Sailors Memorial Hall & MuseumSOSAM	D2
(residence halls A–J)		Learning Research and	00	Space Research Coordination Center SRCC	D2
Brackenridge Hall (residence hall,BRACK	E3	Development CenterLRDC	C2	Stephen Foster Memorial	F2
Parking Services Office, The Pitt Shop)		Litchfield TowersTOWRS	D3	Sutherland Hall (residence hall)	B1
Bruce Hall (residence hall)		(residence halls A, B, C)		Thackeray Hall (registration)THACK	D2
Building 5BLDG5	C2	Loeffler Building	D4	Thaw HallTHAW	D2
Carnegie Library of Pittsburgh,		Log CabinLOGCB	F2	Thomas Detre Hall of the Western	
Carnegie Museums of Pittsburgh CARNG		Lothrop Hall (residence hall)LOTHP	C3	Psychiatric Institute and ClinicTDH	C2
Cathedral of LearningCL		Lutheran University CenterLUC	G2	TOWRS (map abbreviation for Litchfield Towers)	
CATHO (map abbreviation for Ryan Catholic Newman Cent		Magee-Womens HospitalMAGEE	B5	Trees Hall (athletic facilities)	A2
Center for Bioengineering off mapCNBIO		Mark A. Nordenberg HallNORD	D3	University Center (UPMC)UCTR	E1
Center for Sports MedicineCSMR	B4	(residence hall, Student Health Service)		University Child Development Center	
and Rehabilitation off map		McCormick Hall (residence hall) MCCOR	E3	off mapCHDEV	G1
Charles L. Cost Sports Center	A1	Medical Arts BuildingMDART	D3	University ClubUCLUB	D2
CHDEV (map abbreviation for University Child		Mellon InstituteMELLI	F1	University Public Safety BuildingUPSB	C5
Development Center)		(Pittsburgh Supercomputing Center)		University Store on FifthUSOF	E3
Chevron Science CenterCHVRN		Melwood Maintenance Building		(Book Center, Copy Cat)	
Clapp HallCLAPP	F1	off mapMELWD	G1	University Technology	
Community of Reconciliation BuildingCF		Mervis HallMERVS	F4	Development CenterUTDC	G1
Craig HallCRAIG		UPMC MontefioreMONF	B4	VA Pittsburgh Healthcare System—	
Craig SquareCRGSO		Music BuildingMUSIC	F1	University Drive DivisionVA	B1
Crawford HallCRAWF		O'Hara Student CenterOSC	D2	VALE (map abbreviation for Parkvale Building)	
Darragh Street Apartment Complex DSAC		Old Engineering HallOEH	D2	Van de Graaff BuildingVNGRF	D2
Eberly HallEBERL		Oxford Building (3501 Forbes Avenue)OXFRD	C4	Victoria BuildingVICTO	C4
Engineering Auditorium ENGUD		Panther Hall (residence hall)PANTH	B2	Webster HallWEBSR	F1
Eureka BuildingEURKA		Park PlazaPLAZA	G1	Wesley W. Posvar HallWWPH	E4
Eye and Ear Institute EE		Parkvale BuildingVALE	D4	Western Psychiatric Institute and Clinic	
Falk Medical BuildingFALKO		PAVLN (map abbreviation for Forbes Pavilion)		(see Thomas Detre Hall)	
Falk SchoolFALKS		Pennsylvania Hall (residence hall)PAHLL	C2	William Pitt UnionWPU	E3
First Baptist ChurchBAPST	F1	The John M. and Gertrude E.		Wyndham Pittsburgh University Center WYNUC	E1
(United Campus Ministry)		Petersen Events CenterPCNTR	B2		
Fitzgerald Field House FHOUS		Petersen Sports ComplexPSCOM	A2	Parking • Library in Building	
Forbes Craig Apartments FBCRG		Pharmacy AdministrationPHRMA	C3	MP Metered Parking	
Forbes Oakland BuildingFOBLD		Pittsburgh Athletic AssociationPAA	E2	<u> </u>	
Forbes PavilionPAVLN	C4	Pittsburgh Board of EducationPBE	G2	Landicap Parking available in University parking lots.	
(Forbes Hall [residence hall]; Department of Parking,		Pittsburgh Science and Technology Academy FRICK	D3		
Transportation, and Services)		Post Office (Oakland Branch)POST	F4		
FRTOW	D4	PRES (map abbreviation for Bellefield Presbyterian Church)			



# **JOHNSTOWN CAMPUS MAP**



Athletics Fields	(see insert)
Athletic Field Building	
Biddle Hall	
(Business and Enterprise, Education, Hur	nanities,
Allied Health)	
Blackington Hall	BLACK C3
(Academic Affairs, Admissions, Advanced	and
Continuing Education, Alumni Relations, B	usiness
Office, Computer Science, Title IX/Equity a	nd Inclusion,
Finance and Administration, Financial Aid,	Human
Resources, Institutional Advancement and	
Community Relations, Marketing, Mountai	nCat
Veterans Program, MSW Program, Preside	ent,
Purchasing, Registrar, Technology Support	1)
Briar Lodge (residence hall)	BRIAR E2
Buckhorn Lodge (residence hall)	BUCKH F4
Campus Mall	C3
Campus Police	PPBLD F4

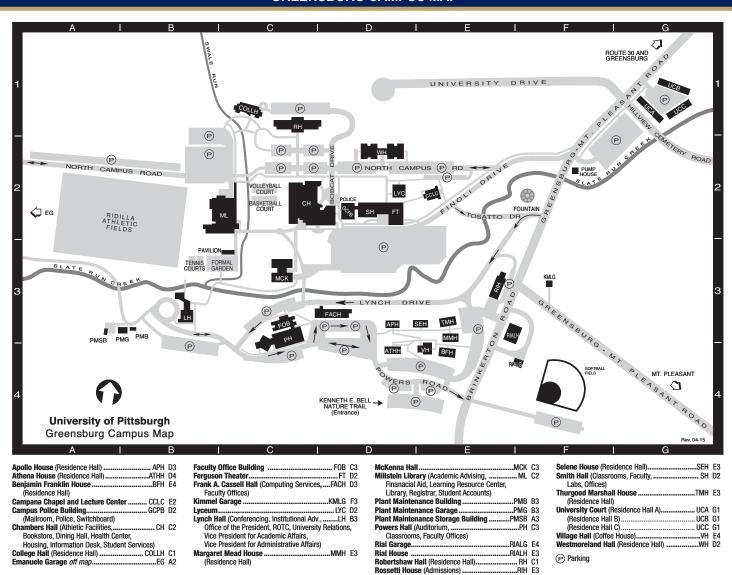
Cascade Manor (residence hall) College Park Apartments (off map)	CPA	
(located at intersection of Schoolhouse Theatre Drive)	Road and	
Engineering and Science Building	ENICCO	C1
(Engineering, Natural Sciences)	ENGOG	U I
Foxfire Lodge (residence hall)	F0X	D1
Hawthorne Lodge (residence hall)	HAWTH	D2
Heather Lodge (residence hall)	HETHR	D1
Hemlock Hall (residence hall)	HEMLK	F3
Heroes Memorial	HEROES	B3
Hickory Hall (residence hall)	HICKRY	E3
Highland Manor (residence hall)	HIGHL	E2
Krebs Hall	KREBS	B3
(Natural Sciences, Social Sciences)		
Larkspur Lodge (residence hall)	LARKS	D2
Laurel Hall (residence hall)	LAURL	E3
Living-Learning Center	LLCNT	B1
(Conference Services, residence hall)		

Log CabinLOG	G3
Maple Hall (residence hall)MAPLE	E4
John P. Murtha Center For Public Service	
and National Competitiveness MURTHA	B2
Nursing and Health Sciences BuildingNURHS	C2
Oak Hall (residence hall) OAK	D3
Owen LibraryOWEN	D2
(Academic Success Center, Faculty Resource Center,	
Library Offices, Printing Services, Information	
Technology, Technical/User Services)	
Pasquerilla Performing Arts CenterPPAC	B2
(Arts Center Office, Southern Alleghenies Museum	
Of Art, Theatre Department)	
Physical Plant BuildingPPBLD	F4
(Campus Police, Physical Plant Offices, Receiving,	
Scene Shop)	
Pole Building (Storage)POLE	G2
Sports Center (Athletics Offices)	G3

Student UnionUNION	D2
(Book Center, Career Services, Disability Services,	
Food Services, Health and Counseling Services,	
Housing and Residence Life, ID Center, International	
Services, Mail Services, Student Activities, Student	
Affairs, Student Organizations)	
Summit Manor (residence hall)SUMM	
Sunset Lodge (residence hall)SUNST	G4
Timberline Manor (residence hall)TIMBR	E2
University SquareUNIVSQ	D2
Wellness CenterWELL	G3
Whalley Memorial Chapel CHAPL	B3
(Campus Ministry)	
Wilderness Manor (residence hall) WILDN	F2
Willow Hall (residence hall)WILLO	
Woodland Manor (residence hall)W00D	
Zamias Aquatic CenterAQUA	G3
Parking (HP) Handican Parking & Handican Access	ihle

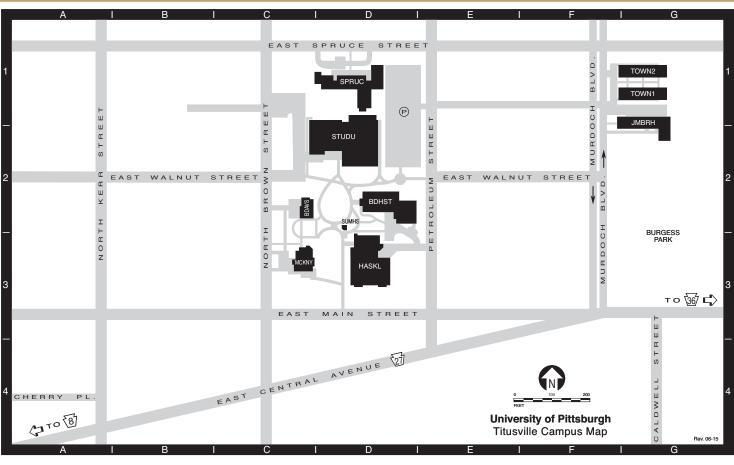


### **GREENSBURG CAMPUS MAP**





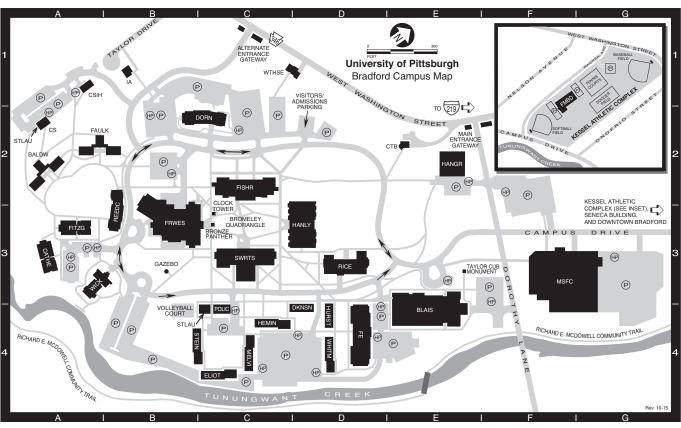
# **TITUSVILLE CAMPUS MAP**



Alumni Relations)



# **BRADFORD CAMPUS MAP**



Admissions and Financial Aid Offices	
Admissions located in Hanley Library HANLY	D3
Financial Aid located in Hangar Building . HANGR	Εź
Blaisdell Hall (Communication Arts, Fine Arts) BLAIS	Ε
Campus Police BuildingPOLIC	C4
Ceramic StudioCS	Αź
Control Tower BuildingCTB	Εź
(Human Resources, Payroll)	
Crime Scene Investigation (CSI) House CSIH	A1
Richard E. and Ruth McDowell	
Sport and Fitness Center MSFC	F3
Fisher Hall (Natural Sciences, Engineering, FISHR	C2
Computer Center, Rice Auditorium)	

Facilities Management Building (see inset) FMBD	F1
Frame-Westerberg Commons FRWES	В3
(Student Union, Book Store,	
Student Affairs, Dining Halls)	
Hangar Building (Business Affairs, HANGR	E2
Financial Aid, Registration, Student Accounts)	
Hanley Library (Library, President's Office, HANLY	D3
Institutional Advancement, Admissions,	
Communications and Marketing)	
Harriett B. Wick ChapelWICK	A3
International HouseIA	B1
Kessel Athletic Complex (see inset)	F2

Residence Halls	
Emily Dickinson HouseDKNSN	
Ernest Hemingway HouseHEMIN	(
F. Scott Fitzgerald House FITZG	A
Gertrude Stein House STEIN	E
Herman Melville House MELVI	(
Howard L. Fesenmyer House FE	[
James Baldwin HouseBALDW	A
Lester and Barbara Rice HouseRICE	[
Reed-Coit HouseREEDC	E
Sarah B. Dorn HouseDORN	(
T. S. Eliot House ELIOT	(
Walt Whitman House WHITM	[

Willa Cather House	А3
William Faulkner House FAULK	A2
Zora Neale Hurston HouseHURST	D4
Seneca Building (off map)SNECA	G3
Student Laundry BuildingSTLAU	A2, C4
Swarts Hall (Humanities,SWRTS Social Sciences, Nursing)	C3
White House (Science in Motion program) WTHSE	C1
P Parking	





# **UNIVERSITY ORGANIZATION**



#### University of Pittsburgh Membership of the Board of Trustees 2016-2017

Eva Tansky Blum, Chairperson
Patrick Gallagher, Chancellor and Chief Executive Officer, Member Ex Officio (voting)

#### **Term Trustees**

2013-2017	2014-2018	2015-2019	2016-2020
Suzanne W. Broadhurst	Mary Ellen Callahan	Robert G. Lovett	John A. Barbour
Ira J. Gumberg	James Covert	Martha Hartle Munsch	Eva Tansky Blum
Dawne S. Hickton	Terrence P. Laughlin	William E. Strickland Jr.	Edward J. Grefenstette
Thomas E. Richards	Keith E. Schaefer	Stephen R. Tritch	Patricia D. Horoho
			John H. Pelusi Jr.

#### **Special Trustees**

2013-2017	2014-2018	2015-2019	2016-2020
Douglas M. Browning	Brian Generalovich	G. Nicholas Beckwith III	David C. Chavern
Deborah J. Gillotti	Robert M. Hernandez	Emil M. Spadafore Jr. (2017)	Marlee S. Myers
Roberta A. Luxbacher	Robert P. Randall	A. David Tilstone (2017)	
Larry J. Merlo	Sam S. Zacharias		

#### Alumni Trustees

2013-2017	2014-2018	2015-2019	2016-2020
Bryant J. Salter	Jane Bilewicz Allred	Michael A. Bryson	S. Jeffrey Kondis
	F. James McCarl III		Jack D. Smith

#### **Commonwealth Trustees**

#### (G - Governor appointment; H - House appointment; S - Senate appointment)

2012-2016	2013-2017	2014-2018	2015-2019
Jay Costa Jr. (S)	Sy Holzer (G)	John A. Maher III (H)	Herbert S. Shear (H)
Bradley J. Franc (G)	William K. Lieberman (S)	John J. Verbanac (S)	Peter C. Varischetti (S)
	Thomas VanKirk (H)	Kevin Washo Jr. (G)	Jake Wheatley Jr. (D)

#### 2016-2020

Thomas O. Johnson II (H)

#### Members Ex Officio (non-voting)

Tom Wolf, Governor of the Commonwealth of Pennsylvania	Rich Fitzgerald, Allegheny County Executive
Pedro Rivera, Secretary of Education of the	William Peduto, Mayor of the City of Pittsburgh
Commonwealth of Pennsylvania	

#### **Emeritus Trustees**

J. David Barnes	D. Michael Fisher	George L. Miles Jr.	Farrell Rubenstein
Steven C. Beering	E. Jeanne Gleason	Frank E. Mosier	Richard P. Simmons
Thomas G. Bigley	J. Roger Glunt	Alfred L. Moyé	Charles M. Steiner
Frank V. Cahouet	Henry L. Hillman	Thomas H. O'Brien	John A. Swanson
John G. Conomikes	Earl F. Hord	Anthony J. F. O'Reilly	Burton M. Tansky
George A. Davidson Jr.	A. Alice Kindling	Robert A. Paul	Dick Thornburgh
Catherine D. DeAngelis	Paul E. Lego	James C. Roddey	Thomas J. Usher
Herbert P. Douglas Jr.			Edward P. Zemprelli

Source: Office of the Secretary, March 2017.



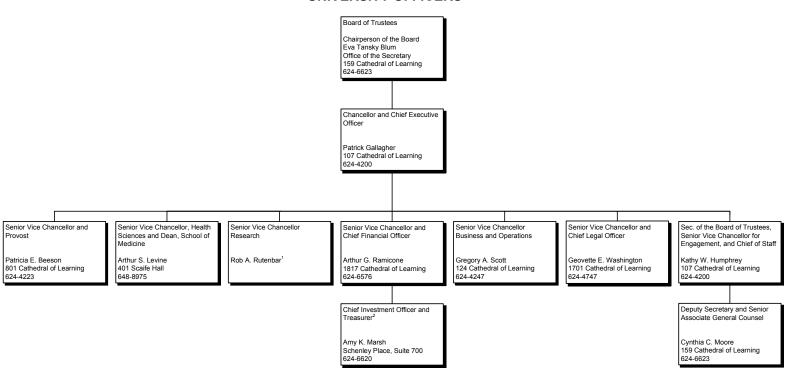
# Officers of the University of Pittsburgh 2016-2017

Eva Tansky Blum	Chairperson of the Board of Trustees
Patrick Gallagher	
Patricia E. Beeson	Senior Vice Chancellor and Provos
Arthur S. Levine	Senior Vice Chancellor for Health Sciences and Dean of the School of Medicine
Geovette E. Washington	Senior Vice Chancellor and Chief Legal Office
Arthur G. Ramicone	Senior Vice Chancellor and Chief Financial Office
Kathy W. Humphrey	Senior Vice Chancellor for Engagement, Chief of Staf and Secretary of the Board of Trustees
Gregory A. Scott	Senior Vice Chancellor for Business and Operations
Cynthia C. Moore	Deputy Secretary of the Board of Trustees
Amy K. Marsh	Chief Investment Officer and Treasure
Susan M. Gilbert	
Paul Lawrence	Assistant Treasure

Source: Office of the Secretary, March 2017.



#### **UNIVERSITY OFFICERS**



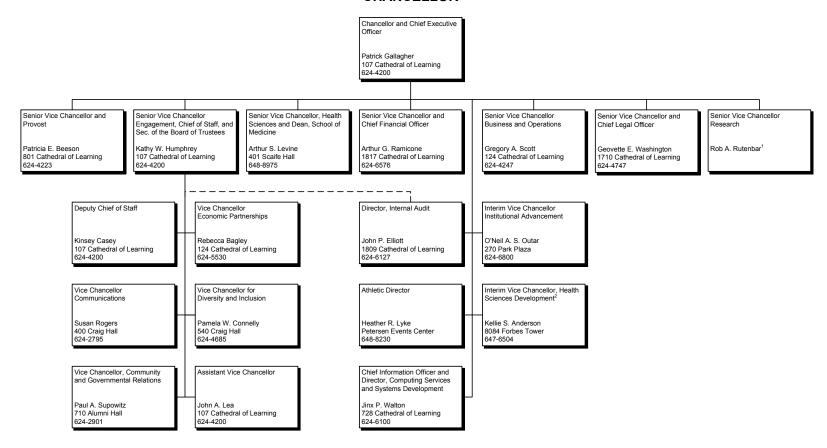


<sup>&</sup>lt;sup>1</sup>Election pending.

<sup>&</sup>lt;sup>2</sup>Individuals who also serve as University officers include: Susan M. Gilbert, Assistant Treasurer and Paul Lawrence, Assistant Treasurer.



#### **CHANCELLOR**



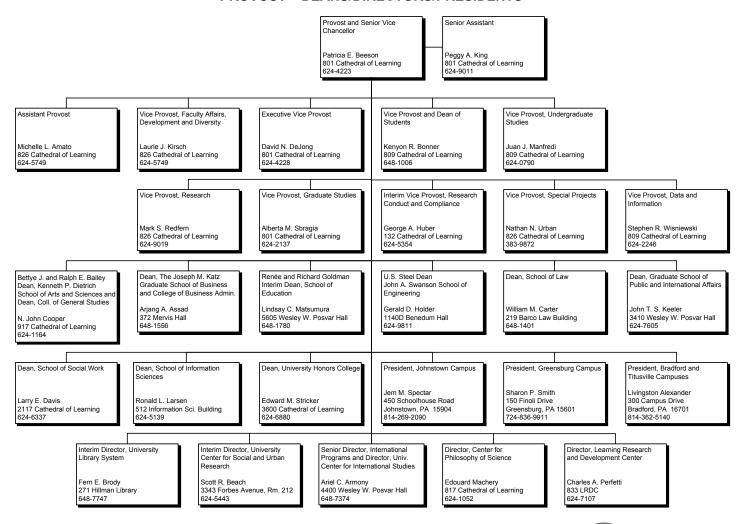


<sup>&</sup>lt;sup>1</sup>Election pending.

<sup>&</sup>lt;sup>2</sup>Also serves as Interim Chief Development Officer, UPMC.



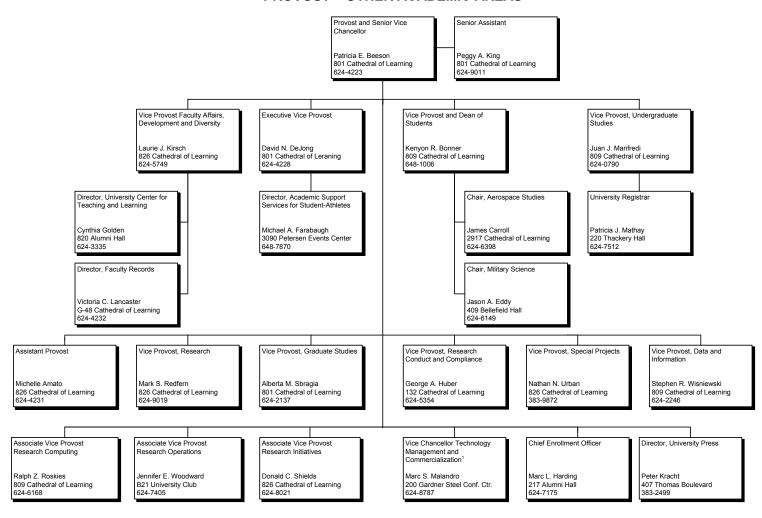
#### PROVOST - DEANS/DIRECTORS/PRESIDENTS







#### **PROVOST - OTHER ACADEMIC AREAS**



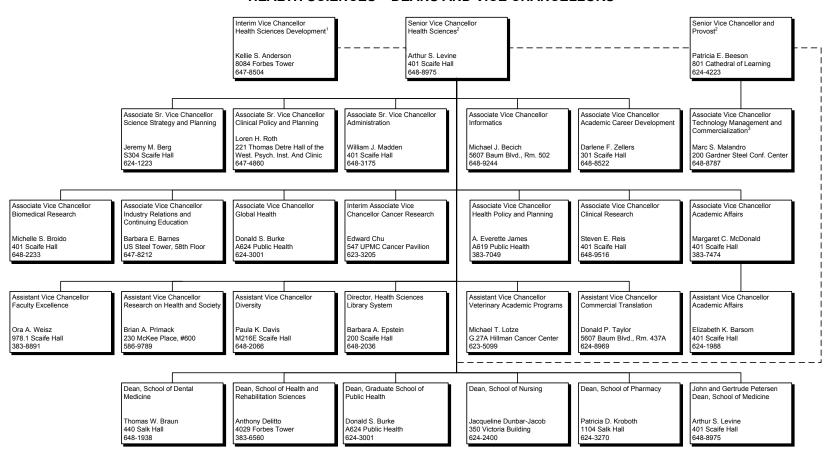
<sup>&</sup>lt;sup>1</sup>Reports to both the Senior Vice Chancellor and Provost and to the Senior Vice Chancellor for Health Sciences and Dean of the School of Medicine.

Note: All telephone numbers are in the 412 area code unless indicated otherwise.





#### **HEALTH SCIENCES - DEANS AND VICE CHANCELLORS**





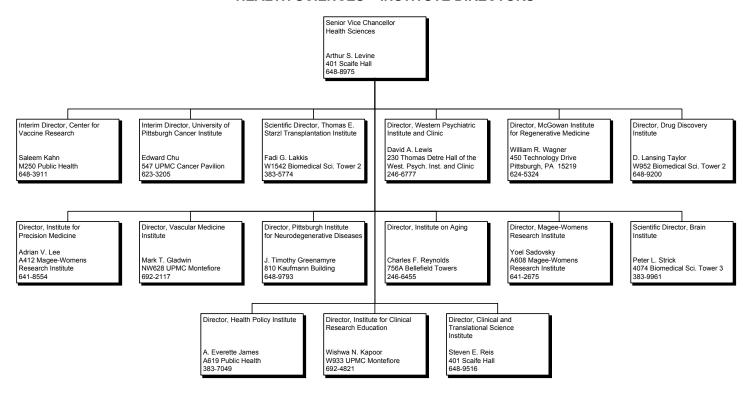
<sup>&</sup>lt;sup>1</sup> Also serves as President, MHS Foundation and as Chief Development Officer, UPMC.

<sup>&</sup>lt;sup>2</sup> Faculty appointments and academic degree programs require the Provost's approval.

<sup>&</sup>lt;sup>3</sup> Reports to both the Senior Vice Chancellor for Health Sciences and Dean of the School of Medicine and the Senior Vice Chancellor and Provost.



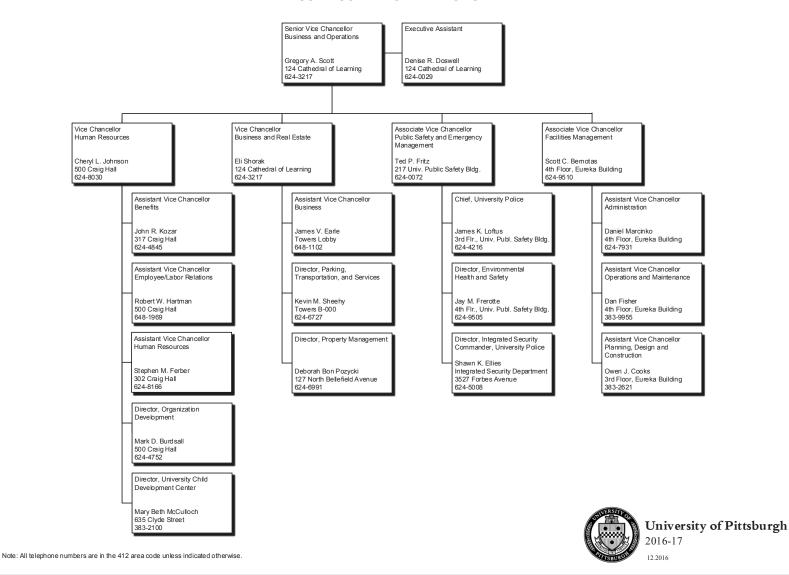
#### **HEALTH SCIENCES - INSTITUTE DIRECTORS**







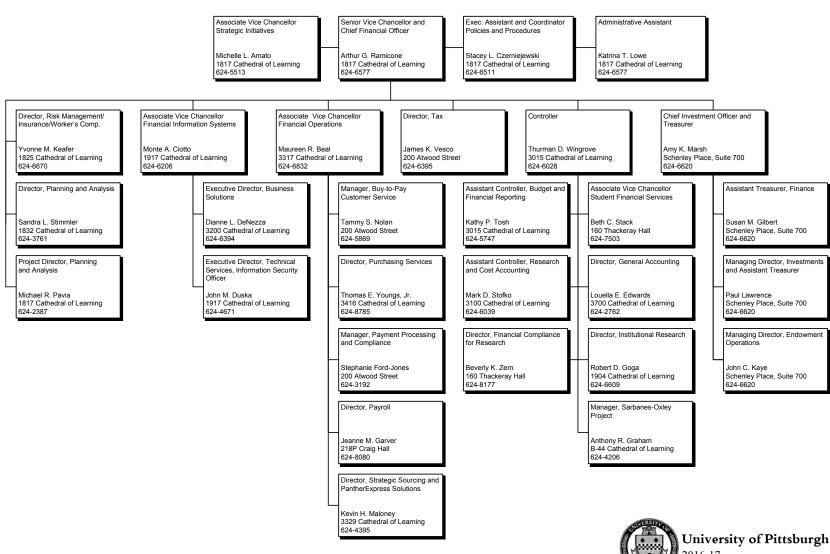
# SENIOR VICE CHANCELLOR BUSINESS AND OPERATIONS



04.2017

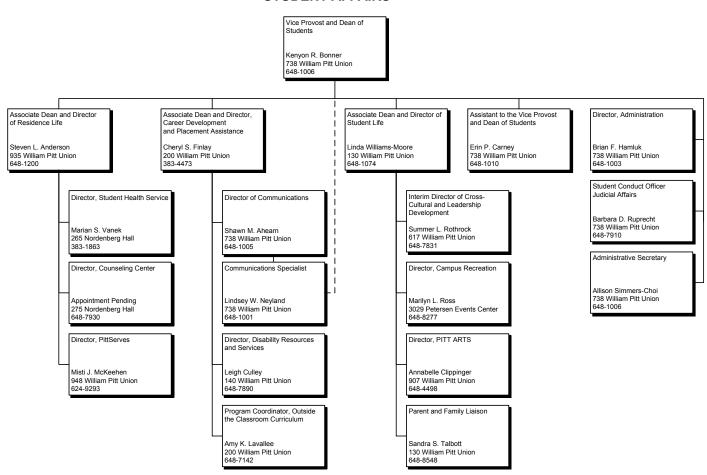


#### SENIOR VICE CHANCELLOR AND CHIEF FINANCIAL OFFICER





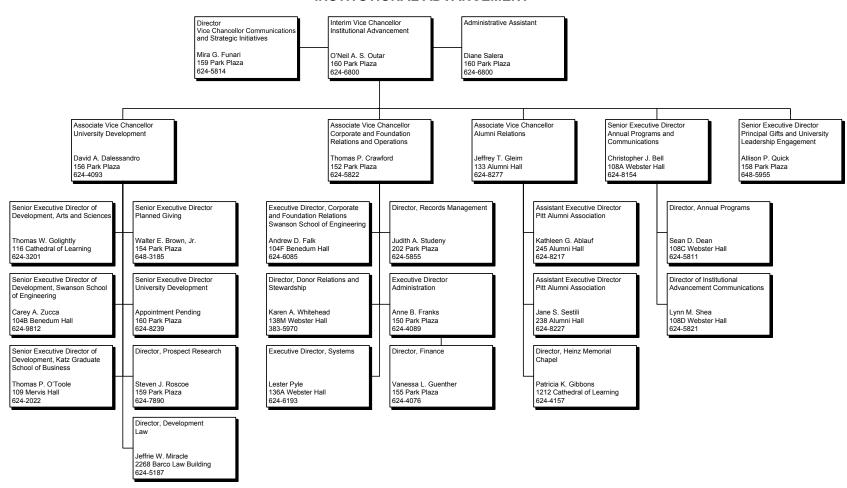
#### **STUDENT AFFAIRS**







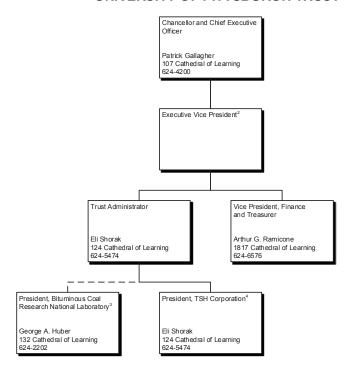
#### INSTITUTIONAL ADVANCEMENT







# UNIVERSITY OF PITTSBURGH TRUST<sup>1</sup>






<sup>&</sup>lt;sup>1</sup>Independent corporation with its own Board of Directors.

<sup>&</sup>lt;sup>2</sup>Position is vacant.

<sup>&</sup>lt;sup>3</sup>Affiliated corporation with its own Board of Directors.

<sup>&</sup>lt;sup>4</sup>Subsidiary corporation of the University of Pittsburgh Trust with its own Board of Directors. Formerly Pittsburgh Applied Research Corporation.





# STUDENT INFORMATION



# HEADCOUNT ENROLLMENT BY CAMPUS, SCHOOL, LEVEL, AND STATUS — FALL TERM 2016

		Und	ergradu	ate	G	raduate		Do Profess	octorate ional Pr		Total	- All Le	vels
		Full- Time	Part- Time	Total	Full- Time	Part- Time	Total	Full- Time	Part- Time	Total	Full- Time	Part- Time	Total
Pittsburgh	Dietrich School of Arts and Sciences	10,788	365	11,153	1,310	66	1,376				12,098	431	12,529
Campus	College of General Studies	620	391	1,011							620	391	1,011
	Katz Graduate School of Business				426	399	825				426	399	825
	School of Education	208	7	215	493	261	754	28	205	233	729	473	1,202
	Swanson School of Engineering	2,951	64	3,015	722	223	945				3,673	287	3,960
	School of Law				23	33	56	412		412	435	33	468
	Graduate School of Public and International Affairs				276	131	407				276	131	407
	School of Social Work	85	15	100	433	140	573				518	155	673
	School of Information Sciences	124	46	170	344	124	468				468	170	638
	College of Business Administration	2,050	49	2,099							2,050	49	2,099
	School of Dental Medicine	61	2	63	53	5	58	326		326	440	7	447
	School of Nursing	520	9	529	164	82	246	44	94	138	728	185	913
	School of Pharmacy	200		200	67	3	70	252		252	519	3	522
	Graduate School of Public Health				429	151	580				429	151	580
	School of Medicine				265	112	377	626	2	628	891	114	1,005
	School of Health and Rehabilitation Sciences	556	12	568	565	48	613	182	13	195	1,303	73	1,376
	University Center for Social and Urban Research				1	8	9				1	8	9
	Total	18,163	960	19,123	5,571	1,786	7,357	1,870	314	2,184	25,604	3,060	28,664
Regional	Johnstown	2,708	61	2,769							2,708	61	2,769
Campuses	Greensburg	1,438	82	1,520							1,438	82	1,520
	Titusville	273	59	332							273	59	332
	Bradford	1,349	116	1,465							1,349	116	1,465
	Total	5,768	318	6,086							5,768	318	6,086
University 7	Total	23,931	1,278	25,209	5,571	1,786	7,357	1,870	314	2,184	31,372	3,378	34,750

Note: The EdD degree program in the School of Education, which had been categorized as a Doctorate-Research/Scholarship degree, was restructured as a Doctorate-Professional Practice degree in June 2014. Beginning in Fall Term 2015, all EdD enrollments are reported here as Doctorate-Professional Practice, even as a number of continuing students are completing their studies via the Doctorate-Research/Scholarship track.



# FTE ENROLLMENT BY CAMPUS, SCHOOL, AND LEVEL — FALL TERM 2016

		Undergraduate	Graduate	Doctorate - Professional Practice	Total - All Levels
Pittsburgh	Dietrich School of Arts and Sciences	10,934.0	1,336.4		12,270.4
Campus	College of General Studies	776.4			776.4
	Katz Graduate School of Business		585.6		585.6
	School of Education	210.8	597.4	110.0	918.2
	Swanson School of Engineering	2,976.6	811.2		3,787.8
	School of Law		36.2	412.0	448.2
	Graduate School of Public and International Affairs		328.4		328.4
	School of Social Work	91.0	489.0		580.0
	School of Information Sciences	142.4	393.6		536.0
	College of Business Administration	2,069.6			2,069.6
	School of Dental Medicine	61.8	55.0	326.0	442.8
	School of Nursing	523.6	196.8	81.6	802.0
	School of Pharmacy	200.0	68.2	252.0	520.2
	Graduate School of Public Health		489.4		489.4
	School of Medicine		309.8	626.8	936.6
	School of Health and Rehabilitation Sciences	560.8	584.2	187.2	1,332.2
	University Center for Social and Urban Research		4.2		4.2
	Total	18,547.0	6,285.4	1,995.6	26,828.0
Regional	Johnstown	2,732.4			2,732.4
Campuses	Greensburg	1,470.8			1,470.8
	Titusville	296.6			296.6
	Bradford	1,395.4			1,395.4
	Total	5,895.2			5,895.2
University 7	Total	24,442.2	6,285.4	1,995.6	32,723.2

Note: The EdD degree program in the School of Education, which had been categorized as a Doctorate-Research/Scholarship degree, was restructured as a Doctorate-Professional Practice degree in June 2014. Beginning in Fall Term 2015, all EdD enrollments are reported here as Doctorate-Professional Practice, even as a number of continuing students are completing their studies via the Doctorate-Research/Scholarship track.



# HEADCOUNT ENROLLMENT BY CAMPUS, LEVEL, AND SCHOOL — FALL TERM 2012-2016

			2012	2013	2014		2016
Pittsburgh Campus	Undergraduate	Dietrich School of Arts and Sciences		10,822	10,817		11,153
		College of General Studies	1,053	1,048	1,027	1,035	1,011
		School of Education	221	221	213	208	215
		Swanson School of Engineering	2,468	2,625	2,798	2,973	3,015
		School of Social Work	94	101	99	95	100
		School of Information Sciences	157	154	150	174	170
		College of Business Administration	2,032	2,155	2,180	2,147	2,099
		School of Dental Medicine	77	67	72	70	63
		School of Nursing	627	609	593	552	529
		School of Pharmacy	220	198	178	188	200
		School of Health and Rehabilitation Sciences	559	615	630	589	568
		Total	18,429	18,615	18,757	18,908	19,123
	Graduate	Dietrich School of Arts and Sciences	1,566	1,485	1,438	1,405	1,376
		Katz Graduate School of Business	913	849	861	854	825
		School of Education	1,047	970	930	746	754
		Swanson School of Engineering	936	981	988	968	945
		School of Law	32	31	31	51	56
		Graduate School of Public and International Affairs	420	399	392	405	407
		School of Social Work	582	571	579	605	573
		School of Information Sciences	542	531	483	510	468
		School of Dental Medicine	49	53	55	56	58
		School of Nursing	345	291	264	248	246
		School of Pharmacy	67	90	79	68	70
		Graduate School of Public Health	646	619	613	600	580
		School of Medicine	412	375	369	372	377
		School of Health and Rehabilitation Sciences	637	642	637	638	613
		University Center for Social and Urban Research	14	20	20	13	9
		Total	8,208	7,907	7,739	7,539	7,357
	Doctorate -	School of Education				197	233
	Professional	School of Law	680	592	528	456	412
	Practice	School of Dental Medicine	320	325	324	327	326
		School of Nursing	130	166	189	165	138
		School of Pharmacy	213	239	267	261	252
		School of Medicine	611	621	613	606	628
		School of Health and Rehabilitation Sciences	178	184	200	190	195
		Total	2,132	2,127	2,121	2,202	2,184
	Total		28,769	28,649	28,617	28,649	28,664
Regional Campuses	Undergraduate	Johnstown	2,932	2,840	2,869	2,816	2,769
		Greensburg	1,723	1,677	1,578	1,562	1,520
		Titusville	388	367	371	346	332
		Bradford	1,518	1,481	1,499	1,453	1,465
		Total	6,561	6,365	6,317	6,177	6,086
	Total		6,561	6,365	6,317	6,177	6,086
University Total			35 330	35 014	34 934	34 826	34,750

Note: The EdD degree program in the School of Education, which had been categorized as a Doctorate-Research/Scholarship degree, was restructured as a Doctorate-Professional Practice degree in June 2014. Beginning in Fall Term 2015, all EdD enrollments are reported here as Doctorate-Professional Practice, even as a number of continuing students are completing their studies via the Doctorate-Research/Scholarship track.



#### FTE ENROLLMENT BY CAMPUS, LEVEL, AND SCHOOL — FALL TERM 2012-2016

			2012	2013	2014	2015	2016
Pittsburgh	Undergraduate	Dietrich School of Arts and Sciences	10,683.4	10,572.4	10,584.2	10,638.8	10,934.0
Campus	Ü	College of General Studies	714.0	738.4	743.8	775.2	776.4
		School of Education	209.0	210.8	201.6	202.6	210.8
		Swanson School of Engineering	2,437.4	2,596.2	2,768.6	2,940.0	2,976.6
		School of Social Work	87.4	94.4	91.8	87.8	91.0
		School of Information Sciences	136.0	133.6	129.6	145.8	142.4
		College of Business Administration	1,999.6	2,117.2	2,145.8	2,118.8	2,069.6
		School of Dental Medicine	74.6	67.0	69.6	67.6	61.8
		School of Nursing	617.4	604.2	585.8	546.6	523.6
		School of Pharmacy	220.0	198.0	178.0	188.0	200.0
		School of Health and Rehabilitation Sciences	546.4	603.6	620.4	584.2	560.8
		Total	17,725.2	17,935.8	18,119.2	18,295.4	18,547.0
	Graduate	Dietrich School of Arts and Sciences	1,501.8	1,442.4	1,396.0	1,363.6	1,336.4
		Katz Graduate School of Business	580.0	547.2	579.0	582.2	585.6
		School of Education	738.0	666.4	664.8	579.8	597.4
		Swanson School of Engineering	748.8	795.6	820.6	815.0	811.2
		School of Law	28.4	24.4	23.2	40.8	36.2
		Graduate School of Public and International Affairs	373.2	362.4	351.2	350.4	328.4
		School of Social Work	480.6	473.2	476.4	511.4	489.0
		School of Information Sciences	419.0	430.8	397.2	439.2	393.6
		School of Dental Medicine	47.8	51.2	53.8	53.0	55.0
		School of Nursing	241.2	207.0	198.6	191.0	196.8
		School of Pharmacy	64.0	86.4	76.6	66.2	68.2
		Graduate School of Public Health	526.0	500.2	508.0	501.6	489.4
		School of Medicine	340.0	310.2	297.6	304.8	309.8
		School of Health and Rehabilitation Sciences	599.8	600.6	600.4	600.8	584.2
		University Center for Social and Urban Research	6.2	8.6	8.6	5.2	4.2
		Total	6,694.8	6,506.6	6,452.0	6,405.0	6,285.4
	Doctorate -	School of Education				99.2	110.0
	Professional	School of Law	678.2	590.2	526.2	454.8	412.0
	Practice	School of Dental Medicine	320.0	325.0	324.0	327.0	326.0
		School of Nursing	68.8	107.2	126.0	106.8	81.6
		School of Pharmacy	213.0	238.4	267.0	261.0	252.0
		School of Medicine	611.0	621.0	613.0	605.4	626.8
		School of Health and Rehabilitation Sciences	173.8	176.8	189.2	183.4	187.2
		Total	2,064.8	2,058.6	2,045.4	2,037.6	1,995.6
	Total		26,484.8	26,501.0	26,616.6	26,738.0	26,828.0
Regional	Undergraduate	Johnstown	2,866.6	2,787.8	2,819.8	2,772.8	2,732.4
Campuses		Greensburg	1,652.8	1,609.2	1,517.4	1,507.4	1,470.8
		Titusville	343.0	325.0	330.2	314.8	296.6
		Bradford	1,434.0	1,409.0	1,430.6	1,381.6	1,395.4
		Total	6,296.4	6,131.0	6,098.0	5,976.6	5,895.2
	Total		6,296.4	6,131.0	6,098.0	5,976.6	5,895.2
University 7	otal		32,781.2	32,632.0	32,714.6	32,714.6	32,723.2

Note: The EdD degree program in the School of Education, which had been categorized as a Doctorate-Research/Scholarship degree, was restructured as a Doctorate-Professional Practice degree in June 2014. Beginning in Fall Term 2015, all EdD enrollments are reported here as Doctorate-Professional Practice, even as a number of continuing students are completing their studies via the Doctorate-Research/Scholarship track.



# HEADCOUNT ENROLLMENT BY CAMPUS, SCHOOL, LEVEL, AND GENDER — FALL TERM 2016

		Undergraduate		G	Graduate	<b>!</b>		octorate sional P		Total - All Levels			
		М	F	Total	M	F	Total	М	F	Total	М	F	Total
Pittsburgh	Dietrich School of Arts and Sciences	4,999	6,154	11,153	744	632	1,376				5,743	6,786	12,529
Campus	College of General Studies	443	568	1,011							443	568	1,011
	Katz Graduate School of Business				498	327	825				498	327	825
	School of Education	41	174	215	170	584	754	97	136	233	308	894	1,202
	Swanson School of Engineering	2,123	892	3,015	695	250	945				2,818	1,142	3,960
	School of Law				19	37	56	225	187	412	244	224	468
	Graduate School of Public and International Affairs				171	236	407				171	236	407
	School of Social Work	17	83	100	90	483	573				107	566	673
	School of Information Sciences	116	54	170	243	225	468				359	279	638
	College of Business Administration	1,252	847	2,099							1,252	847	2,099
	School of Dental Medicine	1	62	63	29	29	58	161	165	326	191	256	447
	School of Nursing	45	484	529	53	193	246	22	116	138	120	793	913
	School of Pharmacy	68	132	200	37	33	70	84	168	252	189	333	522
	Graduate School of Public Health				180	400	580				180	400	580
	School of Medicine				165	212	377	340	288	628	505	500	1,005
	School of Health and Rehabilitation Sciences	126	442	568	146	467	613	66	129	195	338	1,038	1,376
	University Center for Social and Urban Research				1	8	9				1	8	9
	Total	9,231	9,892	19,123	3,241	4,116	7,357	995	1,189	2,184	13,467	15,197	28,664
Regional	Johnstown	1,552	1,217	2,769							1,552	1,217	2,769
Campuses	Greensburg	735	785	1,520							735	785	1,520
	Titusville	129	203	332							129	203	332
	Bradford	675	790	1,465							675	790	1,465
	Total	3,091	2,995	6,086							3,091	2,995	6,086
University	Total	12,322	12,887	25,209	3,241	4,116	7,357	995	1,189	2,184	16,558	18,192	34,750

Note: The EdD degree program in the School of Education, which had been categorized as a Doctorate-Research/Scholarship degree, was restructured as a Doctorate-Professional Practice degree in June 2014. Beginning in Fall Term 2015, all EdD enrollments are reported here as Doctorate-Professional Practice, even as a number of continuing students are completing their studies via the Doctorate-Research/Scholarship track.



# HEADCOUNT ENROLLMENT BY LEVEL, CAMPUS, SCHOOL, AND ETHNICITY — FALL TERM 2016

			International	Black or African American	American Indian or Alaskan Native	Asian	Native Hawaiian/Other Pacific Islander	Hispanic or Latino	White	Two or More Races	Race Unknown	Total
Undergraduate		Dietrich School of Arts and Sciences	421	618	10	1,312		433	7,779	445		11,153
	Campus	College of General Studies	9	132		46		41	725	38		1,011
		School of Education	4	12		7		8	181	3		215
		Swanson School of Engineering	111	110	3	243	1	77	2,322	112	36	3,015
		School of Social Work	1	18		2		2	68	5		100
		School of Information Sciences	3	10		22		9	117	7	2	170
		College of Business Administration	143	69		138		54	1,615	56	21	2,099
		School of Dental Medicine		4		2		1	55	1		63
		School of Nursing	12	17		37		22	424	16	1	529
		School of Pharmacy	3	4	1	34		3	146	3	6	200
		School of Health and Rehabilitation Sciences	8	20		45		19	444	31	1	568
		Total	715	1,014	14	1,888	8	669	13,876	717	222	19,123
		Johnstown	56	110	5	45	3	42	2,348	65	95	2,769
	Campuses	Greensburg	14	91		69	1	90	1,154	55	46	1,520
		Titusville		67	1	7		17	223	14	3	332
		Bradford	31	182	7	31	1	78	995	32	108	1,465
		Total	101	450	13	152	5	227	4,720	166	252	6,086
	Total		816	1,464	27	2,040	13	896	18,596	883	474	25,209
Graduate	Pittsburgh	Dietrich School of Arts and Sciences	524	28		39		70	658	34	23	1,376
	Campus	Katz Graduate School of Business	290	31		35		15	424	10	20	825
		School of Education	118	29		23		37	521	12	14	754
		Swanson School of Engineering	490	26	1	38	1	23	334	16	16	945
		School of Law	20	1					11	1	23	56
		Graduate School of Public and International Affairs	108	10		6		16	117		150	407
		School of Social Work	22	65	1	8		23	423	19	12	573
		School of Information Sciences	303	4		6		7	141	3	4	468
		School of Dental Medicine	14			3			18		23	58
		School of Nursing	11	8		15		7	198	1	6	246
		School of Pharmacy	48	1		1			11		9	70
		Graduate School of Public Health	121	24		49	1	23	317	22		580
		School of Medicine	76	14		36		11	183	8	49	377
		School of Health and Rehabilitation Sciences	91	13	1	16		17	345	8	122	613
		University Center for Social and Urban Research	1		•	.0			2	ŭ	6	9
		Total	2.237	254	3	275	2	249	3.703	134	500	7,357
	Total	1500	2,237	254	3	275			3,703	134		7,357
Doctorate -		School of Education	3	37		4	_	11	168	8		233
Professional	Campus	School of Law	13	30	1	16		21	290	8		412
Practice	•	School of Dental Medicine	28	5	,	52		13	179	9		326
		School of Nursing	20	4		4		1	124	3		138
		School of Pharmacy	5	6		35		2	162	6		252
		School of Medicine	10	50		170		35	330	17		628
		School of Medicine School of Health and Rehabilitation Sciences	10	1		3		35	101	1/	88	195
		Total	60	133	1	284		83	1,354	52		2,184
	Total	i otal	60	133	1	284		83	1,354	52	217	2,184
	s and All Can		3,113	1.851	31	2.599	15	1.228	23.653	1.069	1.191	34,750

Note: The EdD degree program in the School of Education, which had been categorized as a Doctorate-Research/Scholarship degree, was restructured as a Doctorate-Professional Practice degree in June 2014. Beginning in Fall Term 2015, all EdD enrollments are reported here as Doctorate-Professional Practice, even as a number of continuing students are completing their studies via the Doctorate-Research/Scholarship track.



# HEADCOUNT ENROLLMENT BY CAMPUS, STATUS, LEVEL, AND RESIDENCY — FALL TERM 2016

		Und	lergradu	ate	(	Graduate			octorate sional Pi		Tota	l - All Le	evels
		In- State	Out-of- State	Total	In- State	Out-of- State	Total	In- State	Out-of- State	Total	In- State	Out-of- State	Total
Pittsburgh	Full-Time	12,423	5,740	18,163	1,881	3,690	5,571	996	874	1,870	15,300	10,304	25,604
Campus	Part-Time	860	100	960	1,527	259	1,786	276	38	314	2,663	397	3,060
	Total	13,283	5,840	19,123	3,408	3,949	7,357	1,272	912	2,184	17,963	10,701	28,664
Johnstown	Full-Time	2,599	109	2,708							2,599	109	2,708
Campus	Part-Time	60	1	61							60	1	61
	Total	2,659	110	2,769							2,659	110	2,769
Greensburg	Full-Time	1,362	76	1,438							1,362	76	1,438
Campus	Part-Time	81	1	82							81	1	82
	Total	1,443	77	1,520							1,443	77	1,520
Titusville	Full-Time	247	26	273							247	26	273
Campus	Part-Time	58	1	59							58	1	59
	Total	305	27	332							305	27	332
Bradford	Full-Time	1,016	333	1,349							1,016	333	1,349
Campus	Part-Time	110	6	116							110	6	116
	Total	1,126	339	1,465							1,126	339	1,465
University Total		18,816	6,393	25,209	3,408	3,949	7,357	1,272	912	2,184	23,496	11,254	34,750



# HEADCOUNT ENROLLMENT BY AGE, LEVEL, AND STATUS — PITTSBURGH CAMPUS — FALL TERM 2016

	Und	lergradu	ıate	C	Graduate			octorate sional Pr		Tota	I - All Le	vels
	Full- Time	Part- Time	Total	Full- Time	Part- Time	Total	Full- Time	Part- Time	Total	Full- Time	Part- Time	Total
<18	196	7	203							196	7	203
18 - 19	7,424	15	7,439	2		2				7,426	15	7,441
20 - 21	7,977	87	8,064	79	1	80	25		25	8,081	88	8,169
22 - 24	2,007	319	2,326	2,109	260	2,369	918	4	922	5,034	583	5,617
25 - 29	365	208	573	2,104	651	2,755	731	39	770	3,200	898	4,098
30 - 34	115	110	225	813	352	1,165	140	67	207	1,068	529	1,597
35 - 39	44	66	110	292	208	500	26	73	99	362	347	709
40 - 49	24	85	109	139	195	334	20	94	114	183	374	557
50 - 64	11	57	68	32	114	146	10	36	46	53	207	260
65+		6	6	1	4	5		1	1	1	11	12
Unknown					1	1					1	1
Total	18,163	960	19,123	5,571	1,786	7,357	1,870	314	2,184	25,604	3,060	28,664
Avg. Age	20	29	21	27	32	28	25	39	27	22	32	23

Note: The age ranges shown in this presentation are those specified by the U. S. Department of Education in the IPEDS Fall Enrollment Survey.



#### HEADCOUNT ENROLLMENT BY AGE AND STATUS — REGIONAL CAMPUSES — FALL TERM 2016

	Jo	hnstowr	n	Gı	eensbur	g	7	Γitusville		E	Bradford	
	Full- Time	Part- Time	Total									
<18	8		8	10	1	11	2		2	28	25	53
18 - 19	1,197	5	1,202	712	6	718	158	3	161	575	3	578
20 - 21	1,054	5	1,059	453	9	462	68	10	78	502	16	518
22 - 24	365	22	387	189	32	221	17	10	27	147	22	169
25 - 29	49	7	56	53	14	67	16	12	28	58	19	77
30 - 34	20	4	24	12	12	24	4	14	18	16	6	22
35 - 39	3	5	8	5	2	7	4	5	9	11	9	20
40 - 49	9	9	18	4	4	8	4	3	7	10	11	21
50 - 64	3	4	7		2	2		2	2	2	5	7
Total	2,708	61	2,769	1,438	82	1,520	273	59	332	1,349	116	1,465
Avg. Age	20	30	20	20	26	21	20	28	22	21	27	21

Note: The age ranges shown in this presentation are those specified by the U. S. Department of Education in the IPEDS Fall Enrollment Survey.



# HEADCOUNT ENROLLMENT BY PENNSYLVANIA COUNTY — FALL TERM 2016

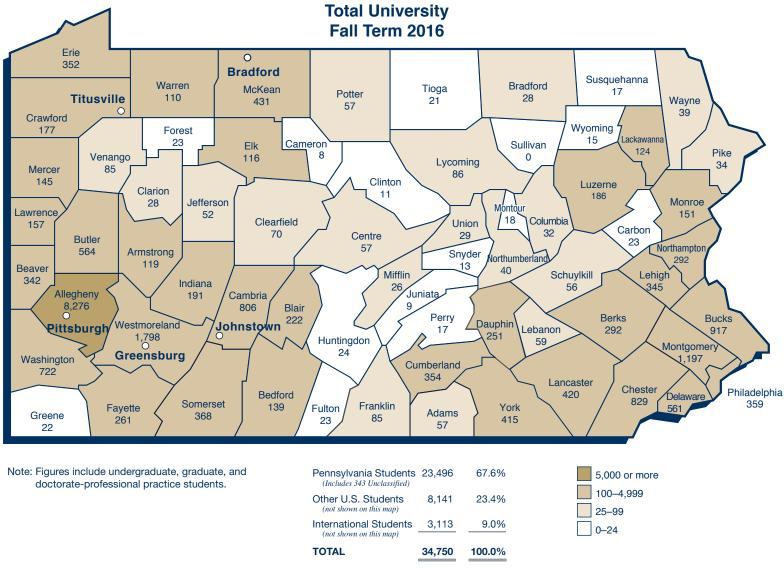
County	Pittsburgh Campus	Regional Campuses	University Total
Adams	49	8	57
Allegheny	7,257	1,019	8,276
Armstrong	63	56	119
Beaver	301	41	342
Bedford	26	113	139
Berks	260	32	292
Blair	121	101	222
Bradford	20	8	28
Bucks	869	48	917
Butler	478	86	564
Cambria	179	627	806
Cameron		8	8
Carbon	18	5	23
Centre	47	10	57
Chester	776	53	829
Clarion	18	10	28
Clearfield	35	35	70
Clinton	8	3	11
Columbia	28	4	32
Crawford	54	123	177
Cumberland	302	52	354
Dauphin	210	41	251
Delaware	503	58	561
Elk	40	76	116
Erie	272	80	352
Fayette	140	121	261
Forest	3	20	23
Franklin	63	22	85

County	Pittsburgh Campus	Regional Campuses	University Total
Fulton	7	16	23
Greene	18	4	22
Huntingdon	8	16	24
Indiana	93	98	191
Jefferson	31	21	52
Juniata	6	3	9
Lackawanna	116	8	124
Lancaster	374	46	420
Lawrence	140	17	157
Lebanon	50	9	59
Lehigh	309	36	345
Luzerne	163	23	186
Lycoming	64	22	86
McKean	52	379	431
Mercer	120	25	145
Mifflin	18	8	26
Monroe	115	36	151
Montgomery	1,126	71	1,197
Montour	18		18
Northampton	267	25	292
Northumberland	23	17	40
Perry	14	3	17
Philadelphia	232	127	359
Pike	30	4	34
Potter	9	48	57
Schuylkill	48	8	56
Snyder	12	1	13
Somerset	61	307	368

County	Pittsburgh Campus	Regional Campuses	University Total
Sullivan			
Susquehanna	16	1	17
Tioga	8	13	21
Union	20	9	29
Venango	39	46	85
Warren	29	81	110
Washington	579	143	722
Wayne	35	4	39
Westmoreland	936	862	1,798
Wyoming	11	4	15
York	315	100	415
Unknown County	311	32	343
Total PA Residents	17,963	5,533	23,496
Other U.S. Residents	7,689	452	8,141
International Students	3,012	101	3,113
·			
University Total	28,664	6,086	34,750



# **Headcount Enrollment by Pennsylvania County Total University**





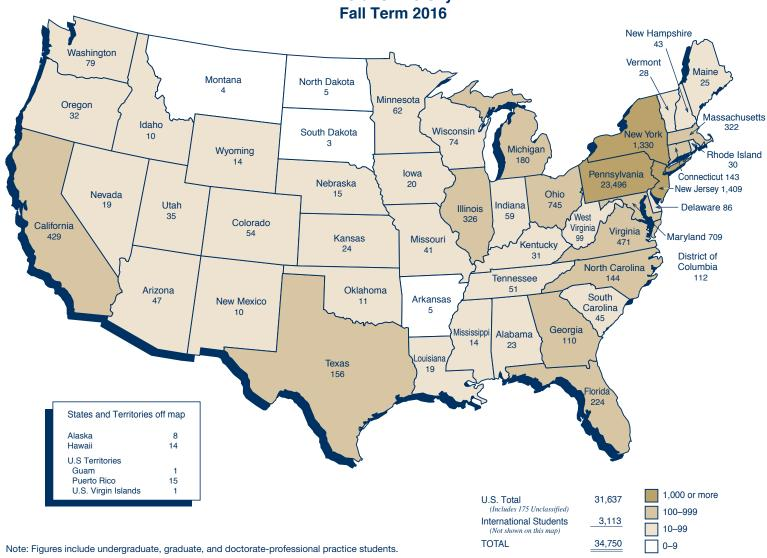
#### HEADCOUNT ENROLLMENT BY STATE OR U.S. TERRITORY — FALL TERM 2016

State	Pittsburgh Campus	Regional Campus	Total University
Alaska	6	2	8
Alabama	23		23
Arkansas	5		5
Arizona	44	3	47
California	418	11	429
Colorado	54		54
Connecticut	140	3	143
District of Columbia	79	33	112
Delaware	84	2	86
Florida	210	14	224
Georgia	106	4	110
Guam	1		1
Hawaii	14		14
Iowa	19	1	20
Idaho	9	1	10
Illinois	324	2	326
Indiana	59		59
Kansas	23	1	24
Kentucky	31		31
Louisiana	16	3	19
Massachusetts	321	1	322
Maryland	669	40	709
Maine	24	1	25
Michigan	179	1	180
Minnesota	62		62
Missouri	40	1	41
Mississippi	13	1	14
Montana	4		4
North Carolina	144		144
North Dakota	5		5

State	Pittsburgh Campus	Regional Campus	Total University
Nebraska	15		15
New Hampshire	42	1	43
New Jersey	1,363	46	1,409
New Mexico	10		10
Nevada	16	3	19
New York	1,139	191	1,330
Ohio	708	37	745
Oklahoma	11		11
Oregon	31	1	32
Pennsylvania	17,963	5,533	23,496
Puerto Rico	13	2	15
Rhode Island	28	2	30
South Carolina	42	3	45
South Dakota	3		3
Tennessee	51		51
Texas	153	3	156
U.S. Virgin Islands	1		1
Utah	34	1	35
Virginia	451	20	471
Vermont	27	1	28
Washington	76	3	79
Wisconsin	74		74
West Virginia	96	3	99
Wyoming	14		14
Unknown	165	10	175
Total U.S. Residents	25,652	5,985	31,637
International Students	3,012	101	3,113
University Total	28,664	6,086	34,750



# Headcount Enrollment by State or U.S. Territory Total University





# HEADCOUNT ENROLLMENT OF INTERNATIONAL STUDENTS BY COUNTRY OF ORIGIN — FALL TERM 2016

Country	Pittsburgh Campus	Regional Campuses	University Total
Albania	3		3
Argentina	4		4
Armenia	1		1
Australia	9	2	11
Bahamas, The	2	1	3
Bangladesh	11	1	12
Belarus	1		1
Belgium	1		1
Bolivia	2		2
Bosnia and Herze- govina	1		1
Brazil	59		59
Bulgaria	7		7
Burkina Faso	1		1
Cameroon	3		3
Canada	53	2	55
Chile	8		8
China	1,667	67	1,734
Colombia	30		30
Congo, Democratic Republic of the	2		2
Costa Rica	6		6
Croatia	1		1
Cuba	1		1
Czech Republic	11		11
Ecuador	11	2	13
Egypt	18		18
Estonia	1		1
Ethiopia	3		3

Country	Pittsburgh Campus	Regional Campuses	University Total
France	20		20
Gaza Strip	1		1
Georgia	1		1
Germany	22		22
Ghana	8		8
Greece	4		4
Guyana	1		1
Honduras	1		1
Hong Kong	9	1	10
Hungary	1		1
Iceland	1		1
India	338	2	340
Indonesia	16	1	17
Iran	54		54
Iraq	3		3
Ireland	2		2
Israel	4		4
Italy	15		15
Jamaica	4		4
Japan	28	1	29
Jordan	7		7
Kazakhstan	6		6
Kenya	3		3
Korea, Republic of	101	6	107
Kosovo	2		2
Kuwait	2		2
Latvia	1		1
Lebanon	3		3

Country	Pittsburgh Campus	Regional Campuses	University Total
Lesotho	1		1
Libya	2		2
Macau	1		1
Macedonia	1		1
Malawi	1		1
Malaysia	7	1	8
Mexico	15		15
Mongolia	1	1	2
Morocco	2		2
Myanmar	1		1
Nepal	9		9
Netherlands	1		1
New Zealand	5		5
Nicaragua	1		1
Nigeria	21	7	28
Oman	1		1
Pakistan	7		7
Palestinian Territories	1		1
Panama	1		1
Peru	12		12
Philippines	3		3
Poland	5		5
Portugal	6		6
Qatar		1	1
Romania	3		3
Russian Federation	12		12
Saudi Arabia	84	3	87
Senegal	1		1



# HEADCOUNT ENROLLMENT OF INTERNATIONAL STUDENTS BY COUNTRY OF ORIGIN — FALL TERM 2016 (continued)

Country	Pittsburgh Campus	Regional Campuses	University Total
Serbia	6		6
Singapore	5		5
Slovakia	5		5
Slovenia	1		1
South Africa	4		4
Spain	7		7
Sri Lanka	4		4
Sudan	1		1
Sweden	1		1
Switzerland	2		2

Country	Pittsburgh Campus	Regional Campuses	University Total
Syria	1		1
Taiwan	76	2	78
Thailand	16		16
Turkey	33		33
Uganda	2		2
Ukraine	6		6
United Arab Emirates	1		1
United Kingdom	19		19
Uruguay	5		5
Uzbekistan	1		1

Country	Pittsburgh Regio Country Campus Campu		University Total
Venezuela	7		7
Vietnam	23		23
Yugoslavia (former)	1		1
Zambia	1		1
Unknown	4	0	4
University Total	3,012	101	3,113

#### **TOP 10 COUNTRIES OF ORIGIN**

#### Pitt students come from 108 countries.

1	China	1,734
2	India	340
3	Korea, Republic of	107
4	Saudi Arabia	87
5	Taiwan	78
6	Brazil	59
7	Canada	55
8	Iran	54
9	Turkey	33
10	Colombia	30

Notes: Pittsburgh Campus enrollment figures include undergraduate, graduate, and doctorate-professional practice students. Regional campuses enrollment figures include, exclusively, undergraduate students.





**DEGREE AND CERTIFICATE PROGRAMS** 



school/Campus and Program	Undergraduate Certificate	Graduate Certificate	Associate	Baccalaureate	Master's	Doctorate Research/Scholarship	Doctorate Professional Practice
Dietrich School of Arts and Sciences - Humanities							
American Sign Language	CERT						
Arabic Language and Literature	CERT						
Architectural Studies	<del></del>			BA			
Bioethics					MA		
Children's Literature	CERT				1001		
Chinese				BA			
Classics				BA			
Communication: Rhetoric and Communication				BA	MA	PhD	
Composition, Literacy, and Pedagogy		ADVCTM ADVCTD		S/(	1001	1110	
Creative and Professional Writing		ABVOIM ABVOID		BA			
Cultural Studies		ADVCTM ADVCTD					
East Asian Studies					MA		
English					MA MFA	PhD	
English Literature				BA			
Film Studies		ADVCTM ADVCTD		BA	MA	PhD	
French		ADVCIM ADVCID		BA	MA	PhD	
	OFPT			DA	WA	FIID	
German Language	CERT						
German Language and Cultural Studies				BA			
German Studies, Interdiciplinary				BA			
Hispanic Language and Literature					MA	PhD	
Hispanic Linguistics					MA	PhD	
History and Philosophy of Science				BA	MA	PhD	
History of Art and Architecture				BA	MA	PhD	
Italian				BA	MA		
Japanese				BA			
Jewish Studies	CERT						
Linguistics				BA	MA	PhD	
Medieval and Renaissance Studies	CERT	ADVCT					
Music				BA	MA	PhD	
Philosophy				BA	MA	PhD	
Polish				BA			
Public and Professional Writing	CERT						
Religious Studies				BA			
Russian				BA			
Slavic Languages and Literatures					MA	PhD	
Slavic Studies				BA			
Spanish				BA			
Studio Arts				BA			
Teaching English to Speakers of Other Languages		ADVCT					
Theatre Arts				BA	MA MFA	PhD	
Dietrich School of Arts and Sciences - Natural Sciences							
Actuarial Mathematics				BS			
Applied Mathematics				BS	MA MS		
Applied Statistics					MA MS		
Astronomy				BA			



School/Campus and Program	Undergraduate Certificate	Graduate Certificate	Associate	Baccalaureate	Master's	Doctorate Research/Scholarship	Doctorate Professional Practice
Dietrich School of Arts and Sciences - Natural Sciences							
(continued)							
Bioinformatics				BS			
Biological Sciences				BS	MS	PhD	
Chemistry				BS	MS	PhD	
Computer Engineering					MS	PhD	
Computer Science				BS	MS	PhD	
Ecology and Evolution				BS			
Environmental Science				BS			
Environmental Studies				BA			
Geographic Information Systems	CERT				MS		
Geology				BS			
Geology and Environmental Science					MS	PhD	
Intelligent Systems					MS	PhD	
Life Sciences Research	CERT						
Mathematical Biology				BS			
Mathematics				BS	MA MS	PhD	
Mathematics Professional Program					MS		
Mathematics-Economics				BA BS			
Microbiology				BS			
Molecular Biology				BS			
Molecular Biophysics and Structural Biology					MS	PhD	
NanoScience and Engineering	CERT						
Neuroscience				BS	MS	PhD	
Photonics	CERT						
Physics				BS	MS	PhD	
Physics and Astronomy				BS			
Psychology				BS	MS	PhD	
Statistics				BS	MA MS	PhD	
Dietrich School of Arts and Sciences - Social Sciences							
Africana Studies				BA			
Anthropology				BA	MA	PhD	
Economics				BA BS	MA	PhD	
Economics - Statistics				BS			
History				BA	MA	PhD	
History Education					MA		
Political Science				BA BS	MA	PhD	
Sociology				BA	MA	PhD	
Urban Studies				BA			
Dietrich School of Arts and Sciences - Other							
Africana Studies - English				BA			
Business (Dual Major Program)				BA BS			
Computational Modeling and Simulation					MS	PhD	
Conceptual Foundations of Medicine	CERT						
Gender, Sexuality, and Women's Studies	CERT	ADVCTM ADVCTD		BA			
Interdisciplinary Studies				BA BS			
International and Area Studies				BPhil			
Politics - Philosophy				BA			



School/Campus and Program	Undergraduate Certificate	Graduate Certificate	Associate	Baccalaureate	Master's	Doctorate Research/Scholarship	Doctorate Professional Practice
College of General Studies							
Accounting	CERT						
Administration of Justice				BA			
Communication	CERT						
Community Health Assessment	CERT						
Corporate/Community Relations	CERT						
Dental Hygiene				BS			
Digital Media	CERT						
Engineering and Technology Management		ADVCT					
Health Services				BA			
Humanities Area				BA			
Leadership	CERT						
Legal Studies				BA			
Liberal Studies				BA			
Managing Health Services Programs and Projects	CERT						
Media and Professional Communications				BA			
National Preparedness and Homeland Security	CERT						
Natural Sciences Area				BS			
Nonprofit Management	CERT						
Public Service				BA			
Self Design				BA BS			
Social Sciences Area				BA		1	
Statistical Quality Control	CERT						
Study of Women, Gender, and Sexuality	CERT						
Writing	CERT						
Writing for the Professions	CERT						
Honors College							
Bachelor of Philosophy				BPhil			
Bacifelol of Filliosophy				DI IIII			
Katz Graduate School of Business							
Accounting	+				MS		
Business Administration (11-Month MBA Program)					MBA	PhD	
Business Administration (Tri-World MBA Program)					MBA	FIID	
Customer Insights					MS		
					MBA		
Executive MBA Program					MS		
Finance							
International Business					MIB		
Management of Information Systems					MS		
Supply Chain Management					MS		
School of Education			1				
					MA MEd	DhD	EdD
Administrative and Policy Studies		ADVOT			MA MEd	PhD	Edu
Advanced Study in Special Ed. Teacher Prep. Pre K-8		ADVCT					
Applied Behavior Analysis		ADVCT					
Applied Developmental Psychology				BS	MS	PhD	
Autism		ADVCT ADVCTG ADVCT					



School/Campus and Program	Undergraduate Certificate	Graduate Certificate	Associate	Baccalaureate	Master's	Doctorate Research/Scholarship	Doctorate Professional Practice
School of Education (continued)							
Educational Supervision		ADVCT					
Health and Physical Activity				BS	MS	PhD	EdD
Instruction and Learning					MEd MAT	PhD	EdD
Learning Sciences and Policy						PhD	EdD
Orientation and Mobility		ADVCT					
Psychology in Education					MA MS MEd	PhD	
Reading (Specialist)		ADVCT					
Teaching		ADVCT					
Urban Education	CERT						
Swanson School of Engineering							
Bioengineering				BSE	MSBENG	PhD	
Chemical Engineering				BSE	MSChE	PhD	
Civil Engineering				BSE	MSCE	PhD	
Civil Engineering and Architectural Studies	CERT						
Computational Modeling and Simulation					MS	PhD	
Computer Engineering				BSE	MSCOE	PhD	
Electric Power Engineering		ADVCT ADVCTG ADVCTP					
Electrical Engineering				BSE	MSEE	PhD	
Energy Resource Utilization	CERT						
Engineering for Humanity	CERT						
Engineering Physics				BSE			
Engineering Science				BSE			
Environmental Engineering				BSE			
Fessenden Honors Engineering	CERT			502			
Health Systems Engineering	CERT						
Healthcare Systems Engineering		ADVCTM					
Industrial Engineering				BSE	MSIE	PhD	
Interdisciplinary PhD Program				502	MOL	PhD	
International Engineering Studies	CERT					1115	
Materials Science and Engineering	OLIVI			BSE	MSMSE	PhD	
Mechanical Engineering				BSE	MSME	PhD	
Medical Product Innovation		ADVCT ADVCTG ADVCTP		DOL	WOWL	FIID	
Mining Engineering	CERT	ADVCT ADVCTG ADVCTF					
NanoScience and Engineering	CERT	ADVCI					
Nuclear Engineering	CERT	ADVCTM ADVCTD			MSNE		
Petroleum Engineering	CLIT	ADVCIM ADVCID			MSPE		
Product Realization	CERT				WOFE		
	CERT	ADVCT ADVCTG					
Safety Engineering	CERT	ADVCT ADVCTG					
Supply Chain Management Sustainability	CERT						
	1						
Sustainable Engineering	CERT						
School of Law							
Civil Litigation		ADVCT					
Disability Legal Studies		ADVCTM					
Health Care Compliance	<u> </u>	ADVCT	L				<u> </u>



School/Campus and Program	Undergraduate Certificate	Graduate Certificate	Associate	Baccalaureate	Master's	Doctorate Research/Scholarship	Doctorate Professional Practice
School of Law (continued)							
Health Law		ADVCT					
Intellectual Property and Technology Law		ADVCT					
International and Comparative Law		ADVCT			LLM		
Law					MSL	SJD	JD
Graduate School of Public and International Affairs							
Energy and Environment					MPA MID		
Governance and International Public Management					MPA MID		
Human Security					MPIA MID		
International Political Economy					MPIA		
Non-Government Organizations and Civil Society					MID		
Policy Research and Analysis					MPA		
Public and International Affairs						PhD	
Public and Nonprofit Management					MPA		
Public Policy and Management					MPPM		
Security and Intelligence Studies					MPIA		
Urban Affairs and Planning					MPA MID		
School of Social Work							
Behavioral Health Case Management	CERT						
Gerontology		ADVCT					
Integrated Health Care		ADVCTG					
Social Work				BASW	MSW	PhD	
Social Work in Labor and Industry	CERT						
School of Information Sciences							
Big Data Analytics		ADVCT ADVCTG					
Information Science		ADVCT		BS	MSIS	PhD	
Library and Information Science		ADVCT			MLIS	PhD	
Security Assured Information Systems		ADVCT ADVCTG					
Telecommunications		ADVCT			MST		
College of Business Administration							
Accounting				BSBA			
Business Analytics	CERT						
Business Information Systems				BSBA			
Finance				BSBA			
Global Management				BSBA			
Human Resources Management				BSBA			
Innovation and Entrepreneurship	CERT						
International Business	CERT						
Leadership and Ethics	CERT						
Marketing				BSBA			
Supply Chain Management	CERT			BSBA			



School/Campus and Program	Undergraduate Certificate	Graduate Certificate	Associate	Baccalaureate	Master's	Doctorate Research/Scholarship	Doctorate Professional Practice
School of Dental Medicine							
Anesthesiology		ADVCT					
Dental Hygiene	CERT		AS				
Dental Medicine							DMD
Dental Public Health		ADVCTG					
Endodontics		ADVCT			MDS		
Maxillofacial Prosthodontics		ADVCT					
Oral and Maxillofacial Pathology		ADVCTM					
Oral Biology					MS	PhD	
Orthodontics and Dentofacial Orthopedics		ADVCT			MDS		
Pediatric Dentistry		ADVCT			MDS		
Periodontics		ADVCT			MDS		
Prosthodontics		ADVCT			MDS		
School of Nursing							
Adult-Gerontology Acute Care Nurse Practitioner		ADVCTM					
Adult Nurse Practitioner		ADVCTM					
Clinical Nurse Specialist					MSN		DNP
Healthcare Administration		ADVCTM					
Healthcare Genetics		ADVCTM					
Neonatal Nurse Practitioner		ADVCTM					
Nurse Anesthesia					MSN		DNP
Nurse Midwife							DNP
Nurse Practitioner					MSN		DNP
Nurse Specialty Role					MSN		DNP
Nursing				BSN		PhD	
Nursing Case Management for Primary Care		ADVCTM					
Nursing - RN to BSN				BSN			
Nursing - RN to MSN				BSN			
Nursing - RN to DNP				BSN			
Nursing Education		ADVCTM					
Nursing Informatics		ADVCTM					
Nursing Research		ADVCT ADVCTP					
Pediatric Nurse Practitioner		ADVCTM					
Psychiatric Mental Health Nurse Practitioner		ADVCTP					
Women's Health Nurse Practitioner		ADVCTM					
School of Pharmacy							
Pharmaceutical Sciences				BSPS	MS	PhD	
Pharmacy							PharmD
Pharmacy Administration					MS		
Pharmacy Business Administration					MS		



School/Campus and Program	Undergraduate Certificate	Graduate Certificate	Associate	Baccalaureate	Master's	Doctorate Research/Scholarship	Doctorate Professional Practice
Graduate School of Public Health							
Behavioral and Community Health Sciences					MPH	PhD DRPH	
Biostatistics					MS MPH	PhD DRPH	
Community-Based Participatory Research and Practice		ADVCT					
Environmental and Occupational Health					MS MPH	PhD DRPH	
Environmental Health Risk Assessment		ADVCTM					
Epidemiology					MS MPH	PhD DRPH	
Evaluation of Pub Hlth Promotion and Health Ed Programs		ADVCTM ADVCTD					
Genetic Counseling					MS		
Global Health		ADVCT					
Health Equity		ADVCTM					
Health Policy and Management					MHA MPH	PhD	
Health Services Research and Policy					MS	PhD	
Health Systems Leadership and Management		ADVCTD					
Healthcare Systems Engineering		ADVCTM					
Human Genetics					MS	PhD	
Industrial Hygiene		ADVCTM					
Infectious Diseases and Microbiology					MS MPH	PhD DRPH	
LGBT Health and Wellness		ADVCTM					
Management Program for Health Professionals		ADVCTM					
Multidisciplinary MPH Program					MPH		
Occupational Medicine					MPH		
Public Health Genetics		ADVCTM			MPH		
Public Health Preparedness and Disaster Response		ADVCT					
School of Medicine							
Biomedical Informatics		ADVCT ADVCTM ADVCTD			MS	PhD	
Biomedical Sciences					MS		
Cell Biology and Molecular Physiology					MS	PhD	
Cellular and Molecular Pathology					MS	PhD	
Clinical and Translational Science						PhD	
Clinical Research		ADVCTM			MS		
Comparative Effectiveness Research		ADVCT					
Computational Biology						PhD	
Immunology					MS	PhD	
Integrative Systems Biology					MS	PhD	
Medical Education		ADVCTM			MS		
Medicine							MD
Molecular Biophysics and Structural Biology					MS	PhD	
Molecular Genetics and Developmental Biology					MS	PhD	
Molecular Pharmacology					MS	PhD	
Molecular Virology and Microbiology					MS	PhD	
Neurobiology					MS	PhD	



School/Campus and Program	Undergraduate Certificate	Graduate Certificate	Associate	Baccalaureate	Master's	Doctorate Research/Scholarship	Doctorate Professional Practice
School of Health and Rehabilitation Sciences							
Assistive Technology in Rehabilitation	CERT						
Athletic Training				BS			
Audiology							AuD
Clinical Rehabilitation and Mental Health Counseling					MS		
Communication Science				BA			
Communication Science and Disorders					MA MS	PhD	
Coordinated Master in Nutrition and Dietetics					MS		
Disability Studies		ADVCT					
Emergency Medicine				BS			
Emergency Medicine in Rehabilitation	CERT						
Health and Rehabilitation Sciences					MS		
Health Information Management				BS			
Nutrition and Dietetics				BS			
Occupational Therapy					MOT		CSCD. DOT
Pathokinesiology in Rehabilitation	CERT						
Physical Therapy							DPT
Physician Assistant Studies					MS		
Prosthetics and Orthotics					MS		
Psycho-Social Issues in Rehabilitation	CERT						
Rehabilitation Science				BS		PhD	
Rehabilitation Technology		ADVCTM					
Speech-Language Pathology							CSCD
University Center for International Studies							
African Studies	CERT						
Asian Studies	CERT	ADVCT					
Eastern European Studies		ADVCT					
European Union Studies	CERT	ADVCT					
Global Studies	CERT	ADVCT					
Latin American Social and Public Policy		ADVCT					
Latin American Studies	CERT	ADVCT					
Russian and East European Studies	CERT						
Russian Studies		ADVCT					
Soviet Studies		ADVCT					
Transatlantic Studies	CERT						
West European Studies	CERT	ADVCT					
University Center for Social and Urban Research							
Gerontology		ADVCT					
Library B. Const. (1974)							
Johnstown - Business and Enterprise				BS			
Accounting				BS			
Economics Finance				BS			
Information Systems				BS			
Management				BS			
Marketing				BS			



School/Campus and Program	Undergraduate Certificate	Graduate Certificate	Associate	Baccalaureate	Master's	Doctorate Research/Scholarship	Doctorate Professional Practice
Johnstown - Education							
Early Childhood Education				BS			
Early Childhood Education with Special Education				BA			
Middle Level Education				BS			
Middle Level Education with Special Education				BA			
Secondary Education				BA BS			
Johnstown - Engineering							
Chemical Engineering Technology				BSE			
Civil Engineering Technology				BSE			
Computer Engineering Technology				BSE			
Electrical Engineering Technology				BSE			
Mechanical Engineering Technology				BSE			
Johnstown - Humanities							
American Studies				BA			
Communication				BA			
English Literature				BA			
English: Writing				BA			
Humanities				BA			
Journalism				BA			
Multimedia and Digital Culture				BA			
Theatre Arts				BA			
Johnstown - Natural Sciences							
Biochemistry				BS			
Biology				BS			
Chemistry				BS			
Computer Science				BS			
Energy and Earth Resources				BS			
Healthcare				BS			
Mathematics				BS			
Natural Science				BS			
Psychology				BS			
Respiratory Care			AS				
Surgical Technology			AS				
Johnstown - Social Sciences							
Environmental Studies				BA			
Geographic Information Systems	CERT						
Geography				BA			
History				BA			
International Studies	CERT						
Justice Administration and Criminology				BA			
Political Science				BA			
Social Sciences				BA			
Sociology				BA			



School/Campus and Program	Undergraduate Certificate	Graduate Certificate	Associate	Baccalaureate	Master's	Doctorate Research/Scholarship	Doctorate Professional Practice
Johnstown - Other Programs							
Self Design				BA BS			
Greensburg - Behavioral Sciences							
American Studies				BA			
Anthropology				BA			
Criminal Justice				BA			
Gerontology	CERT						
History				BA			
Latin American Studies	CERT						
Management				BS			
Management Information Systems				BS			
Management-Accounting				BS			
Manufacturing Management	CERT						
Political Science				BA			
Public Policy				BS			
Social Sciences Area				BA			
Spanish Education				BS			
Greensburg - Humanities							
Arts Entrepreneurship	CERT						
Children's Literature	CERT						
Communication: Rhetoric and Communication				BA			
Creative and Professional Writing				BA			
Digital Studies	CERT						
English Literature				BA			
Humanities Area				BA			
Spanish				BA			
Visual and Performing Arts				BA			
Greensburg - Natural Sciences							
Applied Mathematics				BS			
Biochemistry				BS			
Biological Sciences				BS			
Chemistry				BS			
Information Technology				BS			
Nursing				BSN			
Psychology				BS			
.,				-			
Greensburg - Other Programs							
Early Childhood Education				BS			
Secondary Education				BS			
Self Design				BA BS			



School/Campus and Program	Undergraduate Certificate	Graduate Certificate	Associate	Baccalaureate	Master's	Doctorate Research/Scholarship	Doctorate Professional Practice
Titusville							
Accounting			AS				
Biological Sciences			AS				
Business			AS				
Business Information Systems			AS				
Computer Technology			AS				
Criminal Justice			AS				
History			AS				
Human Services			AA				
Liberal Arts			AA				
Natural Science			AS				
Nursing			AS				
Physical Therapist Assistant			AS				
Psychology			AS				
Bradford - Education							
Biology Education 7-12				BS			
Business, Computer and Information Technology K-12				BS			
Chemistry Education 7-12				BS			
Early Level Education (Pre K- 4)				BS			
English Education 7-12				BS			
Health and Physical Education				BS			
Mathematics Education 7-12				BS			
Social Studies Education 7-12				BS			
Bradford - Humanities							
Broadcast Communications				BA			
Communications				BA			
English				BA			
Interdisciplinary Arts				BA			
Liberal Studies			AA				
Public Relations				BA			
Writing				BA			
· · · · · · · · · · · · · · · · · · ·				5,1			
Bradford - Natural Sciences							
Applied Mathematics				BS			
Biology				BS			
Chemistry				BS			
Computer Information Systems and Technology				BA BS			
Environmental Studies				BA			
Information Systems			AS				
Petroleum Technology			AS				
Physical Sciences			,	BS			
Psychology			İ	BS			



School/Campus and Program	Undergraduate Certificate	Graduate Certificate	Associate	Baccalaureate	Master's	Doctorate Research/Scholarship	Doctorate Professional Practice
Bradford - Social Sciences							
Accounting				BS			
American Studies				BA			
Business Management				BS			
Criminal Justice				BA			
Economics				BA			
Entrepreneurship				BS			
History - Political Science				BA			
Hospitality Management				BS			
Human Relations				BA			
International Affairs				BA			
Social Sciences				BA			
Sociology				BA			
Bradford - Other Programs							
Athletic Training				BS			
Energy Science and Technology				BS			
Engineering Science			AS				
Exercise Science				BS			
General Studies				BA			
Nursing			AS	BSN			
Radiological Science				BS			
Sport and Recreation Management				BS			

Notes: In this table, the schools are listed in the same order as is used in presenting student enrollment information in the Student Information section of the Fact Book.

The degree and certificate programs listed are those which are currently offered.

Application to certain programs and the conferring of specific, non-terminal degrees in these programs are contingent upon departmental guidelines.

CERT and ADVCT denote the undergraduate-level and graduate-level certificates, respectively. ADVCTG, ADVCTD, and ADVCTP denote the graduate-level, masters-level, doctoral-level and post-professional certicates, respectively.

The Bachelor of Philosophy degree (BPhil) is offered through the Honors College and is available in all baccalaureate programs. As such, it is enumerated only once in this table. The one exception is the Dietrich School of Arts and Sciences degree program, International and Area Studies, in which the sole baccalaureate awarded is the BPhil.

Offered in addition to those programs listed here are the combined major and numerous dual, joint, and cooperative degree programs.



# NUMBER OF DEGREE PROGRAMS OFFERED BY DEGREE CATEGORY AND DEGREE TYPE, PITTSBURGH CAMPUS, REGIONAL CAMPUSES, AND UNIVERSITY TOTAL — FALL TERM 2016

Certificates		
Undergraduate Certificate		
Graduate Certificate		
Certificates Total		
Ortification Fotal		
Degree Programs		
Associate Degree Programs		
Associate of Science	AS	
Associate Degree Programs Total		
Baccalaureate Degree Programs		
Bachelor of Arts	BA	
Bachelor of Arts in Social Work	BASW	
Bachelor of Philosophy	BPhil	
Bachelor of Science	BS	
Bachelor of Science in Business Administration	BSBA	
Bachelor of Science in Engineering	BSE	
Bachelor of Science in Nursing	BSN	
Bachelor of Science in Pharmaceutical Sciences	BSPS	
Baccalaureate Degree Programs Total		
Master's Degree Programs		
Master of Arts	MA	
Master of Arts in Teaching	MAT	
Master of Business Administration	MBA	
Master of Dental Science	MDS	
Master of Education	MEd	
Master of Fine Arts	MFA	
Master of Health Administration	MHA	
Master of International Business	MIB	
Master of International Development	MID	
Master of Laws	LLM	
Master of Library and Information Science	MLIS	
Master of Occupational Therapy	MOT	
Master of Public Administration	MPA	
Master of Public Health	MPH	
Master of Public and International Affairs	MPIA	
Master of Public Policy and Management	MPPM	
Master of Science	MS	
Master of Science in Bioengineering	MSBENG	
Master of Science in Chemical Engineering	MSChE	
Master of Science in Civil Engineering	MSCE	
Master of Science in Computer Engineering	MSCOE	
Master of Science in Electrical Engineering	MSEE	
Master of Science in Industrial Engineering	MSIE	
Master of Science in Information Science	MSIS	
Master of Science in Materials Science and Engineering	MSMSE	
Master of Science in Mechanical Engineering	MSME	
Master of Science in Nuclear Engineering	MSNE	
ŭ ŭ	MSN	
Master of Science in Nursing	IVIOIN	



# NUMBER OF DEGREE PROGRAMS OFFERED BY DEGREE CATEGORY AND DEGREE TYPE, PITTSBURGH CAMPUS, REGIONAL CAMPUSES, AND UNIVERSITY TOTAL — FALL TERM 2016 (continued)

PITTSBURGH CAMPUS (continued)		
Master's Degree Programs (continued)		
Master of Science in Telecommunications	MST	1
Master of Social Work	MSW	1
Master of Studies in Law	MSL	1
Master's Degree Programs Total		145
Doctorate - Research/Scholarship Degree Programs		
Doctor of Jurisprudence	SJD	1
Doctor of Philosophy	PhD	77
Doctor of Public Health	DrPH	5
Doctorate - Research/Scholarship Degree Programs Total		83
Double - Durface level Durable - Danier - Durable		
Doctorate - Professional Practice Degree Programs		
Doctor of Audiology	AuD	1
Doctor of Clinical Science	CSCD	2
Doctor of Dental Medicine	DMD	1
Doctor of Education	EdD	4
Doctor of Medicine	MD	1
Doctor of Nursing Practice	DNP	5
Doctor of Pharmacy	PharmD	1
Doctor of Occupational Therapy	DOT	1
Doctor of Physical Therapy	DPT	1
Juris Doctor	JD	1
Doctorate - Professional Practice Degree Programs Total		18
Pittsburgh Campus Degree Programs Total		357
PITTSBURGH CAMPUS TOTALS		
Pittsburgh Campus Certificates Total		160
Pittsburgh Campus Degree Programs Total		357
Pittsburgh Campus Certificates and Degree Programs Total		517
REGIONAL CAMPUSES		
IOHNSTOWN CAMPUS		
Certificates		
Undergraduate Certificate		2
Certificates Total		2
Dograo Programa		
Degree Programs Associate Degree Programs		
Associate of Science	AS	2
Associate Degree Programs Total		2
Account Degree Fregrams Total		



# NUMBER OF DEGREE PROGRAMS OFFERED BY DEGREE CATEGORY AND DEGREE TYPE, PITTSBURGH CAMPUS, REGIONAL CAMPUSES, AND UNIVERSITY TOTAL — FALL TERM 2016 (continued)

JOHNSTOWN CAMPUS (continued)		
Baccalaureate Degree Programs		
Bachelor of Arts	BA	20
Bachelor of Science	BS	18
Bachelor of Science in Engineering	BSE	5
Baccalaureate Degree Programs Total		43
Johnstown Campus Degree Programs Total		45
JOHNSTOWN CAMPUS TOTALS		
Johnstown Campus Certificates Total		2
Johnstown Campus Degree Programs Total		45
		47
Johnstown Campus Certificates and Degree Programs Total		41
GREENSBURG CAMPUS		
Certificates		
Undergraduate Certificate		6
Certificates Total		6
Degree Programs		
Baccalaureate Degree Programs		
Bachelor of Arts	BA	13
Bachelor of Science	BS	14
Bachelor of Science in Nursing	BSN	1
Baccalaureate Degree Programs Total		28
Greensburg Campus Degree Programs Total		28
GREENSBURG CAMPUS TOTALS		
Greensburg Campus Certificates Total		6
Greensburg Campus Degree Programs Total		28
Greensburg Campus Certificates and Degree Programs Total	ıl	34
TITUSVILLE CAMPUS		
Degree Programs		
Associate Degree Program		
Associate of Arts	AA	2
Associate of Science	AS	11
Associate Degree Program Total		13
Titusville Campus Degree Programs Total		13
TITUSVILLE CAMPUS TOTALS		
Titusville Campus Degree Programs Total		13



# NUMBER OF DEGREE PROGRAMS OFFERED BY DEGREE CATEGORY AND DEGREE TYPE, PITTSBURGH CAMPUS, REGIONAL CAMPUSES, AND UNIVERSITY TOTAL — FALL TERM 2016 (continued)

BRADFORD CAMPUS		
Degree Programs		
Associate Degree Programs		
Associate of Arts	AA	1
Associate of Science	AS	4
Associate Degree Programs Total		5
Baccalaureate Degree Programs		
Bachelor of Arts	BA	17
Bachelor of Science	BS	23
Bachelor of Science in Nursing	BSN	1
Baccalaureate Degree Programs Total		41
Bradford Campus Degree Programs Total		46
BRADFORD CAMPUS TOTALS		
Bradford Campus Degree Programs Total		46
REGIONAL CAMPUSES TOTALS		
Regional Campuses Certificates Total		8
Regional Campuses Degree Programs Total		132
Regional Campuses Certificates And Degree Programs To	otal	140
UNIVERSITY TOTALS		
University Certificates Total		168
University Degree Programs Total		489
University Certificates And Degree Programs Total		657

Notes: Degree programs enumerated here are those that are currently offered, that is, those to which students can be admitted.

Application to certain programs and the subsequent conferring of specific, non-terminal degrees in these programs are contingent upon departmental guidelines.

The Bachelor of Philosophy degree (BPhil) is offered through the Honors College and is available in all baccalaureate programs. As such, it is enumerated only once in this table. The one exception is the Dietrich School of Arts and Sciences degree program, International and Area Studies, in which the sole baccalaureate awarded is the BPhil.

Offered in addition to those programs enumerated here are the combined major and numerous dual, joint and cooperative degree programs.



# NUMBER OF CERTIFICATE AND DEGREE PROGRAMS OFFERED BY CERTIFICATE/DEGREE CATEGORY AND SCHOOL, PITTSBURGH CAMPUS, REGIONAL CAMPUSES AND UNIVERSITY TOTAL — FALL TERM 2016

	Cer	tificate		Degree						
				_			Docto	orate		Certificate
	Under-		Certificate				Research/	Professional	Degree	and Degree
	graduate	Graduate	Total	Associate	Baccalaureate	Master's	Scholarship	Practice	Total	Total
SCHOOL										
Pittsburgh Campus										
Dietrich School of Arts and Sciences	13	10	23	0	64	45	31	0	140	163
College of General Studies	13	1	14	0	12	0	0	0	12	26
Honors College	0	0	0	0	1	0	0	0	1	1
Katz Graduate School of Business	0	0	0	0	0	9	1	0	10	10
School of Education	1	9	10	0	2	9	6	4	21	31
Swanson School of Engineering	13	12	25	0	11	11	10	0	32	57
School of Law	0	6	6	0	0	2	1	1	4	10
Graduate School of Public and International Affairs	s 0	0	0	0	0	14	1	0	15	15
School of Social Work	2	2	4	0	1	1	1	0	3	7
School of Information Sciences	0	7	7	0	1	3	2	0	6	13
College of Business Administration	5	0	5	0	7	0	0	0	7	12
School of Dental Medicine	1	9	10	1	0	6	1	1	9	19
School of Nursing	0	13	13	0	4	4	1	5	14	27
School of Pharmacy	0	0	0	0	1	3	1	1	6	6
Graduate School of Public Health	0	13	13	0	0	17	13	0	30	43
School of Medicine	0	6	6	0	0	13	12	1	26	32
School of Health and Rehabilitation Sciences	4	2	6	0	6	8	2	5	21	27
University Center for International Studies	8	9	17	0	0	0	0	0	0	17
University Center for Social and Urban Research	0	1	1	0	0	0	0	0	0	1
Pittsburgh Campus Total	60	100	160	1	110	145	83	18	357	517
Regional Campuses										
Johnstown	2	0	2	2	43	0	0	0	45	47
Greensburg	6	0	6	0	28	0	0	0	28	34
Titusville	0	0	0	13	0	0	0	0	13	13
Bradford	0	0	0	5	41	0	0	0	46	46
Regional Campuses Total	8	0	8	20	112	0	0	0	132	140
UNIVERSITY TOTAL	68	100	168	21	222	145	83	18	489	657

Notes: Degree programs enumerated here are those that are currently offered, that is, those to which students can be admitted.

Application to certain programs and the subsequent conferring of specific, non-terminal degrees in these programs are contingent upon departmental guidelines.

The Bachelor of Philosophy degree (BPhil) is offered through the Honors College and is available in all baccalaureate programs. As such, it is enumerated only once in this table. The one exception is the Dietrich School of Arts and Sciences degree program, International and Area Studies, in which the sole baccalaureate awarded is the BPhil.

Offered in addition to those programs enumerated here are the combined major and numerous dual, joint and cooperative degree programs.



#### DEGREES AND CERTIFICATES AWARDED BY CAMPUS AND CERTIFICATE/DEGREE CATEGORY — FISCAL YEAR 2012 TO 2016

			2012	2013	2014	2015	2016
Pittsburgh Campus	Certificate	Undergraduate Certificate	961	988	999	944	960
0 1		Graduate Certificate	447	424	366	324	348
		Total	1,408	1,412	1,365	1,268	1,308
	Degree	Baccalaureate	4,294	4,345	4,346	4,521	4,453
	_	Master's	2,399	2,315	2,367	2,295	2,309
		Doctorate - Research/Scholarship	408	435	496	438	461
		Doctorate - Professional Practice	636	651	639	652	626
		Total	7,737	7,746	7,848	7,906	7,849
	Total		9,145	9,158	9,213	9,174	9,157
Johnstown Campus	Certificate	Undergraduate Certificate	2	6	13	10	9
		Total	2	6	13	10	9
	Degree	Associate	15	13	16	23	27
		Baccalaureate	506	438	522	462	470
		Total	521	451	538	485	497
	Total		523	457	551	495	506
Greensburg Campus	Certificate	Undergraduate Certificate	5	3	6	1	6
		Total	5	3	6	1	6
	Degree	Baccalaureate	287	261	319	270	256
		Total	287	261	319	270	256
	Total		292	264	325	271	262
Titusville Campus	Degree	Associate	70	46	57	56	61
		Total	70	46	57	56	61
	Total		70	46	57	56	61
Bradford Campus	Degree	Associate	45	40	49	41	39
		Baccalaureate	289	295	238	247	241
		Total	334	335	287	288	280
	Total		334	335	287	288	280
University Total			10,364	10,260	10,433	10,284	10,266



# DEGREES AND CERTIFICATES AWARDED BY CERTIFICATE/DEGREE CATEGORY AND CAMPUS — FISCAL YEAR 2012 TO 2016

		2012	2013	2014	2015	2016
Undergraduate Certificate	Pittsburgh Campus	961	988	999	944	960
	Johnstown Campus	2	6	13	10	9
	Greensburg Campus	5	3	6	1	6
	Total	968	997	1,018	955	975
Associate	Johnstown Campus	15	13	16	23	27
	Titusville Campus	70	46	57	56	61
	Bradford Campus	45	40	49	41	39
	Total	130	99	122	120	127
Baccalaureate	Pittsburgh Campus	4,294	4,345	4,346	4,521	4,453
	Johnstown Campus	506	438	522	462	470
	Greensburg Campus	287	261	319	270	256
	Bradford Campus	289	295	238	247	241
	Total	5,376	5,339	5,425	5,500	5,420
Graduate Certificate	Pittsburgh Campus	447	424	366	324	348
	Total	447	424	366	324	348
Master's	Pittsburgh Campus	2,399	2,315	2,367	2,295	2,309
	Total	2,399	2,315	2,367	2,295	2,309
Doctorate - Research/Scholarship	Pittsburgh Campus	408	435	496	438	461
	Total	408	435	496	438	461
Doctorate - Professional Practice	Pittsburgh Campus	636	651	639	652	626
	Total	636	651	639	652	626
Unversity Total		10,364	10,260	10,433	10,284	10,266



#### DEGREES AND CERTIFICATES AWARDED BY CERTIFICATE/DEGREE CATEGORY AND SCHOOL/CAMPUS — FISCAL YEAR 2012 TO 2016

		2012	2013	2014	2015	2016
Undergraduate Certificate	Dietrich School of Arts and Sciences	377	411	418	426	410
	College of General Studies	114	130	132	151	179
	Swanson School of Engineering	86	82	83	45	42
	School of Social Work			5	3	1
	College of Business Administration	72	60	54	56	67
	School of Dental Medicine	26	35	18	40	23
	School of Health and Rehabilitation Sciences	49	53	63	50	39
	University Center for Social and Urban Research	6	6	11	8	7
	University Center for International Studies	231	211	215	165	192
	Johnstown	2	6	13	10	9
	Greensburg	5	3	6	1	6
	Total	968	997	1,018	955	975
Associate	Johnstown	15	13	16	23	27
	Titusville	70	46	57	56	61
	Bradford	45	40	49	41	39
	Total	130	99	122	120	127
Baccalaureate	Dietrich School of Arts and Sciences	2,296	2,235	2,148	2,184	2,033
	College of General Studies	275	260	256	278	291
	School of Education	102	87	105	101	97
	Swanson School of Engineering	465	472	537	555	590
	School of Social Work	41	36	43	50	37
	School of Information Sciences	66	69	72	65	78
	College of Business Administration	543	594	605	650	700
	School of Nursing	203	240	220	258	249
	School of Pharmacy	92	103	89	81	82
	School of Health and Rehabilitation Sciences	211	249	271	299	296
	Johnstown	506	438	522	462	470
	Greensburg	287	261	319	270	256
	Bradford	289	295	238	247	241
	Total	5,376	5,339	5,425	5,500	5,420
Graduate Certificate	Dietrich School of Arts and Sciences	29	31	35	32	23
	School of Education	203	121	78	68	85
	Swanson School of Engineering	26	19	21	21	39
	School of Law	45	67	45	36	21
	School of Social Work	15	16	9	15	22
	School of Information Sciences	11	9	1	1	1
	School of Dental Medicine	14	16	15	16	14
	School of Nursing	2	1	2	2	4
	Graduate School of Public Health	29	44	48	28	45
	School of Medicine	23	34	30	31	16
	School of Health and Rehabilitation Sciences	5	10	13	16	19



# DEGREES AND CERTIFICATES AWARDED BY CERTIFICATE/DEGREE CATEGORY AND SCHOOL/CAMPUS — FISCAL YEAR 2012 TO 2016 (continued)

		2012	2013	2014	2015	2016
Graduate Certificate	University Center for International Studies	45	56	69	58	59
	Total	447	424	366	324	348
Master's	Dietrich School of Arts and Sciences	168	150	172	174	144
	Katz Graduate School of Business	363	384	379	377	381
	School of Education	401	361	287	326	271
	Swanson School of Engineering	189	176	241	270	244
	School of Law	26	20	20	15	29
	Graduate School of Public and International Affairs	190	166	193	143	176
	School of Social Work	256	204	246	215	252
	School of Information Sciences	283	255	257	228	236
	School of Dental Medicine	6	3	2	8	3
	School of Nursing	103	111	89	73	61
	School of Pharmacy	7	3	12	19	14
	Graduate School of Public Health	151	175	151	170	196
	School of Medicine	33	44	35	33	33
	School of Health and Rehabilitation Sciences	223	263	283	244	269
	Total	2,399	2,315	2,367	2,295	2,309
Doctorate - Research/Scholarship	Dietrich School of Arts and Sciences	185	172	193	171	189
	Katz Graduate School of Business	11	7	7	10	5
	School of Education	34	54	59	43	42
	Swanson School of Engineering	50	58	69	68	78
	School of Law	2		1	1	
	Graduate School of Public and International Affairs	6	11	5	5	4
	School of Social Work	2	4	5	2	(
	School of Information Sciences	13	5	16	15	15
	School of Dental Medicine				1	
	School of Nursing	4	7	5	5	11
	School of Pharmacy	5	2	5	12	(
	Graduate School of Public Health	34	46	49	59	37
	School of Medicine	46	50	63	36	50
	School of Health and Rehabilitation Sciences	16	19	19	10	18
	Total	408	435	496	438	461
Doctorate - Professional Practice	School of Law	222	241	220	196	176
	School of Dental Medicine	77	78	80	82	87
	School of Nursing	8	20	24	34	47
	School of Pharmacy	109	106	104	108	110
	School of Medicine	155	144	150	150	138
	School of Health and Rehabilitation Sciences	65	62	61	82	68
	Total	636	651	639	652	626
Unversity Total		10,364	10,260	10,433	10,284	10,266



#### DEGREES AND CERTIFICATES AWARDED BY SCHOOL/CAMPUS AND CERTIFICATE/DEGREE CATEGORY — FISCAL YEAR 2012 TO 2016

		2012	2012	2014	2015	2016
		2012	2013	2014	2015	2016
Dietrich School of Arts and Sciences	Undergraduate Certificate	377	411	418	426	410
	Baccalaureate	2,296	2,235	2,148	2,184	2,033
	Graduate Certificate	29	31	35	32	23
	Master's	168	150	172	174	144
	Doctorate - Research/Scholarship	185	172	193	171	189
	Total	3,055	2,999	2,966	2,987	2,799
College of General Studies	Undergraduate Certificate	114	130	132	151	179
	Baccalaureate	275	260	256	278	291
	Total	389	390	388	429	470
Katz Graduate School of Business	Master's	363	384	379	377	381
	Doctorate - Research/Scholarship	11	7	7	10	5
	Total	374	391	386	387	386
School of Education	Baccalaureate	102	87	105	101	97
	Graduate Certificate	203	121	78	68	85
	Master's	401	361	287	326	271
	Doctorate - Research/Scholarship	34	54	59	43	42
	Total	740	623	529	538	495
Swanson School of Engineering	Undergraduate Certificate	86	82	83	45	42
	Baccalaureate	465	472	537	555	590
	Graduate Certificate	26	19	21	21	39
	Master's	189	176	241	270	244
	Doctorate - Research/Scholarship	50	58	69	68	78
	Total	816	807	951	959	993
School of Law	Graduate Certificate	45	67	45	36	21
	Master's	26	20	20	15	29
	Doctorate - Research/Scholarship	2		1	1	
	Doctorate - Professional Practice	222	241	220	196	176
	Total	295	328	286	248	226
Graduate School of Public and International Affairs	Master's	190	166	193	143	176
	Doctorate - Research/Scholarship	6	11	5	5	4
	Total	196	177	198	148	180
School of Social Work	Undergraduate Certificate			5	3	1
	Baccalaureate	41	36	43	50	37
	Graduate Certificate	15	16	9	15	22
	Master's	256	204	246	215	252
	Doctorate - Research/Scholarship	2	4	5	2	6
	Total	314	260	308	285	318



# DEGREES AND CERTIFICATES AWARDED BY SCHOOL/CAMPUS AND CERTIFICATE/DEGREE CATEGORY — FISCAL YEAR 2012 TO 2016 (continued)


		2012	2013	2014	2015	2016
School of Information Sciences	Baccalaureate	66	69	72	65	78
	Graduate Certificate	11	9	1	1	1
	Master's	283	255	257	228	236
	Doctorate - Research/Scholarship	13	5	16	15	15
	Total	373	338	346	309	330
College of Business Administration	Undergraduate Certificate	72	60	54	56	67
	Baccalaureate	543	594	605	650	700
	Total	615	654	659	706	767
School of Dental Medicine	Undergraduate Certificate	26	35	18	40	23
	Graduate Certificate	14	16	15	16	14
	Master's	6	3	2	8	3
	Doctorate - Research/Scholarship				1	
	Doctorate - Professional Practice	77	78	80	82	87
	Total	123	132	115	147	127
School of Nursing	Baccalaureate	203	240	220	258	249
•	Graduate Certificate	2	1	2	2	4
	Master's	103	111	89	73	61
	Doctorate - Research/Scholarship	4	7	5	5	11
	Doctorate - Professional Practice	8	20	24	34	47
	Total	320	379	340	372	372
School of Pharmacy	Baccalaureate	92	103	89	81	82
·	Master's	7	3	12	19	14
	Doctorate - Research/Scholarship	5	2	5	12	6
	Doctorate - Professional Practice	109	106	104	108	110
	Total	213	214	210	220	212
Graduate School of Public Health	Graduate Certificate	29	44	48	28	45
	Master's	151	175	151	170	196
	Doctorate - Research/Scholarship	34	46	49	59	37
	Total	214	265	248	257	278
School of Medicine	Graduate Certificate	23	34	30	31	16
	Master's	33	44	35	33	33
	Doctorate - Research/Scholarship	46	50	63	36	50
	Doctorate - Professional Practice	155	144	150	150	138
	Total	257	272	278	250	237
School of Health and Rehabilitation Sciences	Undergraduate Certificate	49	53	63	50	39
	Baccalaureate	211	249	271	299	296
	Graduate Certificate	5	10	13	16	19



## DEGREES AND CERTIFICATES AWARDED BY SCHOOL/CAMPUS AND CERTIFICATE/DEGREE CATEGORY — FISCAL YEAR 2012 TO 2016 (continued)

		2012	2013	2014	2015	2016
School of Health and Rehabilitation Sciences	Master's	223	263	283	244	269
	Doctorate - Research/Scholarship	16	19	19	10	18
	Doctorate - Professional Practice	65	62	61	82	68
	Total	569	656	710	701	709
University Center for Social and Urban Research	Undergraduate Certificate	6	6	11	8	7
	Total	6	6	11	8	7
University Center for International Studies	Undergraduate Certificate	231	211	215	165	192
	Graduate Certificate	45	56	69	58	59
	Total	276	267	284	223	251
Johnstown	Undergraduate Certificate	2	6	13	10	9
	Associate	15	13	16	23	27
	Baccalaureate	506	438	522	462	470
	Total	523	457	551	495	506
Greensburg	Undergraduate Certificate	5	3	6	1	6
	Baccalaureate	287	261	319	270	256
	Total	292	264	325	271	262
Titusville	Associate	70	46	57	56	61
	Total	70	46	57	56	61
Bradford	Associate	45	40	49	41	39
	Baccalaureate	289	295	238	247	241
	Total	334	335	287	288	280
Unversity Total		10,364	10,260	10,433	10,284	10,266





# **FACULTY AND STAFF INFORMATION**



### FULL-TIME AND PART-TIME EMPLOYEES BY SCHOOL AND EMPLOYEE TYPE — FALL TERM 2016

		ı	aculty		Research Postdoct				Staff		All I	Employee	s
		Full- Time	Part- Time	Total	Full- Time	Part- Time	Total	Full- Time	Part- Time	Total	Full- Time	Part- Time	Total
Pittsburgh	Dietrich School of Arts and Sciences	801	391	1,192	103	4	107	355	20	375	1,259	415	1,674
Campus	College of General Studies		1	1				18	1	19	18	2	20
	Honors College	1		1				14		14	15		15
	Katz Graduate School of Business <sup>1</sup>	87	37	124	1		1	96	5	101	184	42	226
	School of Education <sup>2</sup>	126	4	130	7	2	9	105	13	118	238	19	257
	Swanson School of Engineering	174	10	184	57	3	60	113	5	118	344	18	362
	School of Law	48	9	57				37	5	42	85	14	99
	Graduate School of Public and International Affairs	31	6	37	1		1	23	2	25	55	8	63
	School of Social Work	34	43	77				114	6	120	148	49	197
	School of Information Sciences	32	17	49				22	1	23	54	18	72
	School of Dental Medicine	88	106	194	3		3	184	7	191	275	113	388
	School of Nursing	88	6	94	2		2	68	12	80	158	18	176
	School of Pharmacy	77	21	98	13		13	60	4	64	150	25	175
	Graduate School of Public Health	151	8	159	17		17	309	24	333	477	32	509
	School of Medicine	2,228	90	2,318	533	10	543	1,550	102	1,652	4,311	202	4,513
	School of Health and Rehabilitation Sciences	120	11	131	3		3	66	6	72	189	17	206
	Other Areas <sup>3</sup>	121	10	131	32	5	37	3,379	103	3,482	3,532	118	3,650
	Total	4,207	770	4,977	772	24	796	6,513	316	6,829	11,492	1,110	12,602
Regional	Johnstown	143	11	154				177	7	184	320	18	338
Campuses	Greensburg	76	12	88				98	4	102	174	16	190
	Titusville	24	21	45				38		38	62	21	83
	Bradford	72	21	93				128	8	136	200	29	229
	Total	315	65	380				441	19	460	756	84	840
University T	otal	4,522	835	5,357	772	24	796	6,954	335	7,289	12,248	1,194	13,442

<sup>&</sup>lt;sup>1</sup>Includes the College of Business Administration.

Notes: Figures include regular full-time and regular part-time employees. Not included are individuals employed on a temporary full-time or temporary part-time basis.

<sup>&</sup>lt;sup>2</sup>Figures do not include employees in the responsibility center entitled Education - University Service Programs.

<sup>&</sup>lt;sup>3</sup>Other Areas include the following responsibility centers: Office of the Chancellor, Office of the Secretary of the Board of Trustees, Research Conduct and Compliance, Student Affairs, Office of the Provost and Senior Vice Chancellor, Senior Vice Chancellor for Health Sciences, University Center for International Studies, General Counsel, Pittsburgh Cancer Institute, Office of the Vice Chancellor for Institutional Advancement, Education-University Service Programs, University Library System, Computing Services and Systems Development, Facilities Management, Learning Research and Development Center, Athletics, University Center for Social and Urban Research, School of Medicine Division Administration, Executive Vice Chancellor, Office of the Chief Financial Officer, Office of the Associate Vice Chancellor for Human Resources, and Business Operations.



### FULL-TIME EMPLOYEES BY ETHNICITY AND GENDER — FALL TERM 2016

		Black or	Am. Indian		Native Hawaiian/					
Pittsburgh Campus		African	or Alaskan		Other Pacific	Hispanic or		Two or More	Race	
		American	Native	Asian	Islander	Latino	White	Races	Unknown	Total
Faculty	Male	57	1	514	3	79	1,798	5	20	2,477
	Female	61	1	294	2	64	1,287	2	19	1,730
	Total	118	2	808	5	143	3,085	7	39	4,207
Research Associates	Male	4	2	261	1	15	150		9	442
and Postdoctoral	Female	5	1	146	1	16	151	2	8	330
Associates	Total	9	3	407	2	31	301	2	17	772
Staff	Male	284		110	4	40	2,052	23	70	2,583
	Female	337	6	227	1	55	3,189	39	76	3,930
	Total	621	6	337	5	95	5,241	62	146	6,513
Total Employees	Male	345	3	885	8	134	4,000	28	99	5,502
	Female	403	8	667	4	135	4,627	43	103	5,990
	Total	748	11	1,552	12	269	8,627	71	202	11,492
Johnstown Campus										
Faculty	Male	1		9		3	66		1	80
	Female	1		6			52		4	63
	Total	2		15		3	118		5	143
Research Associates										
and Postdoctoral	Female									
Associates	Total									
Staff	Male	4		1			76		3	84
	Female	1					89	1	2	93
	Total	5		1			165	1	5	177
Total Employees	Male	5		10		3	142		4	164
	Female	2		6			141	1	6	156
	Total	7		16		3	283	1	10	320
Greensburg Campus Faculty	Male	2				1	30			33
i acuity	Female	1		3		3	36			43
	Total	3		3		4	66			76
Research Associates		3		3		4	00			76
and Postdoctoral	Female									
Associates	Total									
Staff	Male	2					34			27
Sidii	Female	3		1			59			37 61
	Total			1			93			98
Total Employees	Male	5		1		1	93 64			70
Total Employees										
	Female	2 7		4		3	95			104 174
	Total	1		4		4	159			1/4



## FULL-TIME EMPLOYEES BY ETHNICITY AND GENDER — FALL TERM 2016 (continued)

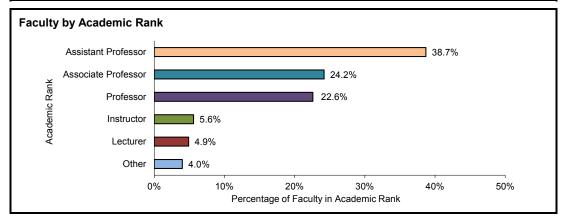
Titusville Campus		Black or African American	Am. Indian or Alaskan Native	Asian	Native Hawaiian/ Other Pacific Islander	Hispanic or Latino	White	Two or More Races	Race Unknown	Total
Faculty	Male			2			7			9
	Female						15			15
	Total			2			22			24
Research Associates										
and Postdoctoral	Female									
Associates	Total									
Staff	Male						16			16
	Female						22			22
	Total						38			38
Total Employees	Male			2			23			25
	Female						37			37
	Total			2			60			62
Bradford Campus										
Faculty	Male	4		7			33		1	45
	Female					1	26			27
	Total	4		7		1	59		1	72
Research Associates	Male									
and Postdoctoral	Female									
Associates	Total									
Staff	Male	2					50	1		53
	Female	1				1	73			75
	Total	3				1	123	1		128
Total Employees	Male	6		7			83	1	1	98
	Female	1				2	99			102
	Total	7		7		2	182	1	1	200
Total University										
Faculty	Male	64	1	532	3	83	1,934	5	22	2,644
	Female	63	1	303	2	68	1,416	2	23	1,878
	Total	127	2	835	5	151	3,350	7	45	4,522
Research Associates		4	2	261	1	15	150		9	442
and Postdoctoral	Female	5	1	146	1	16	151	2	8	330
Associates	Total	9	3	407	2	31	301	2	17	772
Staff	Male	293		111	4	40	2,228	24	73	2,773
<del>= 1=11</del>	Female	340	6	228	1	56	3,432	40	78	4,181
	Total	633	6	339	5	96	5,660	64	151	6,954
Total Employees	Male	361	3	904	8	138	4,312	29	104	5,859
	Female	408	8	677	4	140	4,999	44	109	6,389
	Total	769	11	1,581	12	278	9,311	73	213	12,248
	. • . • .	, 30	* 1	1,001	12	2.0	0,011	. 0	210	12,210

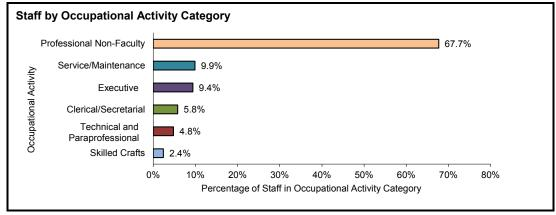
In April 2017, the ethnicity data for staff that are shown in this table were revised from what was initially-released.



## SELECTED CHARACTERISTICS OF FULL-TIME EMPLOYEES — TOTAL UNIVERSITY — FALL TERM 2016

Number of Full-Time Employees by Employee Type						
Faculty	4,522	36.9%				
Research/Post Doctoral Associates	772	6.3%				
Staff	6,954	56.8%				
Total	12,248	100.0%				





Notes: The charts shown on this page provide faculty and staff details, ranks and occupational activity categories, respectively. Figures include regular full-time employees. Individuals employed on a temporary basis are not included.



### FULL-TIME FACULTY BY SCHOOL AND ACADEMIC RANK — FALL TERM 2016

		Professor	Associate Professor	Assistant Professor	Instructor	Lecturer	Other	Total
Pittsburgh	Dietrich School of Arts and Sciences	203	153	188	48	206	3	801
Campus	Honors College					1		1
	Katz Graduate School of Business 1	32	25	30				87
	School of Education <sup>2</sup>	14	31	38	1		42	126
	Swanson School of Engineering	53	51	62		5	3	174
	School of Law	28	5	8	2		5	48
	Graduate School of Public and International Affairs	10	8	11		2		31
	School of Social Work	4	12	16		2		34
	School of Information Sciences	11	12	6		3		32
	School of Dental Medicine	12	22	46	8			88
	School of Nursing	19	16	53				88
	School of Pharmacy	18	21	35	1		2	77
	Graduate School of Public Health	38	47	65	1			151
	School of Medicine	527	555	1,018	97		31	2,228
	School of Health and Rehabilitation Sciences	17	25	57	21			120
	Other Areas <sup>3</sup>	7	2	4	12		96	121
	Total	993	985	1,637	191	219	182	4,207
Regional	Johnstown	13	50	53	26	1		143
Campuses	Greensburg	5	29	24	18			76
	Titusville	1	4	12	7			24
	Bradford	10	28	24	9	1		72
	Total	29	111	113	60	2		315
University 7	<sup>-</sup> otal	1,022	1,096	1,750	251	221	182	4,522

<sup>&</sup>lt;sup>1</sup>Includes the College of Business Administration.

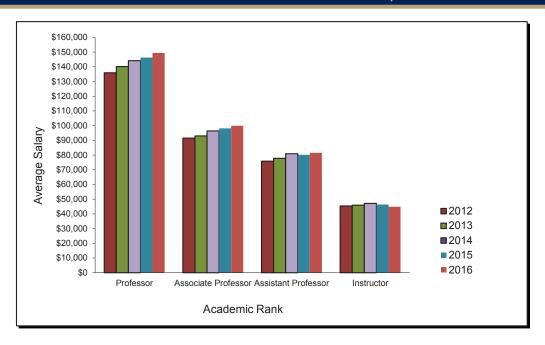
Note: Academic Rank of Other includes faculty with a primary job classification that does not correspond to a particular academic rank, such as Librarian or Teacher.

<sup>&</sup>lt;sup>2</sup>Figures do not include faculty in the responsibility center entitled Education-University Service Programs.

<sup>&</sup>lt;sup>3</sup>Includes the following responsibility centers: Office of the Chancellor, Office of the Provost and Senior Vice Chancellor, Senior Vice Chancellor for Health Sciences, University Center for International Studies, Education-University Service Programs, University Library System, University Center for Social and Urban Research, and School of Medicine Division Administration.



## AVERAGE SALARY OF FULL-TIME INSTRUCTIONAL FACULTY BY ACADEMIC RANK, PITTSBURGH CAMPUS — FALL TERM 2012-2016



Fall Term	Professor	Associate Professor	Assistant Professor	Instructor
2012	\$135,920	\$91,511	\$75,815	\$45,380
2013	140,175	93,002	77,780	45,939
2014	144,189	96,431	80,915	47,149
2015	146,278	98,195	80,157	46,341
2016	149,444	99,920	81,505	44,878

Note: The University of Pittsburgh annually reports specifically-defined faculty salaries data to the American Association of University Professors (AAUP) via their *Annual Faculty Compensation Survey*. To be included in this survey, the AAUP takes into account each individual faculty member's instructional effort. Instructional effort, prior to the 2015-16 survey, was narrowly defined in that the faculty member's effort needed to be 50% or more instructional. Beginning with the 2015-16 survey, the criteria has broadened, so as to include a faculty member with any level of instructional effort.



## FULL-TIME FACULTY BY SCHOOL AND HIGHEST EARNED DEGREE — FALL TERM 2016

#### Doctoral

Pittshurah	Dietrich School of Arts and Sciences	Bachelor's	Master's	PhD/ScD/ EdD 677	DMD/DDS	MD 2	JD 2	DO	DVM	Other Professional Doctorate	<b>Total</b> 801
Campus	Honors College	3	114	1		2	2			1	1
	Katz Graduate School of Business		10	76			1				87
	School of Education	2	40	83			1				126
	Swanson School of Engineering	1	4	167		2	·				174
	School of Law	•	4	1		_	43				48
	Graduate School of Public and International Affairs		1	29			1				31
	School of Social Work		9	24						1	34
	School of Information Sciences		5	27							32
	School of Dental Medicine	3	4	23	52	5				1	88
	School of Nursing	2	6	73			1			6	88
	School of Pharmacy	1	3	40		2				31	77
	Graduate School of Public Health	1	3	128		16	3				151
	School of Medicine	4	7	708	1	1,471		27	4	6	2,228
	School of Health and Rehabilitation Sciences	3	29	80			1			7	120
	Other Areas	3	92	16		1			9		121
	Total	25	331	2,153	53	1,499	53	27	13	53	4,207
Regional	Johnstown	3	40	100							143
Campuses	Greensburg	3	18	53						2	76
	Titusville	1	11	12							24
	Bradford	2	21	49							72
	Total	9	90	214						2	315
University	Total	34	421	2,367	53	1,499	53	27	13	55	4,522

Note: In some disciplines, the master's degree is considered to be the terminal degree.

<sup>&</sup>lt;sup>1</sup>Includes the College of Business Administration.

<sup>&</sup>lt;sup>2</sup>Figures do not include faculty in the responsibility center entitled Education-University Service Programs.

<sup>&</sup>lt;sup>3</sup>Includes the following responsibility centers: Office of the Chancellor, Office of the Provost and Senior Vice Chancellor, Senior Vice Chancellor for Health Sciences, University Center for International Studies, Education-University Service Programs, University Library System, University Center for Social and Urban Research, and School of Medicine Division Administration.



### FULL-TIME FACULTY BY SCHOOL AND TENURE STATUS — FALL TERM 2016

		Tenu	ıred	Tenure	Stream	Non-Tenu Non-Tenu		Tot	al
		Total	% of Total	Total	% of Total	Total	% of Total	Total	% of Total
Pittsburgh	Dietrich School of Arts and Sciences	344	42.9%	141	17.6%	316	39.5%	801	100.0%
Campus	Honors College					1	100.0%	1	100.0%
	Katz Graduate School of Business <sup>1</sup>	44	50.6%	12	13.8%	31	35.6%	87	100.0%
	School of Education <sup>2</sup>	34	27.0%	16	12.7%	76	60.3%	126	100.0%
	Swanson School of Engineering	91	52.3%	34	19.5%	49	28.2%	174	100.0%
	School of Law	22	45.8%	3	6.3%	23	47.9%	48	100.0%
	Graduate School of Public and International Affairs	16	51.6%	7	22.6%	8	25.8%	31	100.0%
	School of Social Work	15	44.1%	5	14.7%	14	41.2%	34	100.0%
	School of Information Sciences	19	59.4%	3	9.4%	10	31.3%	32	100.0%
	School of Dental Medicine	11	12.5%	4	4.5%	73	83.0%	88	100.0%
	School of Nursing	22	25.0%	21	23.9%	45	51.1%	88	100.0%
	School of Pharmacy	19	24.7%	6	7.8%	52	67.5%	77	100.0%
	Graduate School of Public Health	50	33.1%	19	12.6%	82	54.3%	151	100.0%
	School of Medicine	432	19.4%	165	7.4%	1,631	73.2%	2,228	100.0%
	School of Health and Rehabilitation Sciences	21	17.5%	9	7.5%	90	75.0%	120	100.0%
	Other Areas <sup>3</sup>	5	4.1%			116	95.9%	121	100.0%
	Total	1,145	27.2%	445	10.6%	2,617	62.2%	4,207	100.0%
Regional	Johnstown	60	42.0%	26	18.2%	57	39.9%	143	100.0%
Campuses	Greensburg	31	40.8%	8	10.5%	37	48.7%	76	100.0%
•	Titusville	5	20.8%			19	79.2%	24	100.0%
	Bradford	34	47.2%	11	15.3%	27	37.5%	72	100.0%
	Total	130	41.3%	45	14.3%	140	44.4%	315	100.0%
University 7	otal	1,275	28.2%	490	10.8%	2,757	61.0%	4,522	100.0%

Note: Due to rounding, percentages shown may not add to 100%.

<sup>&</sup>lt;sup>1</sup>Includes the College of Business Administration.

<sup>&</sup>lt;sup>2</sup>Figures do not include faculty in the responsibility center entitled Education-University Service Programs.

<sup>&</sup>lt;sup>3</sup>Includes the following responsibility centers: Office of the Chancellor, Office of the Provost and Senior Vice Chancellor, Senior Vice Chancellor for Health Sciences, University Center for International Studies, Education-University Service Programs, University Library System, University Center for Social and Urban Research, and School of Medicine Division Administration.



## RESEARCH ASSOCIATES, POSTDOCTORAL ASSOCIATES, AND POSTDOCTORAL SCHOLARS— FALL TERM 2016

	Researd Full-	ch Associ	ates	Postdoct	oral Asso Part-	ciates	Postdoc Full-	toral Scho	olars	Full-	Total Part-	
	Time	Time	Total	Time	Time	Total	Time	Time	Total	Time	Time	Total
Dietrich School of Arts and Sciences	10	3	13	93	1	94	5		5	108	4	112
Katz Graduate School of Business				1		1				1		1
School of Education	3	2	5	4		4				7	2	9
Swanson School of Engineering	5	3	8	52		52		1	1	57	4	61
Graduate School of Public and International Affairs				1		1				1		1
School of Dental Medicine	1		1	2		2				3		3
School of Nursing	1		1	1		1	3		3	5		5
School of Pharmacy	2		2	11		11	2		2	15		15
Graduate School of Public Health				17		17	6		6	23		23
School of Medicine	225	7	232	308	3	311	148		148	681	10	691
School of Health and Rehabilitation Sciences				3		3				3		3
Office of the Provost				2		2				2		2
University Center for International Studies	2		2	2		2	1		1	5		5
Learning Research and Development Center	17	5	22	4		4				21	5	26
University Center for Social and Urban Research	2		2							2		2
School of Medicine - Division Administration				1		1				1		1
Student Affairs				2		2				2		2
University Total	268	20	288	504	4	508	165	1	166	937	25	962

Note: Research Associates and Postdoctoral Associates are University of Pittsburgh employees, while individuals classified as Postdoctoral Scholars, even as they are similarly invollved in postdoctoral activities, are not.





# FINANCIAL INFORMATION



## CONSOLIDATED STATEMENTS OF ACTIVITIES — FISCAL YEAR 2015 TO 2017

ODED ATING DEVENUES	2015 Actual	2016 Actual	2017 Budget
OPERATING REVENUES  Tuition and Fees	\$751,766	\$764,499	¢707 117
Tuition Discounts	(171,133)	(176,412)	\$787,117 (182,743)
Net Tuition and Fees	580,633		604,374
	,	588,087	,
Commonwealth Appropriation	147,392	154,335	158,899
Commonwealth Construction Grants	37,513	21,289	18,051
Grants and Contracts	713,892	726,531	724,846
Contributions for Operations	45,057	54,011	51,782
Investment Income - Operating Investments	5,401	6,080	5,961
Endowment Distributions for Operations	101,886	118,245	126,017
Sales and Services, Rental Revenue, and Other	429,141	438,211	417,186
TOTAL OPERATING REVENUES	\$2,060,915	\$2,106,789	\$2,107,116
OPERATING EXPENSES See inset box below for these figures expressed as functional expens	:es		
Salaries and Wages	\$883,682	\$906,494	\$922,510
Fringe Benefits	268,999	273,652	281,982
Total Compensation	1,152,681	1,180,146	1,204,492
Supplies	107,841	108,607	110,200
Business and Professional	336,643	354,292	356,239
Utilities	48,974	46,658	48,966
Maintenance and Facilities	46,410	48,678	48,717
Depreciation Depreciation	168,539	175,135	185,344
Interest	43,124	42,212	40,227
Other	56,493	46,665	58,071
TOTAL OPERATING EXPENSES	\$1,960,705	\$2,002,393	\$2,052,256
TOTAL OF ENATING EAF ENGLS	<del>\$1,900,703</del>	<del>Ψ2,002,093</del>	Ψ2,032,230
CHANGE IN NET ASSETS FROM OPERATING ACTIVITIES	\$100,210	\$104,396	\$54,860
OTHER ACTIVITIES <sup>1</sup>			
Investment Gains (Losses), net of Endowment			
Distributions for Operations	(75,156)	(208,241)	n/a
Contributions for Endowment	33,902	22,123	n/a
Change in Fair Value of Interest Rate Swaps	(7,315)	(34,522)	n/a
Nonperiodic Changes in Benefit Plans	(24,540)	(96,523)	n/a
TOTAL OTHER ACTIVITIES	(\$73,109)	(\$317,163)	n/a
CHANGE IN NET ASSETS	\$27,101	(\$212,767)	\$54,860
NET ASSETS, BEGINNING OF YEAR	\$4,373,339	\$4,400,440	\$4,187,673
NET ASSETS, END OF YEAR	\$4,400,440	\$4,187,673	\$4,242,533



## CONSOLIDATED STATEMENTS OF ACTIVITIES — FISCAL YEAR 2015 TO 2017 (continued)

Based on Expenses shown above.		
Instruction	\$554,616	\$566,786
Research	655,546	676,069
Public Service	86,489	85,449
Academic Support	191,288	193,807
Libraries	48,979	47,240
Student Services	145,153	150,75°
Institutional Support	137,527	139,898
Auxiliary Enterprises	141,107	142,39
TOTAL FUNCTIONAL EXPENSES	\$1,960,705	\$2,002,39

Note: Actual and budgeted figures are for the total University and are reported in thousands.

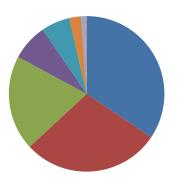
Source: Office of Budget and Financial Reporting, October 2016.

<sup>&</sup>lt;sup>1</sup>These nonoperating activities are not included in the budget due to the inherent difficulty of projecting investment decisions, market fluctuations and changes in actuarial assumptions.



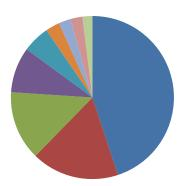
### DISTRIBUTION OF THE BUDGET — FISCAL YEAR 2017





- Grants and Contracts 34.4%
- Net Tuition and Fees 28.7%
- Sales and Services, Rental Revenue, and Other 19.8%
- Commonwealth Appropriation 7.5%
- Endowment Distributions for Operations 6.0%
- Contributions for Operations 2.4%
- Commonwealth Construction Grants 0.9%
- Investment Income Operating Investments 0.3%

#### **Expenses**



- Salaries and Wages 44.9%
- Business and Professional 17.4%
- Fringe Benefits 13.7%
- Depreciation 9.0%
- Supplies 5.4%
- Other 2.8%
- Utilities 2.4%
- Maintenance and Facilities 2.4%
- ■Interest 2.0%

Note: The revenue percentages are based upon budgeted Total Revenues of \$2.11 billion. The expense percentages are based upon budgeted Total Expenses of \$2.05 billion. The dollar amounts upon which these percentages are derived are displayed in the table "Consolidated Statements of Activites - Fiscal Year 2015 to 2017".

Source: Office of Budget and Financial Reporting, October 2016.



## UNDERGRADUATE FULL-TIME TWO-TERM TUITION RATES BY PENNSYLVANIA AND OUT-OF-STATE RESIDENCY PITTSBURGH CAMPUS SCHOOLS AND REGIONAL CAMPUSES, ACADEMIC YEAR 2012-13 TO 2016-17

For specific programs, rates may vary from those displayed in this table. A comprehensive tuition rate schedule is available at the following website: <a href="www.ir.pitt.edu/tuition">www.ir.pitt.edu/tuition</a>.

School / Campus	2012-13	2013-14	2014-15	2015-16	2016-17
Dietrich School of Arts and Sciences, College of General Studies,					
School of Education, and School of Social Work					
Pennsylvania residents	\$15,730	\$16,240	\$16,872	\$17,292	\$17,688
Out-of-State residents	\$25,420	\$26,246	\$27,268	\$28,058	\$28,828
College of Business Administration					
Pennsylvania residents	\$17,568	\$18,138	\$18,844	\$19,314	\$19,758
Out-of-State residents	\$28,638	\$29,568	\$30,720	\$31,610	\$32,478
Swanson School of Engineering					
Pennsylvania residents	\$16,780	\$17,324	\$17,998	\$18,446	\$18,870
Out-of-State residents	\$27,776	\$28,678	\$29,796	\$30,660	\$31,502
School of Information Sciences					
Pennsylvania residents	\$16,940	\$17,490	\$18,172	\$18,626	\$19,054
Out-of-State residents	\$27,462	\$28,354	\$29,458	\$30,312	\$31,144
School of Dental Medicine					
Pennsylvania residents	\$15,282	\$15,778	\$16,392	\$16,800	\$17,186
Out-of-State residents	\$25,298	\$26,120	\$27,138	\$27,924	\$28,690
School of Nursing and School of Health and Rehabilitation Sciences					
Pennsylvania residents	\$19,802	\$20,444	\$21,240	\$21,770	\$22,270
Out-of-State residents	\$32,308	\$33,358	\$34,658	\$35,662	\$36,642
Johnstown, Greensburg, and Bradford					
Pennsylvania residents	\$11,970	\$12,208	\$12,452	\$12,452	\$12,688
Out-of-State residents	\$22,366	\$22,812	\$23,268	\$23,268	\$23,710
Titusville					
Pennsylvania residents	\$10,544	\$10,544	\$10,754	\$10,754	\$10,958
Out-of-State residents	\$19,918	\$19,918	\$20,316	\$20,316	\$20,702



## UNDERGRADUATE PART-TIME PER CREDIT TUITION RATES BY PENNSYLVANIA AND OUT-OF-STATE RESIDENCY PITTSBURGH CAMPUS SCHOOLS AND REGIONAL CAMPUSES, ACADEMIC YEAR 2012-13 TO 2016-17

For specific programs, rates may vary from those displayed in this table. A comprehensive tuition rate schedule is available at the following website: www.ir.pitt.edu/tuition.

	2012-13	2013-14	2014-15	2015-16	2016-17
School / Campus					
Dietrich School of Arts and Sciences, College of General Studies,					
School of Education and School of Social Work					
Pennsylvania residents	\$655	\$676	\$703	\$720	\$737
Out-of-State residents	\$1,059	\$1,093	\$1,136	\$1,169	\$1,201
College of Business Administration					
Pennsylvania residents	\$732	\$755	\$785	\$804	\$823
Out-of-State residents	\$1,193	\$1,232	\$1,280	\$1,317	\$1,353
Swanson School of Engineering					
Pennsylvania residents	\$699	\$721	\$749	\$768	\$786
Out-of-State residents	\$1,157	\$1,194	\$1,241	\$1,277	\$1,312
School of Information Sciences					
Pennsylvania residents	\$705	\$728	\$757	\$776	\$793
Out-of-State residents	\$1,144	\$1,181	\$1,227	\$1,263	\$1,297
School of Dental Medicine					
Pennsylvania residents	\$636	\$657	\$683	\$700	\$716
Out-of-State residents	\$1,054	\$1,088	\$1,130	\$1,163	\$1,195
School of Nursing and School of Health and Rehabilitation Sciences					
Pennsylvania residents	\$825	\$851	\$885	\$907	\$927
Out-of-State residents	\$1,346	\$1,389	\$1,444	\$1,485	\$1,526
Johnstown, Greensburg, and Bradford					
Pennsylvania residents	\$498	\$508	\$518	\$518	\$528
Out-of-State residents	\$931	\$950	\$969	\$969	\$987
Titusville					
Pennsylvania residents	\$439	\$439	\$448	\$448	\$456
Out-of-State residents	\$829	\$829	\$846	\$846	\$862



## GRADUATE AND DOCTORATE-PROFESSIONAL PRACTICE FULL-TIME TWO-TERM TUITION RATES BY PENNSYLVANIA AND OUT-OF-STATE RESIDENCY PITTSBURGH CAMPUS SCHOOLS, ACADEMIC YEAR 2012-13 TO 2016-17

For specific programs, rates may vary from those displayed in this table. A comprehensive tuition rate schedule is available at the following website: www.ir.pitt.edu/tuition.

	2012-13	2013-14	2014-15	2015-16	2016-17
School					
Dietrich School of Arts and Sciences, School of Education, and Graduate School of Public and International Affairs					
Pennsylvania residents	\$19.336	\$19,964	\$20.742	\$21,260	\$21.748
Out-of-State residents	\$31,658	\$32,686	\$33,960	\$34,944	\$35,904
School of Social Work					
Pennsylvania residents	\$19,336	\$19,964	\$20,742	\$21,260	\$21,748
Out-of-State residents	\$26,148	\$26,996	\$28,048	\$28,860	\$29,652
Katz Graduate School of Business					
Pennsylvania residents	\$25,708	\$26,542	\$27,576	\$28,264	\$28,914
Out-of-State residents	\$34,824	\$35,954	\$37,356	\$38,438	\$39,494
Swanson School of Engineering					
Pennsylvania residents	\$22,196	\$22,916	\$23,808	\$24,402	\$24,962
Out-of-State residents	\$36,348	\$37,528	\$38,990	\$40,120	\$41,222
School of Law (not LLM)					
Pennsylvania residents	\$28,728	\$29,660	\$30,816	\$31,586	\$32,312
Out-of-State residents	\$35,704	\$36,864	\$38,300	\$39,410	\$40,492
School of Law (LLM)					
Pennsylvania residents	\$34,000	\$34,680	\$35,280	\$36,500	\$37,500
Out-of-State residents	\$34,000	\$34,680	\$35,280	\$36,500	\$37,500
School of Information Sciences					
Pennsylvania residents	\$20,332	\$20,992	\$21,810	\$22,354	\$22,868
Out-of-State residents	\$33,290	\$34,370	\$35,710	\$36,744	\$37,754
School of Dental Medicine (not DMD)					
Pennsylvania residents	\$43,212	\$44,616	\$46,356	\$47,514	\$48,606
Out-of-State residents	\$51,170	\$52,832	\$54,892	\$56,482	\$58,034
School of Dental Medicine (DMD)					
Pennsylvania residents	\$40,212	\$41,518	\$43,136	\$44,214	\$45,230
Out-of-State residents	\$46,566	\$48,078	\$49,952	\$51,400	\$52,812
School of Nursing					
Pennsylvania residents	\$22,672	\$23,408	\$24,320	\$24,928	\$25,500
Out-of-State residents	\$26,148	\$26,996	\$28,048	\$28,860	\$29,652



## GRADUATE AND DOCTORATE-PROFESSIONAL PRACTICE FULL-TIME TWO-TERM TUITION RATES BY PENNSYLVANIA AND OUT-OF-STATE RESIDENCY PITTSBURGH CAMPUS SCHOOLS, ACADEMIC YEAR 2012-13 TO 2016-17 (continued)

For specific programs, rates may vary from those displayed in this table. A comprehensive tuition rate schedule is available at the following website: <a href="www.ir.pitt.edu/tuition">www.ir.pitt.edu/tuition</a>.

	2012-13	2013-14	2014-15	2015-16	2016-17
School of Pharmacy (not PharmD)					
Pennsylvania residents	\$22,672	\$23,408	\$24,320	\$24,928	\$25,500
Out-of-State residents	\$23,352	\$24,110	\$25,050	\$25,776	\$26,484
School of Pharmacy (PharmD)					
Pennsylvania residents	\$24,054	\$27,798	\$28,882	\$29,604	\$30,284
Out-of-State residents	\$26,720	\$30,870	\$32,072	\$33,002	\$33,908
Graduate School of Public Health					
Pennsylvania residents	\$22,672	\$23,408	\$24,320	\$24,928	\$25,500
Out-of-State residents	\$37,150	\$38,356	\$39,850	\$41,004	\$42,130
School of Health and Rehabilitation Sciences					
Pennsylvania residents (not DPT)	\$22,672	\$23,408	\$24,320	\$24,928	\$25,500
Out-of-State residents <sup>1</sup>	\$37,150	\$38,356	\$39,850	\$41,004	\$42,130
School of Health and Rehabilitation Sciences					
Pennsylvania residents (not DPT)	\$22,672	\$23,408	\$24,320	\$24,928	\$25,500
Out-of-State residents <sup>1</sup>	\$26,148	\$26,996	\$28,048	\$28,860	\$29,652
School of Health and Rehabilitation Sciences (DPT) <sup>2</sup>					
Pennsylvania residents	\$34,344	\$35,460	\$37,944	\$38,892	\$39,786
Out-of-State residents	\$39,033	\$40,299	\$43,125	\$44,373	\$45,591
School of Medicine (not MD)					
Pennsylvania residents	\$21,488	\$22,562	\$23,440	\$24,026	\$25,226
Out-of-State residents	\$33,968	\$35,666	\$37,056	\$38,130	\$40,036
School of Medicine (MD)					
Pennsylvania residents	\$44,726	\$46,962	\$48,792	\$50,010	\$52,510
Out-of-State residents	\$45,846	\$48,138	\$50,014	\$51,464	\$54,036

<sup>&</sup>lt;sup>1</sup>See the following website for relevant programs: <a href="www.ir.pitt.edu/tuition">www.ir.pitt.edu/tuition</a>.

#### Office of Institutional Research

<sup>&</sup>lt;sup>2</sup>Rates shown for this program are for three (not two) terms.



## GRADUATE PART-TIME PER CREDIT TUITION RATES BY PENNSYLVANIA AND OUT-OF-STATE RESIDENCY PITTSBURGH CAMPUS SCHOOLS, ACADEMIC YEAR 2012-13 TO 2016-17

For specific programs, rates may vary from those displayed in this table. A comprehensive tuition rate schedule is available at the following website: www.ir.pitt.edu/tuition.

Doctorate - Professional Practice figures are not shown as various rates apply, such as fractional full-time rates and per credit rates for courses that are outside the curriculum.

	2012-13	2013-14	2014-15	2015-16	2016-17
School					
Dietrich School of Arts and Sciences, School of Education,					
and Graduate School of Public Health					
Pennsylvania residents	\$782	\$807	\$838	\$858	\$877
Out-of-State residents	\$1,295	\$1,337	\$1,389	\$1,429	\$1,468
School of Social Work					
Pennsylvania residents	\$782	\$807	\$838	\$858	\$877
Out-of-State residents	\$1,069	\$1,103	\$1,146	\$1,179	\$1,211
Katz Graduate School of Business					
Pennsylvania residents	\$1,107	\$1,145	\$1,189	\$1,218	\$1,246
Out-of-State residents	\$1,655	\$1,710	\$1,776	\$1,827	\$1,877
Swanson School of Engineering					
Pennsylvania residents	\$1,054	\$1,088	\$1,130	\$1,158	\$1,184
Out-of-State residents	\$1,721	\$1,776	\$1,845	\$1,898	\$1,950
School of Law					
Pennsylvania residents	\$1,085	\$1,120	\$1,163	\$1,192	\$1,219
Out-of-State residents	\$1,567	\$1,617	\$1,680	\$1,728	\$1,775
School of Information Sciences					
Pennsylvania residents	\$830	\$856	\$889	\$911	\$931
Out-of-State residents	\$1,371	\$1,415	\$1,470	\$1,512	\$1,553
School of Dental Medicine					
Pennsylvania residents	\$1,786	\$1,844	\$1,915	\$1,962	\$2,007
Out-of-State residents	\$2,122	\$2,190	\$2,275	\$2,340	\$2,404
School of Nursing					
Pennsylvania residents	\$925	\$955	\$992	\$1,016	\$1,039
Out-of-State residents	\$1,069	\$1,103	\$1,146	\$1,179	\$1,211
School of Pharmacy					
Pennsylvania residents	\$925	\$955	\$992	\$1,016	\$1,039
Out-of-State residents	\$955	\$986	\$1,024	\$1,053	\$1,081
Graduate School of Public Health and School of Health and Rehabilitation Sciences					
Pennsylvania residents	\$925	\$955	\$992	\$1,016	\$1,039
Out-of-State residents	\$1,523	\$1,572	\$1,633	\$1,680	\$1,726
School of Medicine	<u> </u>				
Pennsylvania residents	\$877	\$920	\$955	\$978	\$1,026
Out-of-State residents	\$1,393	\$1,462	\$1,519	\$1,563	\$1,641





# **RESEARCH INFORMATION**



## SPONSORED RESEARCH AND OTHER SPONSORED PROGRAMS EXPENSES BY SCHOOL AND OTHER AREA OR PROGRAM — FISCAL YEAR 2016

	Sponsored Research	Other Sponsored Programs	Total
School	11000011011	<u> </u>	
School of Medicine	\$300,285	\$46,218	\$346,503
Dietrich School of Arts and Sciences	54,504	5,574	60,078
Graduate School of Public Health	47,378	12,409	59,787
Swanson School of Engineering	25,097	2,463	27,560
School of Social Work	668	20,847	21,515
School of Education	2,352	15,052	17,404
School of Health and Rehabilitation Sciences	11,371	3,256	14,627
School of Pharmacy	6,618	1,332	7,950
School of Nursing	4,203	2,069	6,272
School of Dental Medicine	5,225	487	5,712
University Center for International Studies	41	2,540	2,581
School of Information Sciences	1,176	818	1,994
Graduate School of Public and International Affairs	1,519	266	1,785
Katz Graduate School of Business	634	11	645
Greensburg Campus	0	627	627
Johnstown Campus	0	361	361
School of Law	0	240	240
Bradford Campus	0	217	217
Other Area or Program			
Western Psychiatric Institute and Clinic	50,727	11,161	61,888
University of Pittsburgh Cancer Institute	47.678	8,003	55,681
School of Medicine Division Administration	10,349	4,853	15,202
Learning Research and Development Center	6,437	951	7,388
College Work Study Program	0,437	2,385	2,385
University Center for Social and Urban Research	892	1.152	2,044
Office of the Senior Vice Chancellor, Health Sciences	11	1,415	1,426
Supplemental Educational Opportunity Grant Program	0	1,264	1,264
Office of the Provost	10	1,247	1,257
Chancellor	0	499	499
Other	0	225	225
Student Affairs	0	162	162
Libraries	0	113	113
	0	45	45
Honors College Associate Vice Chancellor Human Resources	0	45	45
	0	25	25
Pell Grant Program	0	10	10
Education - University Service Programs  Teacher Education Assistance for College and Higher Education Create (TEACH Create)	*	• •	5
Teacher Education Assistance for College and Higher Education Grants (TEACH Grants)  Total	\$577,175	\$148,346	\$725,521
Plus Financial Statement Adjustments			\$1,010
Total per the Financial Statements			\$726,531

Notes: Figures are for the total University and are reported in thousands.

Sponsored Research, as referenced in this table, comprises both the direct costs attributable to the "Research" expense category and the indirect costs attributed to other expense categories. The direct cost portion and institutionally-funded (i.e., non-sponsored) research expenses (the latter not shown in this table) comprise the amount shown for the functional expense category "Research" for FY 2016. These data appear in the Fact Book table, Consolidated Statements of Revenues, Expenses, and Changes in Net Assets, Fiscal Year 2015 to 2017.

Source: Office of Research and Cost Accounting, October 2016.



## CENTERS, INSTITUTES, LABORATORIES, AND CLINICS 2016-17

#### University Centers and Institutes<sup>1</sup>

Learning Research and Development Center University Center for International Studies University Center for Social and Urban Research
University of Pittsburgh Cancer Institute

#### Centers, Institutes, Laboratories, and Clinics by School

#### **Dietrich School of Arts and Sciences**

Also, see "Jointly-Administered Centers."

Academic Resource Center

Allegheny Observatory

Behavioral Physiology Laboratory

**Borges Center** 

Center for African American Poetry and Poetics (CAAPP)

Center for American Politics and Society

Center for Combinatorial Chemistry (CCC)

Center for Comparative Archaeology

Center for Parallel, Distributed, and Intelligent Systems

Clinical Psychology Center

Discipline Based Science Education Research Center

Economic Policy Institute

English Language Institute

**Humanities Center** 

Institute for Statistics and Applications

Less Commonly Taught Languages Center

Math Assistance Center

Pittsburgh Bacteriophage Institute

Pittsburgh Experimental Economics Laboratory

Pittsburgh Particle Physics, Astrophysics, and Cosmology Center

(PITTPACC)

Pittsburgh Quantum Institute

Pymatuning Laboratory of Ecology

Robert Henderson Language Media Center

Surface Science Center

World History Center
The Writing Center

**College of General Studies** 

McCarl Center for Nontraditional Student Success

Osher Lifelong Learning Institute

Katz Graduate School of Business

Also, see "Jointly-Administered Centers."

Artificial Intelligence Management Laboratory

Center for Executive Education

Center for Health and Care Work

Center for Supply Chain Management

David Berg Center for Ethics and Leadership

School of Education

Center for Motivation and Engagement

Center for Urban Education

Institute for International Studies in Education

Office of Child Development

Physical Activity and Weight Management Research Center

Pittsburgh Learning Policy Center

Reading Center

Western Pennsylvania Writing Project

Swanson School of Engineering

Also, see "Jointly-Administered Centers."

Basic Metals Processing Research Institute

Center for Assistive Technologies

Center for Bioengineering

Center for Complex Engineered Multifunctional Materials

Center for Energy

Swanson School of Engineering (continued)

Center for Industry Studies

Center for Medical Innovation

Center for Sustainable Transportation Infrastructure

Engineering Education Research Center

Engineering Research Center in Biometallics (NSF)

McGowan Institute for Regenerative Medicine

Manufacturing Assistance Center

Mascaro Center for Sustainable Innovation

Materials-Micro Characterization Laboratory

Musculoskeletal Research Center

Radio Frequency Identification (RFID) Center of Excellence

Swanson Center for Micro and Nano Systems

Swanson Center for Product Innovation

School of Law

Also, see "Jointly-Administered Centers."

Energy Law and Policy Institute

Environmental Law Clinic

Family Law Clinic

Health Law Clinic

Immigration Law Clinic

Innovation Practice Institute

Low Income Taxpayer Clinic

Securities Arbitration Clinic

The Sikov Elder Law Clinic

Veterans' Practicum



## CENTERS, INSTITUTES, LABORATORIES, AND CLINICS 2016-17

#### Centers, Institutes, Laboratories, and Clinics by School (continued)

#### **Graduate School of Public and International Affairs**

#### Also, see "Jointly-Administered Centers."

Center for Disaster Management

Center for Metropolitan Studies

Ford Institute for Human Security

Graduate School of Public and International Affairs Nonprofit Clinic

Johnson Institute for Responsible Leadership

Shale Gas Governance Center

#### School of Social Work

Center on Race and Social Problems

Child Welfare Resource Center

#### School of Information Sciences

#### Also, see "Jointly-Administered Centers."

Augmentation Research lab

Decision Systems Research Lab

Geoinformatics Research Lab

Group for Research on Idealized Neural Systems Lab

Laboratory of Education and Research on Security Assured

Information Systems (LERSAIS)

Learning Technologies Lab

Personalized Adaptive Web Systems Research Lab

Sara Fine Institute

Scholarship for Service Research Lab

Social Analytics Lab (SOANA)

Spatial Information Research Group Lab

Student Research Center and Usability Lab

Teaching and Learning Research Lab (TALER)

Usability Lab (U/Lab)

#### School of Dental Medicine

#### Also, see "Jointly-Administered Centers."

Center for Craniofacial and Dental Genetics

Center for Craniofacial Regeneration

Center for Dental Informatics

Center for Oral Health Research in Appalachia

Center for Informatics in Oral Health Translational Center

Center for Patients with Special Needs

Dental Registry and DNA Repository

Multidisciplinary Implant Center

#### School of Nursing

#### Also, see "Jointly-Administered Centers."

Center for Research and Evaluation

#### School of Pharmacy

#### Also, see "Jointly-Administered Centers."

Center for Clinical Pharmaceutical Sciences

Center for Education and Drug Abuse Research

Center for Pharmacogenetics

Computational Chemical Genomics Screening Center

Pharmacodynamic Research Center

Pharmacoinformatics and Outcomes Research

#### Graduate School of Public Health

#### Also, see "Jointly-Administered Centers."

Center for Aging and Population Health

Center for the Environmental Basis for Human Disease

Center for Free Radical and Antioxidant Health

Center for Global Health

Center for Health Equity

Center for Healthy Environments and Community

Center for LGBT Health Research

Center for Occupational Biostatistics and Epidemiology

Center for Public Health Practice

Center for Rural Health Practice

Comparative Effectiveness Research Core

Concept Mapping Institute

Diabetes Prevention Support Center

Epidemiology Data Center

HIV Prevention and Care Project

Institute for Evaluation Sciences in Community Health

Models of Infectious Disease Agent Study - National Center

of Excellence

Pennsylvania/Mid-Atlantic AIDS Education and Training Center

Pennsylvania Public Health Training Center

Public Health Dynamics Laboratory

#### School of Medicine

#### Also, see "Jointly-Administered Centers."

Advanced Center for Interventions and Services Research

for Early Onset Mood and Anxiety Disorders

Advanced Center for Interventions and Services Research

for Late Life Mood Disorders

Alzheimer Disease Research Center

Brain Trauma Research Center

Center for Biologic Imaging

Center for Clinical Pharmacology

Center for Primary Care Community-Based Research

Center for Research on Health Care

Cystic Fibrosis Research Center

HIV/AIDS Clinical Research Program

Nutrition and Obesity Research Center

Ophthalmology and Visual Sciences Research Center

Pittsburgh Center for Pain Research

Westmoreland County Community Neurosurgery

#### School of Health and Rehabilitation Sciences

#### Also, see "Jointly-Administered Centers."

Center for Balance Disorders - Jordan Center

Center for Emergency Medicine

Centers for Rehab Services

Cognitive Skills Enhancement Program - Hiram G. Andrews

Center

Human Engineering Research Laboratories

Neuromuscular Research Laboratory

Rehabilitation Engineering Research Center on Spinal

Cord Injury

Rehabilitation Engineering Research Center on

Telerehabilitation



### CENTERS, INSTITUTES, LABORATORIES, AND CLINICS 2016-17

#### Centers, Institutes, Laboratories, and Clinics: Other Academic Units and the Regional Campuses

#### Office of the Provost and Senior Vice Chancellor

Center for Instructional Development and Distance Education

Center for Philosophy of Science

Real-time Outbreak and Disease Surveillance Laboratory

#### Office of Student Affairs

Student Health Service

University Counseling Center

#### **University Center for International Studies**

Also, see "Jointly-Administered Centers."

African Studies Program
Asian Studies Center

Center for Latin American Studies

Center for Russian and East European Studies

European Studies Center

Global Studies Center

Jean Monnet European Union Center of Excellence

#### **University Library System**

Center for American Music

#### Johnstown Campus

John P. and Joyce Murtha Center for Continuing Education

and Professional Development

#### **Greensburg Campus**

Center for Applied Research

Center for the Digital Text

#### **Bradford Campus**

Allegheny Institute of Natural History

American Refining Group/Harry R. Halloran Jr. Energy Institute

Center for Leadership and Service

Center for Rural Health Practice

#### Centers, Institutes, Laboratories, and Clinics by School: Jointly-Administered Centers

#### Dietrich School of Arts and Sciences/Health Sciences<sup>2</sup>

Drug Discovery Institute

#### Dietrich School of Arts and Sciences/Health Sciences<sup>2</sup>/

#### School of Law

Center for Bioethics and Health Law

#### Dietrich School of Arts and Sciences/School of Medicine

Center for Neuroanatomy with Neurotropic Viruses

Center for the Neural Basis of Cognition

Center for Neuroscience

Conte Center for the Neuroscience of Mental Disorders

Pittsburgh Institute for Neurodegenerative Diseases

University Community Leaders and Individuals with Disabilities Center

#### Dietrich School of Arts and Sciences/Swanson

#### School of Engineering

Center for Molecular and Materials Simulations

Center for Simulation and Modeling

Petersen Institute of NanoScience and Engineering

#### Graduate School of Public and International Affairs/

#### **Katz Graduate School of Business**

Center for Conflict Resolution and Negotiation

### Graduate School of Public and International Affairs/

University Center for International Affairs

Matthew B. Ridgway Center for International Security Studies

#### Health Sciences<sup>2</sup>

Center for Continuing Education in the Health Sciences

Center for Environmental Oncology

Center for Injury Research and Control

Center for Postdoctoral Affairs

Division of Laboratory Animal Resources

Genomics and Proteomics Core Laboratories

Head and Neck Cancer Specialized Program of Research

Excellence

Health Policy Institute

Institute for Clinical Research Education

Lung Cancer Specialized Program of Research Excellence

National Center for Multiscale Modeling of Biological Systems

Pittsburgh AIDS Center for Treatment

Safar Center for Resuscitation Research

Systems Neuroscience Institute



## CENTERS, INSTITUTES, LABORATORIES, AND CLINICS 2016-17

#### Centers, Institutes, Laboratories, and Clinics by School: Jointly-Administered Centers (continued)

#### Health Sciences<sup>2</sup>/Children's Hospital of Pittsburgh/ Magee-Womens Hospital and Research Institute

Pittsburgh Cytogenetics Laboratory

#### Health Sciences<sup>2</sup>/Swanson School of Engineering

Center for Vascular Remodeling and Regeneration

Magnetic Resonance Research Center

McGowan Institute for Regenerative Medicine

Pittsburgh Claude D. Pepper Older Americans Independence Center

VA Engineering Resource Center

#### Health Sciences<sup>2</sup>/UPMC

Brain Institute

Center for Assistive Technology

Center for Health Security

Center for Sports Medicine

Center for Vaccine Research

Clinical and Translational Science Institute

Institute on Aging

Institute for Personalized Medicine

Peter M. Winter Institute of Simulation Education and Research

Physical Therapy Clinical and Translational Research Center

Swallowing Disorders Center

University of Pittsburgh Cancer Institute

#### Katz Graduate School of Business/University Center

#### for International Studies

International Business Center

#### School of Health and Rehabilitation Sciences/Swanson School of of Engineering/VA Pittsburgh Health Care System/UPMC

Human Engineering Research Laboratories (HERL)

#### School of Health and Rehabilitation Sciences/VA

#### Pittsburgh Health Care System/UPMC

University of Pittsburgh Model Center on Spinal Cord Injury

#### School of Law/University Center for International Studies

Center for International Legal Education

#### School of Medicine/Children's Hospital of Pittsburgh

Benedum Pediatric Trauma Program

Pediatric Center for Neuroscience

Pediatric Clinical and Translational Research Center

Pediatric Imaging Research Center

Pediatric Neurotrauma Center

#### School of Medicine/Children's Hospital of Pittsburgh/

#### Magee-Womens Hospital and Research Institute

Fetal Diagnosis and Treatment Center

University of Pittsburgh Diabetes Institute

#### School of Medicine/Magee-Womens Hospital and

#### Research Institute

Center for Diabetes and Pregnancy

Center for Family Planning Research

Center for Fertility and Reproductive Endocrinology

Center for Research in Reproductive Physiology

Ovarian Cancer Center of Excellence

Pittsburgh Development Center

#### School of Medicine/UPMC

Affect Regulation and Adolescent Brain Center

American Parkinson Disease Association Center for Advanced

Research

Arthritis Institute

Anatomic Pathology Centers of Excellence

Asthma Institute

Bariatric Center of Excellence

Benedum Geriatrics Center

Brain and Spine Injury Center

Center for Advanced Brain Magnetic Source Imaging

Center for ALS Research

Center for Audiology

Center for Balance Disorders

Center for Clinical Neurophysiology

Center for Diabetes and Endocrinology

Center for Emergency Medicine of Western Pennsylvania

Center for Endovascular and Exovascular Therapy

Center for Hemochromatosis and Iron Overload Disorders

Center for Innovation in Restorative Medicine

Center for Image-Guided Neurosurgery

Center for Integrative Medicine

Center for Intestinal Health and Nutrition Support

Center for Liver Diseases

Center for Overcoming Problem Eating

Center for Pathology Informatics

Center for Surgical Pain Management

Center for Translational Mental Health Research

Center for Women's Digestive Health

Charles T. Campbell Eye Microbiology Laboratory

Clinical Research, Investigation, and Systems Modeling of

Acute Illness Center





## CENTERS, INSTITUTES, LABORATORIES, AND CLINICS 2016-17

#### Centers, Institutes, Laboratories, and Clinics by School: Jointly-Administered Centers (continued)

#### School of Medicine/UPMC (continued)

Comprehensive Epilepsy Center

Comprehensive Lung Center

Comprehensive Prostate and Urologic Cancer Center

Cosmetic Surgery and Skin Health Center

Cranial Base Surgery Center

Cranial Nerve and Brainstem Disorders Program

Cutaneous Oncology Center
Digestive Disorders Center

Emphysema COPD Research Center

Eye and Ear Institute, University of Pittsburgh Medical Center

Eye Center

Fox Center for Vision Restoration

Gastrointestinal Cancer Prevention and Treatment Center

Heart, Lung, and Esophageal Surgery Institute

Heart and Vascular Institute
Hillman Cancer Center

Human Neural Prosthetics Program
Inflammatory Bowel Disease Center

Institute for Doctor-Patient Communication

Institute for Rehabilitation and Research

Institute to Enhance Palliative Care

Kidney Stone Center

Late-Life Depression Evaluation and Treatment Center

LHAS Women's Heart Center
Limb Preservation Center

#### School of Medicine/UPMC (continued)

Magee-Womens Research Institute

Magnetic Resonance Research Center

McGowan Institute for Regenerative Medicine

Minimally Invasive Endoneurosurgery Center

Model Center on Spinal Cord Injury

Model Center on Traumatic Brain Injury

Neurogastroenterology and Motility Center

Neurosurgical Oncology Center

Osteoporosis Prevention and Treatment Center

Pancreas and Biliary Center

PET Research Center

Rheumatoid Arthritis Center

Simmons Center for Interstitial Lung Disease

Skull Base Surgery Center

Sleep Medicine Center

Spasticity Evaluation and Treatment Institute

STAR Center (Services for Teens at Risk)

Stroke Institute

Surgical Epilepsy Center

Thomas E. Starzl Transplantation Institute

University of Pittsburgh Headache Center

Vascular Medicine Institute

Weight Management and Wellness Center

Western Psychiatric Institute and Clinic

#### School of Medicine/VA Pittsburgh Health Care System

Center for Health Equity and Research Promotion

Geriatric Research Education and Clinical Center

## Swanson School of Engineering/School of Information Sciences Graduate School of Public Health/School of Medicine

Center for National Preparedness

#### University of Pittsburgh/Carnegie Mellon University

Center for the Neural Basis of Cognition

National Center of Excellence for Computational Drug Abuse

Research

Pittsburgh Center for Social History

Pittsburgh Mind/Body Center

Pittsburgh NMR Center for Biomedical Research

Quality of Life Technology Center

#### University of Pittsburgh/Carnegie Mellon University/

Westinghouse Electric Corporation

Pittsburgh Supercomputing Center

#### University-wide

Institute of Politics

Notes: The centers, institutes, laboratories, and clinics listed are University of Pittsburgh or University affiliated organizations. They are either single or multidisciplinary in scope, and are generally involved in some combination of education, research or service activities. Each center, institute, laboratory, and clinic is listed under the name of the unit with which it is associated.

Source: Office of the Provost, November 2016.

<sup>1</sup>Centers and institutes in the category "University Centers and Institutes" are distinguished by organizational permanence, programmatic autonomy, and an annual operating budget fiscally independent of any other academic, research and/or services unit.

<sup>&</sup>lt;sup>2</sup>Centers and institutes listed are jointly administered by two or more schools of the Health Sciences, including: Graduate School of Public Health, School of Dental Medicine, School of Health and Rehabilitation Sciences, School of Nursing, School of Pharmacy, and School of Medicine.



### SPONSORED RESEARCH AND OTHER SPONSORED PROGRAMS — EXPENSES BY SPONSOR — FISCAL YEAR 2016

	Sponsored Research	Other Sponsored Programs	Total
Federal			
National Institutes of Health	\$386,417	\$37,188	\$423,605
National Science Foundation	19,529	3,548	23,077
Department of the Army	19,177	10	19,187
Department of Education	2,562	6,978	9,540
Health Resources and Services Administration	1,037	8,218	9,255
Department of Navy	7,870	20	7,890
Center for Disease Control and Prevention	6,761	102	6,863
Department of Energy	5,171	602	5,773
Department of Veterans Affairs	2,351	2,771	5,122
Administration for Children and Families	87	4,067	4,154
Department of the Air Force	3,560	0	3,560
Administration for Community Living	3,036	177	3,213
Agency for Healthcare Research and Quality	1,665	1,183	2,848
Department of Justice	717	0	717
Other	3,410	1,426	4,836
Pass Through Funding	69,007	35,095	104,102
Total Federal	532,357	101,385	633,742
Companies and Foundations	22,006	26,270	48,276
State and Local Governments	3,981	6,919	10,900
Other Agencies and Institutions	18,831	13,772	32,603
Total	\$577,175	\$148,346	\$725,521
Plus Financial Statement Adjustments			\$1,010
Total per the Financial Statements			\$726,531

Notes: Figures are for the total University and are reported in thousands.

Sponsored Research, as referenced in this table, comprises both the direct costs attributable to the "Research" expense category and the indirect costs attributed to other expense categories. The direct cost portion and institutionally-funded (i.e., non-sponsred) research expenses (the latter not shown in this table) comprise the amount shown for the functional expenses category "Research" for FY 2016. These data appear in the Fact Book table, Consolidated Statements of Revenues, Expenses, and Changes in Net Assets, Fiscal Year 2015 to 2017.

Source: Office of Research and Cost Accounting, October 2016.





LIBRARY COLLECTIONS AND SERVICES



## LIBRARY COLLECTIONS — UNIVERSITY LIBRARY SYSTEM, HEALTH SCIENCES LIBRARY SYSTEM, LAW LIBRARY AND UNIVERSITY TOTAL FISCAL YEAR 2014, 2015 AND 2016

	2014	2015	2016
University Library System <sup>1</sup>			
Titles Held	4,632,470	4,700,309	4,762,499
Volumes Held	6,621,624	6,856,174	7,011,321
E-books - Included in Volumes Held	1,265,835	1,363,369	1,483,478
Health Sciences Library System <sup>2</sup>			
Titles Held	148,776	105,878	107,213
Volumes Held	284,210	152,357	153,299
E-books - Included in Volumes Held	3,622	4,741	5,101
Law Library			
Titles Held	437,054	437,413	482,340
Volumes Held	218,243	213,641	208,945
E-books - Included in Volumes Held			1
University Total			
Titles Held	5,218,300	5,243,600	5,352,052
Volumes Held	7,124,077	7,222,172	7,373,565
E-books - Included in Volumes Held	1,269,457	1,368,110	1,488,580

<sup>&</sup>lt;sup>1</sup>The University Library System includes the Allegheny Observatory Library, Archives Service Center, African American Collection, Buhl Social Work Collection, Center for American Music, Chemistry Library, Computer Science Collection, Special Collections, Bevier Engineering Library, East Asian Collection, Frick Fine Arts Library, Hillman Library, Langley Library, Music Library, Library Collections Storage Unit, and the libraries located at the regional campuses of Bradford, Greensburg, Johnstown and Titusville.

Note: The figures shown for Titles Held and Volumes Held reflect items in all formats - print and electronic.

Source: University Library System, September 2016.

<sup>&</sup>lt;sup>2</sup>The Health Sciences Library System includes the Falk Library of the Health Sciences, the UPMC Shadyside Libraries, and the Children's Hospital Library.



## LIBRARY SERVICES — UNIVERSITY LIBRARY SYSTEM, HEALTH SCIENCES LIBRARY SYSTEM, LAW LIBRARY AND UNIVERSITY TOTAL FISCAL YEAR 2014, 2015 AND 2016

	Unive	University Library System <sup>1</sup>		Health So	Health Sciences Library System <sup>2</sup>			Law Library		University Total		
	2014	2015	2016	2014	2015	2016	2014	2015	2016	2014	2015	2016
Circulation Transactions	170,594	159,194	165,865	11,989	14,961	13,333	1,870	1,743	1,467	184,453	175,898	180,665
Interlibrary Loans	49,915	47,717	43,859	20,602	20,472	23,233	300	192	297	70,817	68,381	67,389
Reference Transactions	43,239	41,762	39,638	15,766	11,240	13,020	1,894	1,309	1,034	60,899	54,311	53,692
Library Instruction Sessions	601	816	888	454	487	465	67	74	108	1,122	1,377	1,461
Number of Participants in Instruction Sessions	13,308	16,804	19,170	4,450	5,406	4,733	688	701	4,710	18,444	22,911	28,613
Visitors (Gate Counts) <sup>3</sup>	1,798,484	1,845,956	1,956,606	231,913	222,283	242,875				2,030,397	2,068,239	2,199,481
Digital Services – All Libraries <sup>4</sup>												
Number of Regular Searches in Databases	i									8,403,027	4,104,641	3,713,773
Number of Full Text Article Downloads										9,222,912	10,038,052	7,263,643

Source: University Library System, September 2016.


<sup>&</sup>lt;sup>1</sup>The University Library System includes the Allegheny Observatory Library, Archives Service Center, African American Collection, Buhl Social Work Collection, Center for American Music, Chemistry Library, Computer Science Collection, Special Collections, Bevier Engineering Library, East Asian Collection, Frick Fine Arts Library, Hillman Library, Langley Library, Music Library, Library Collections Storage Unit, and the libraries located at the regional campuses of Bradford, Greensburg, Johnstown and Titusville.

<sup>&</sup>lt;sup>2</sup>The Health Sciences Library System includes the Falk Library of the Health Sciences, the UPMC Shadyside Libraries, and the Children's Hospital Library.

<sup>&</sup>lt;sup>3</sup>The Law Library does not record gate counts.

<sup>&</sup>lt;sup>4</sup>Decreases in use of electronic usage is a result of changes in reporting requirements that are defined by the Association of Research Libraries. The 2014 figure for database searches relects both searches and sessions while the figure for each of 2015 and 2016 reflects searches only.

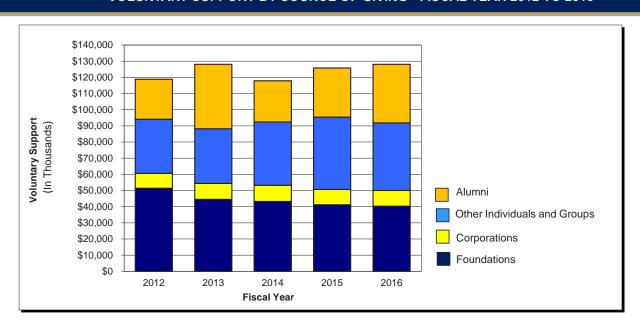




# **INSTITUTIONAL ADVANCEMENT**



### **VOLUNTARY SUPPORT BY SOURCE OF GIVING - FISCAL YEAR 2012 TO 2016**



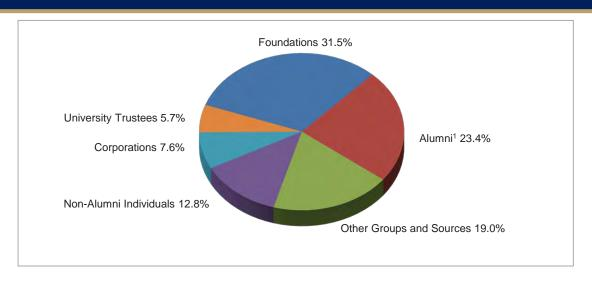
		Other Individuals			Voluntary Support
Fiscal Year	Alumni	and Groups	Corporations	Foundations	All Sources
2012	\$24,798,899	\$33,418,750	\$9,270,886	\$51,382,080	\$118,870,615
2013	39,858,294	33,743,560	9,851,223	44,573,310	128,026,387
2014	25,419,554	39,199,010	9,990,835	43,247,075	117,856,474
2015	30,408,640	44,739,390	9,391,961	41,256,179	125,796,170
2016	36,235,042	41,790,615	9,696,506	40,315,346	128,037,509

Note: Voluntary Support figures shown in this table are point-in-time, and as such, serve only as a reference point. Other presentations of these data may take into account changes in donor specifications and various other developments.

Source: Institutional Advancement, October 2016.



### **VOLUNTARY SUPPORT BY SUPPORT CATEGORY - FISCAL YEAR 2016**



Support Category	Voluntary Support
Foundations	\$40,315,346
Alumni <sup>1</sup>	29,983,132
Other Groups and Sources	24,294,560
Non-Alumni Individuals	16,450,268
Corporations	9,696,506
University Trustees	7,297,697
Support Category Total	\$128,037,509

<sup>&</sup>lt;sup>1</sup>University of Pittsburgh alumni who serve as members of the University Board of Trustees are included under the support category designated as *University Trustees*.

Note: Voluntary Support figures shown in this table are point-in-time, and as such, serve only as a reference point. Other presentations of these data may take into account changes in donor specifications and various other developments.

Source: Institutional Advancement, October 2016.

**FACT BOOK 2017** 

#### **Alumni Residing in Pennsylvania by County** 2016 Erie 0 2,474 **Bradford** Susquehanna Warren Bradford Tioga McKean 63 Potter 792 162 126 **Titusville** Wayne 2,379 273 84 Crawford Wyoming 1,144 **Forest** Lackawanna 64 71 Cameron Sullivan Elk 703 Pike Venango 108 16 Lycoming 870 97 716 Mercer 478 Clinton 1,329 Luzerne Clarion 74 888 Monroe Jefferson 372 Montour . Lawrence 355 315 129 Union Columbia Clearfield 1.225 Carbon 144 195 536 Centre **Butler** 840 Northampton 6,388 Armstrong Snyder Northumberland 1.172 1.027 Beaver 200 Lehigh Mifflin Schuylkill 3.794 Indiana 254 .303 Allegheny Juniata\_ 1,225 Cambria 87,261 5,939 Blair Perry **Berks Bucks** 1,274 Dauphin Westmoreland Johnstown Rittsburgh 98 Lebanon 1,273 2.767 16,426 1,849 Huntingdon 485 Montgomer 165 Greensburg Washington 4.494 Cumberland 6,772 2.178 Lancaster Chester Philadelphia **Bedford** 2,141 Delaware 2,911 Somerset 3.032 Franklin 566 York 2,142 Fayette **Fulton** Greene 2.446 501 Adams 1,764 1,938 57 266 314

Note: Data presented in the above Pennsylvania county map are the numbers of alumni of record. Furthermore, the data reflect the University's five campuses.

Total living alumni include these alumni of record as well as those alumni who are without a current address.

Source: Office of Institutional Advancement, October 2016.

Alumni of Record		
Pennsylvania	181,785	15,000 or more
Other U.S.* (Includes 97 Unclassified)	108,306	1,000–14,999
Outside U.S.*	13,138	100–999
Alumni of Record Total	303,229	
Living Alumni Without		0–99
Current Address	20,978	
Total Living Alumni	324,207	

<sup>\*</sup>Not shown on this map.

#### Alumni Residing in the United States by State or Territory 2016 **New Hampshire** 624 Washington Vermont 1,587 Maine 334 Montana North Dakota 499 159 51 Minnesota Oregon 881 835 Massachusetts Idaho 3,159 Wisconsin South Dakota **New York** 252 863 72 9,262 Michigan Wyoming Rhode Island 2,563 111 Iowa Pennsylvania Connecticut 1,816 Nebraska 312 181,785 New Jersey 6,131 Nevada 184 Ohio 661 Utah Indiana 8,517 Delaware 1,040 Illinois 385 1,298 . West 3,137 Colorado California Virginia Virginia 2,051 Maryland 7,928 9,084 Kansas 1,413 Missouri 7,808 Kentucky 378 806 764 District of Columbia North Carolina 1,368 Tennessee 5,063 Arizona Oklahoma 1,369 South **Arkansas** 307 2,106 **New Mexico** Carolina 213 559 2,340 Georgia Mississippi Alabama 2,977 202 566 Louisiana Texas 441 4,886 Florida` 9,756 States and Territories off map States Alaska 201 Hawaii 317 **Territories** American Samoa 2 Alumni of Record 10,000 or more 19 Guam 181,785 Pennsylvania

Note: Alumni data reflected in the above map are the five campuses of the University of Pittsburgh's alumni of record. Total living alumni include these alumni of record, as well as those alumni who are without a current address.

1

78

67

\*Not shown on this map.

Total Living Alumni

Other U.S.

Outside U.S.\*

Alumni of Record Total

Living Alumni Without Current Address

(Includes 97 Unclassified)

108,306

13,138

303,229

20,978

324,207

1,000-9,999

100-999

0-99

Northern Mariana Islands

Puerto Rico

Virgin Islands