

# University of Pittsburgh

Fact Book 2015





# Foreword

The Office of Institutional Research is pleased to present the University of Pittsburgh *Fact Book 2015*. This annually produced book is intended to be a useful source of information about the University of Pittsburgh. The information provided on these pages reflects much of what Institutional Research reports on behalf of the University, throughout the year. The *Fact Book* includes the most current information available for either an academic or fiscal year, as well as historical information.

Note that this year's edition has been reformatted from prior years' editions and reflects a continuing effort on our part to improve the quality of information available about the University of Pittsburgh.

Most of the information included in the *Fact Book* is compiled by Institutional Research from data sources developed by our office to respond to the planning, budgeting, and governmental compliance requirements of the University. If the source of the data presented is different from Institutional Research, we cite the office providing us with this information. We are grateful to all of the various individuals who have provided us with data for inclusion for the *Fact Book*.

We hope that you find the Fact Book useful and informative. We encourage your comments and suggestions on how to improve future editions.

Cynthia Roberts Director

Robert Goga Assistant Director

Robert Rodgers Senior Information Analyst

Diane Drazdzinski Business Analyst

> Office of Institutional Research | 1909 Cathedral of Learning, Pittsburgh, PA 15260 www.ir.pitt.edu | Phone: 412-624-6767 | Fax: 412-648-0384



# TABLE OF CONTENTS

# GENERAL INFORMATION .2 Mission Statement .2 Guide to Fact Book Definitions .3 Specialized Accreditations by School, Program, and Accrediting Agency .6 Member Institutions of the Association of American Universities .11 University Maps .12 Johnstown Campus Map .14 Greensburg Campus Map .15 Titusville Campus Map .16 Bradford Campus Map .17

### UNIVERSITY ORGANIZATION

University of Pittsburgh, Membership of the Board of Trustees, 2014-201519
Officers of the University of Pittsburgh, 2014-201520
University Officers
Chancellor
Provost – Deans/Directors/Presidents
Provost – Other Academic Areas
Health Sciences – Deans and Vice Chancellors
Health Sciences – Institute Directors
Executive Vice Chancellor
Chief Financial Officer
Student Affairs
Institutional Advancement
University of Pittsburgh Trust

### STUDENT INFORMATION

Headcount Enrollment by Campus, School, Level, and Status, Fall Term 2014	.33
FTE Enrollment by Campus, School, and Level, Fall Term 2014	34
Headcount Enrollment by Campus, Level, and School, Fall Term 2010-2014	.35
FTE Enrollment by Campus, Level, and School, Fall Term 2010-2014	36
Headcount Enrollment by Campus, School, Level, and Gender, Fall Term 2014	.37
Headcount Enrollment by Level, Campus, School, and Ethnicity, Fall Term 2014	.38



# **TABLE OF CONTENTS**

### STUDENT INFORMATION (continued)

Headcount Enrollment by Campus, Status, Level, and Residency, Fall Term 2014	.39
Headcount Enrollment by Age, Level, and Status, Pittsburgh Campus, Fall Term 2014	.40
Headcount Enrollment by Age, Level, and Status, Regional Campuses, Fall Term 2014	.41
Headcount Enrollment by Pennsylvania County, Fall Term 2014	.42
Headcount Enrollment by Pennsylvania County, Total University, Fall Term 2014	.43
Headcount Enrollment by State or U.S. Territory, Fall Term 2014	.44
Headcount Enrollment by State or U.S. Territory, Total University, Fall Term 2014	.45
Headcount Enrollment by International Students by Country of Origin, Fall Term 2014	.46

### DEGREE AND CERTIFICATE PROGRAMS

Degree and Certificate Programs Offered by School and Degree and Certificate Type, Fall Term 2014	49
Number of Degree Programs Offered by Degree Category and Degree Type, Pittsburgh Campus, Regional Campuses, and University Total, Fall Term 2014	
Number of Degree Programs Offered by Degree Category and School, Pittsburgh Campus, Regional Campuses, and University Total, Fall Term 2014	61
Degrees and Certificates Awarded by Campus and Degree/Certificate Category, Fiscal Year 2010 to 2014	62
Degrees and Certificates Awarded by Degree/Certificate Category and Campus, Fiscal Year 2010 to 2014	63
Degrees and Certificates Awarded by Degree/Certificate Category and School/Campus, Fiscal Year 2010 to 2014	64
Degrees and Certificates Awarded by School/Campus and Degree/Certificate Category, Fiscal Year 2010 to 2014	66

### FACULTY AND STAFF INFORMATION

Full-Time and Part-Time Employees by School and Employee Type, Fall Term 2014	70
Full-Time Employees by Ethnicity and Gender, Fall Term 2014	71
Selected Characteristics of Full-Time Employees, Total University, Fall Term 2014	73
Full-Time Faculty by School and Academic Rank, Fall Term 2014	74
Average Salary of Full-Time Instructional Faculty by Academic Rank, Pittsburgh Campus, Fall Term 2010-2014	75
Full-Time Faculty by School and Highest Earned Degree, Fall Term 2014	76
Full-Time Faculty by School and Tenure Status, Fall Term 2014	77
Research Associates, Postdoctoral Associates, and Postdoctoral Scholars, Fall Term 2014	78

### FINANCIAL INFORMATION

Consolidated Statements of Activities, Fiscal Year 2013 to 2015	80
Distribution of the Budget, Total University, Fiscal Year 2015	82



# TABLE OF CONTENTS

### FINANCIAL INFORMATION (continued)

Undergraduate Full-Time Two-Term Tuition Rates by Pennsylvania and Out-of-State Residency, Pittsburgh Campus Schools and Regional Campuses, Academic Year 2010-11 to 2014-15	83
Undergraduate Part-Time Per Credit Tuition Rates by Pennsylvania and Out-of-State Residency, Pittsburgh Campus Schools and Regional Campuses, Academic Year 2010-11 to 2014-15	
Graduate and Doctorate-Professional Practice Full-Time Two-Term Tuition Rates by Pennsylvania and Out-of-State Residency, Pittsburgh Campus Schools, Academic Year 2010-11 to 2014-15	85
Graduate Part-Time Per Credit Tuition Rates by Pennsylvania and Out-of-State Residency, Pittsburgh Campus Schools, Academic Year 2010-11 to 2014-15	87

### RESEARCH INFORMATION

Sponsored Research and Other Sponsored Programs Expenses by School and Other Area or Program, Fiscal Year 2014	}
Sponsored Research and Other Sponsored Programs, Expenses by Sponsor, Fiscal Year 201490	)
Centers, Institutes, Laboratories, and Clinics, 2014-15	I

### LIBRARY COLLECTIONS AND SERVICES

Library Collections, University Library System, Health Sciences Library System, Law Library and University Total, Fiscal Year 2013 and 2014
Library Services, University Library System, Health Sciences Library System, Law Library and University Total, Fiscal Year 2013 and 2014

### INSTITUTIONAL ADVANCEMENT

Voluntary Support by Source of Giving, Fiscal Year 2010-2014	100
Voluntary Support by Support Category, Fiscal Year 2014	101
Alumni Residing in Pennsylvania by County, 2014	102
Alumni Residing in the United States by State or Territory, 2014	103







# **MISSION STATEMENT**

The University of Pittsburgh, founded in 1787, is one of the oldest institutions of higher education in the United States. As one of the nation's distinguished comprehensive universities, the resources of the University constitute an invaluable asset for the intellectual, economic, and social enrichment of Pennsylvania, while the international prestige of the University enhances the image of Pennsylvania throughout the world.

The University's mission is to:

- provide high-quality undergraduate programs in the arts and sciences and professional fields, with emphasis upon those of special benefit to the citizens of Pennsylvania;
- offer superior graduate programs in the arts and sciences and the professions that respond to the needs of Pennsylvania, as well as to the broader needs of the nation and the world;
- engage in research, artistic, and scholarly activities that advance learning through the extension of the frontiers of knowledge and creative endeavor;
- cooperate with industrial and governmental institutions to transfer knowledge in science, technology, and health care;
- offer continuing education programs adapted to the personal enrichment, professional upgrading, and career advancement interests and needs of adult Pennsylvanians; and
- make available to local communities and public agencies the expertise of the University in ways that are consistent with the primary teaching and research functions and contribute to social, intellectual, and economic development in the Commonwealth, the nation, and the world.

The trustees, faculty, staff, students, and administration of the University are dedicated to accomplishing this mission, to which they pledge their individual and collective efforts, determined that the University shall continue to be counted among the prominent institutions of higher education throughout the world.



# **GUIDE TO FACT BOOK DEFINITIONS**

For the most part, universities share in the terminology used to describe enrollment, employment, and indeed, all other facets of a university's activities. However, there are nuances that are peculiar to each. The definitions that are presented here reflect the taxonomy used by the University of Pittsburgh, and as such are referenced here in the *Fact Book*.

### Academic Rank

A categorization which includes: Professor, Associate Professor, Assistant Professor, Instructor, Lecturer, and Other, with that last category used for faculty who are Librarians, Scholars, and Teachers.

### Academic Year

This is the year that begins on September 1 and then ends on August 31. Comprising this twelve-month period is the Fall Term, which runs from late August to December; the Spring Term, which runs from January to April; and the Summer Term, which runs from May to August. Summer Sessions run concurrently with the Summer Term.

### Campus

This is one of the five geographic locations of the University of Pittsburgh. In addition to the Pittsburgh Campus, the regional campuses of the University are located in: Johnstown, Greensburg, Titusville, and Bradford.

### Certificate Category

There are various types of certificates that are awarded at the completion of specific academic programs. As such, the certificate designation is based upon the level of the academic program. The first order of specificity is Undergraduate Certificate versus Graduate Certificate. Then within each, provision is made for further levels of detail, as follows: Undergraduate Certificates are specifically designated in the Fact Book as CERT; Graduate Certificates as: ADVCT, ADVCTD, ADVCTD, ADVCTG, and ADVCTP.

### Certificate Program

An academic program whose completion is recognized by conferring upon the student an award referred to as a certificate.

### Degree Category

A degree classification which includes: Associate, Baccalaureate, Master's, Doctorate-Research/Scholarship, and Doctorate-Professional Practice.

### **Degree Program**

An academic program whose completion is recognized by conferring upon the student an award referred to as a degree.

### Degree Type

A specific degree within a degree category, for example: BA, MA, PhD, MD, and so on.

### Fiscal Year

The year begins on July 1 and then ends on June 30.

### Full-Time Equivalent (FTE) Enrollment

A calculated number derived by adding the number of full-time students to 40 percent of the number of part-time students.

### Instructional Faculty

University faculty associated with teaching activities, as defined by the American Association of University Professors.



# GUIDE TO FACT BOOK DEFINITIONS (continued)

### Level

### Graduate Students

Those students enrolled in programs leading to a graduate degree or certificate. Also included are those students who are enrolled for graduate coursework but who are not seeking a graduate degree or certificate.

### Graduate Students (continued)

Doctoral students are enrolled in programs that are classified as follows:

### Doctorate-Professional Practice

These degree programs are the professional degree programs of the School of Medicine (MD), the School of Dental Medicine (DMD), the School of Pharmacy (PharmD), the School of Law (JD), the School of Nursing (DNP), and the School of Health and Rehabilitation Sciences (AUD, DPT, CSCD)

### Doctorate-Research/Scholarship

Degree programs in this classification are all doctoral degree programs other than those identified as Doctorate-Professional Practice.

### Undergraduate Students

Those students enrolled in programs leading to an undergraduate degree or certificate. Also included are students enrolled for undergraduate coursework but who are not seeking an undergraduate degree or certificate.

### Postdoctoral Associate

This is a transitional position and is viewed as preparatory for an academic and or research career. Individuals in this classification are considered employees of the University.

### Postdoctoral Scholar

This is a transitional position and is viewed as preparatory for an academic and or research career. Individuals in this position are paid from a University grant that prohibits the individual from being considered an employee, or are paid from a grant whose funding source does not permit collection of a fringe rate, or are being paid a stipend by an agency outside the University.

### Race

### For Faculty and Staff

The U.S. Department of Labor classification wherein an individual's race is reported in terms of the following: Black or African American, American Indian or Alaskan Native, Asian, Native Hawaiian or Other Pacific Islander, Hispanic or Latino, White, and Two or More Races.

### For Students

The U. S. Department of Education's classification taxonomy wherein an individual's race is reported in terms of the following: International, Black or African American, American Indian or Alaskan Native, Asian, Native Hawaiian or Other Pacific Islander, Hispanic or Latino, White, and Two or More Races.

### **Research Associate**

This is an appointment that involves substantially full-time research or scholarship, is renewable, and is not viewed as preparation for another position. These Individuals are considered employees of the University.

### School

This is an academic unit that is responsible for the administration of the institution's academic programs.



# **GUIDE TO FACT BOOK DEFINITIONS (continued)**

### <u>Status</u>

### Full-time students

Undergraduate students registered for 12 or more credits in a term. Graduate students and first professional students registered for 9 or more credits in a term.

### Part-time students

Undergraduate students registered for fewer than 12 credits in a term. Graduate students and first professional students registered for fewer than 9 credits in a term.

### <u>Tenure</u>

A status accorded to those members of the University's faculty who have demonstrated high ability and achievement in their dedication to the growth of human knowledge.



# SPECIALIZED ACCREDITATIONS BY SCHOOL, PROGRAM, AND ACCREDITING AGENCY

The University of Pittsburgh is institutionally accredited by the Middle States Association of Colleges and Schools, Commission on Higher Education. The following table lists, by school and program, specialized accreditations.

School and Program	Accrediting Agency	
Dietrich School of Arts and Sciences		
Baccalaureate degree program in Chemistry	American Chemical Society	
Doctoral program in Clinical Psychology	American Psychological Association, Committee on Accreditation	
Baccalaureate degree program in Computer Engineering	Accreditation Board for Engineering and Technology, Inc.	
Baccalaureate, master's, and doctoral degree programs in Theatre	ArtsNational Association of Schools of Theatre	
English Language Institute	Commission on English Language Accreditation	

### Katz Graduate School of Business and College of **Business Administration**

Baccalaureate and master's degree programs in <b>Business</b>	American Assembly of Collegiate Schools of Business International: Association to Advance Collegiate Schools of Business
Master's degree program in Business	National Association of Master's of Business Administration

### School of Education

Falk School	Pennsylvania Association of Independent Schools
Teacher certification programs in Orientation and Mobility (for Visually Impaired) and Teacher of the Visually Impaired	Association for Education and Rehabilitation
Applied Behavior Analysis Program: Board Certified Behavior Analyst Certification Program	Behavior Analyst Certification Board
Early Childhood Education Program, Education of Students with Mental and Physical Disabilities Certification Program, K-12 Principal Certification Program, Master of Arts in Teaching Program, Primary Plus: PreK-4 Teacher Certification Program, Reading Specialist Certification Program, Special Education Program, Superintendent's Letter of Eligibility Certification Program, Supervisor of Curriculum and Instruction Certification Program, and the Supervisor of Special Education Certification Program	Pennsylvania Department of Education



# SPECIALIZED ACCREDITATIONS BY SCHOOL, PROGRAM, AND ACCREDITING AGENCY (continued)

	Accrediting Agency
Swanson School of Engineering	
Baccalaureate degree programs in Bioengineering, Chemical Engine Civil Engineering, Computer Engineering, Cooperative Engineering Education Program (excluding Engineering Physics within this prograr Electrical Engineering, Engineering Physics, Engineering Science, Industrial Engineering, Materials Science and Engineering, Mechar Engineering, and Metallurgical Engineering	n), Accreditation Board for Engineering
School of Law	
First professional degree program in Law	American Bar Association, Council of the Section 
Graduate School of Public and International Affairs	
Master's degree programs in International Development, Public Administration, and Public and International Affairs	Network of Schools of Public Policy, Affairs, and AdministrationCommission on Peer Review and Accreditation
School of Social Work	
School of Social Work Baccalaureate and master's degree programs in Social Work	Council on Social Work Education, Commission on Accreditation
	Council on Social Work Education, Commission on Accreditation
Baccalaureate and master's degree programs in <b>Social Work</b>	· · · · · · · · · · · · · · · · · · ·
Baccalaureate and master's degree programs in Social Work	American Library Association, Committee on Accreditation Pennsylvania Department of Education (conducted
Baccalaureate and master's degree programs in Social Work School of Information Sciences Master's degree program in Library and Information Science	American Library Association, Committee on Accreditation Pennsylvania Department of Education (conducted



# SPECIALIZED ACCREDITATIONS BY SCHOOL, PROGRAM, AND ACCREDITING AGENCY (continued)

School and Program Accrediting Agen	
School of Nursing	
Baccalaureate, master's, and doctoral (research/scholarship and professional practice) degree programs in <b>Nursing</b>	Commission on Collegiate Nursing Education
Master's degree program in Nurse Anesthesia	American Association of Nurse Anesthetists, Council on Accreditation of Nurse Anesthesia Education Programs
Continuing education programs in Nursing	American Nurses Credentialing Center Pennsylvania State Nurses Association
School Nurse certification program	Pennsylvania Department of Education
School of Pharmacy	
Doctoral-professional practice degree program in Pharmacy	Accreditation Council for Pharmacy Education
Graduate School of Public Health	
All master's and doctoral degree programs in Public Health	Council on Education for Public Health
Master's degree program in Genetic Counseling	American Board of Genetic Counseling
Master's degree program in Health Administration	Commission on Accreditation of Healthcare Management Education
School of Medicine	
Doctoral-professional practice degree program in Medicine	Liaison Committee on Medical Education of the Council on Medical Education of the American Medical Association and the Association of American Medical Colleges
School of Health and Rehabilitation Sciences	
Baccalaureate degree program in Athletic Training	Commission on Accreditation of Athletic Training Education
Baccalaureate degree program in Nutrition and Dietetics and Coordinated Master in Nutrition and Dietetics	Academy of Nutrition and Dietetics, Accreditation Council for Education in Nutrition and Dietetics
Programs in Educational Certification in Speech/Language Impaired in <b>Communication Science and Disorders</b>	Pennsylvania Department of Education (conducted through the University's School of Education)
Baccalaureate degree program in Emergency Medicine	Commission on Accreditation of Allied Health Information, Committee on Accreditation for the Emergency Medical Services Professionals



# SPECIALIZED ACCREDITATIONS BY SCHOOL, PROGRAM, AND ACCREDITING AGENCY (continued)

School and Program	Accrediting Agency
School of Health and Rehabilitation Sciences (continued) Baccalaureate degree program in Health Information Management	Commission on Accreditation for Health Informatics
Master's degree program in Occupational Therapy	American Occupational Therapy Association, Accreditation 
Doctoral-professional practice degree program in Physical Therapy	Commission on Accreditation in Physical Therapy Education
Master's degree program in Rehabilitation Counseling	Council on Rehabilitation Education
Master's degree program in Speech-Language Pathology and doctoral- professional practice degree program in Audiology	Council on Academic Accreditation in Audiology and Speech-Language Pathology
Master's degree program in Physician Assistant Studies	Accreditation Review Commission on Education for the Physician Assistant, Inc.
National Master's degree program in Prosthetics and Orthotics	Commission on Orthotics and Prosthetics Education, through the Commission on Accreditation of Allied Health Programs

### Johnstown

Baccalaureate degree programs in Civil Engineering Technology, Electrical Engineering Technology, and Mechanical Engineering Technology	Technology Accreditation Commission of the Accreditation Board for Engineering and Technology, Inc.
Teacher certification programs in Early Childhood, Middle Level, and Secondary Education	Pennsylvania Department of Education
Associate degree program in Surgical Technology	Commission on Accreditation of Allied Health Education Programs
School Nurse certification program	Pennsylvania Department of Education
Baccalaureate degree program in Nursing	Commission on Collegiate Nursing Education
Associate degree program in Respiratory Care	Commission on Accreditation of Respiratory Care

### Greensburg

Teacher certification programs in Early Childhood Education and Secondary Education......Pennsylvania Department of Education

### Titusville

Associate degree program for the Physical Therapist Assistant ...... Commission on Accreditation in Physical Therapy Education



# SPECIALIZED ACCREDITATIONS BY SCHOOL, PROGRAM, AND ACCREDITING AGENCY (continued)

# School and Program Accrediting Agency Bradford Associate and baccalaureate degree programs in Nursing Baccalaureate degree program in Athletic Training Accreditation Commission for Education in Nursing Baccalaureate degree program in Athletic Training Commission on Accreditation of Athletic Training Education Baccalaureate degree program in Health and Physical Education (K-12) Pennsylvania Department of Education Teacher certification programs in Early Level (Pre K-4) Pennsylvania Department of Education (conducted through the University's School of Education)

### University Counseling Center

Program in **Counseling** ...... International Association of Counseling Services
Doctoral internship program in **Psychology**.......American Psychological Association, Committee on Accreditation

### Western Psychiatric Institute and Clinic

Clinical Psychology internship training program ......American Psychological Association, Committee on Accreditation

Source: Office of the Provost, July 2014.



# MEMBER INSTITUTIONS OF THE ASSOCIATION OF AMERICAN UNIVERSITIES

The University of Pittsburgh is a member of the Association of American Universities (AAU), a prestigious organization of 62 preeminent doctorate-granting research institutions in the United States and Canada. The University identifies the AAU as an appropriate peer group for statistical and policy comparisons. The following table provides an alphabetical listing of the 36 public and 26 private universities that comprise the membership of the organization. The table also indicates the state or country in which each institution is located (the abbreviation CN denotes the two Canadian schools), along with the year of admission to the AAU.

### AAU Member Institutions: Public

University of Arizona......1985

Georgia Institute of Technology	GA2010
Indiana University	1909
Iowa State University	IA1958
McGill University	CN1926
Michigan State University	MI1964
Ohio State University	0H1916
Pennsylvania State University	PA1958
Purdue University	1958
Rutgers, The State University of New Jersey	NJ1989
Stony Brook University - SUNY <sup>1</sup>	NY2001
Texas A&M University	TX2001
University at Buffalo - SUNY <sup>1</sup>	NY1989

		0
University of California, Berkeley	CA1900	U
University of California, Davis	CA1996	U
University of California, Irvine	CA1996	U
University of California, Los Angeles	CA1974	U
University of California, San Diego	CA1982	U
University of California, Santa Barbara	CA1995	U
University of Colorado	CO1966	U
University of Florida	FL1985	U
University of Illinois	IL1908	U
University of Iowa	IA1909	U
University of Kansas	KS1909	U

University of Maryland	MD	1969
University of Michigan	MI	1900
University of Minnesota	MN	1908
University of Missouri	MO	1908
University of North Carolina	NC	1922
University of Oregon	OR	1969
University of Pittsburgh	PA	1974
University of Texas	.TX	1929
University of Toronto	CN	1926
University of Virginia	.VA	1904
University of Washington	WA	1950
University of Wisconsin	WI	1900

### AAU Member Institutions: Private

Boston University	MA	. 2012
Brandeis University	MA	. 1985
Brown University	RI	. 1933
California Institute of Technology	CA	. 1934
Carnegie Mellon University	PA	. 1982
Case Western Reserve University	OH	. 1969
Columbia University	NY	. 1900
Cornell University	NY	. 1900
Duke University	NC	. 1938

Emory University	GA 1995
Harvard University	MA 1900
Johns Hopkins University	MD 1900
Massachusetts Institute of Technology	MA 1934
New York University	NY 1950
Northwestern University	IL 1917
Princeton University	NJ 1900
Rice University	TX 1985
Stanford University	CA 1900

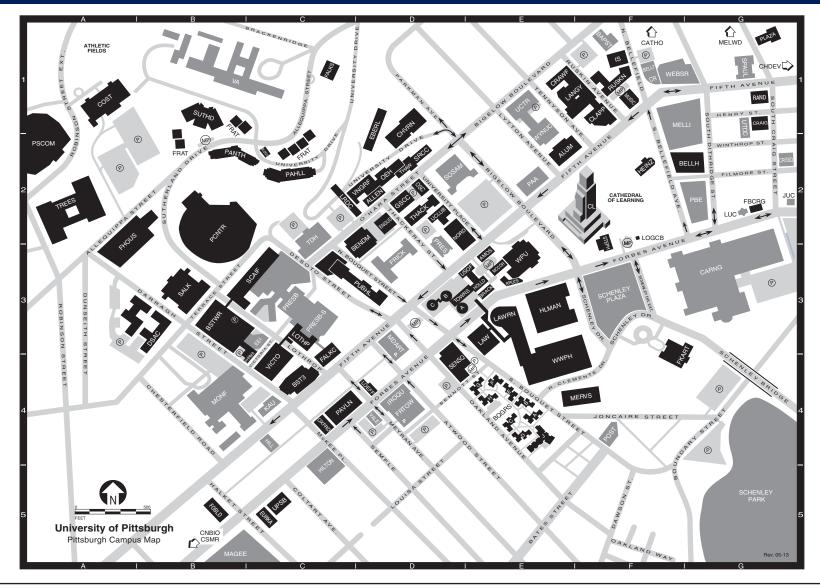
Tulane University	LA	1958
University of Chicago	IL	1900
University of Pennsylvania	PA	1900
University of Rochester	NY	1941
University of Southern California	CA	1969
Vanderbilt University	TN	1950
Washington University	MO	1923
Yale University	CT	1900

<sup>1</sup>State University of New York.



# FACT BOOK 2015

# PITTSBURGH CAMPUS MAP



# FACT BOOK 2015



# **GENERAL INFORMATION**

# PITTSBURGH CAMPUS MAP (continued)

	Allen Hall		D2
	Alumni Hall	ALUM	E2
	(Office of Admissions and Financial		
	Àid, Office of Alumni Relations)		
	Amos Hall (residence hall)	AMOS	E3
	<b>BAPST</b> (map abbreviation for First Baptist Church)		
•	Barco Law Building	Ι Δ\//	E3
	Bellefield Hall		G2
	Bellefield Presbyterian Church		D3
	Bellefield Towers		F1
•	Benedum Hall	. BENDIVI	D3
	Thomas E. Starzl Biomedical		
	Science Tower (Tower 1) and		
	Biomedical Science Tower 2	BSTWR	B3
	Biomedical Science Tower 3	BST3	C4
	Bouquet Gardens	BQGRS	E4
	(residence halls A–J)		
	Brackenridge Hall (residence hall,	BRACK	E3
	The Pitt Shop, Parking Office)		
	Bruce Hall (residence hall)	BRUCE	E3
	Building 5		C2
_	Carnegie Library of Pittsburgh,	DEDUJ	02
•	Carnegie Museums of Pittsburgh	CADNC	G3
_	Carriegie Museums of Philsburgh	CARING	
•	Cathedral of Learning	UL	F2
	CATHO (map abbreviation for Ryan Catholic Newma	n Center)	
	Center for Bioengineering off map	CNBIO	Β4
	Center for Sports Medicine	CSMR	Β4
	and Rehabilitation off map		
	Charles L. Cost Sports Center	COST	A1
	CHDEV (map abbreviation for University Child		
	Development Center)		
	Chevron Science Center	CHVRN	D1
	Clapp Hall	CI APP	F1
	Community of Reconciliation Building	CB	F1
	Craig Hall	CRAIG	Gi
	Craig Square		G2
	Crawford Hall		E1
			A3
_	Darragh Street Apartment Complex	DSAU	
•	Eberly Hall	EBERL	D1
	Engineering Auditorium	ENGUD	D2
	Eureka Building		C5
	Eye and Ear Institute		C3
	Falk Medical Building		C3
	Falk School		C1
	First Baptist Church	BAPST	F1
	(United Campus Ministry)		
	Fitzgerald Field House	FHOUS	A2
	Forbes Craig Apartments		G2
	Forbes Oakland Building	FORID	B5
	Forbes Pavilion		C4
	(Forbes Hall [residence hall]; Integrated Security D	FAVLIN	- 64 4.
	Courses nall [residence nall], integrated Security L	veparunen	ι,
	Department of Parking, Transportation, and Servic	es)	


	Forbes Tower	FRTOW	D4
	Fraternity Housing Complex	FRAT B1	, C2
٠	Frick Fine Arts Building	FKART	F3
	Gardner Steel Conference Center	GSCC	D2
	Heinz Memorial Chapel		F2
	Hill Building	HILL	C4
٠	Hillman Library		E3
	Hilton Garden Inn	HILTON	C4
	Holland Hall (residence hall)	HOLLD	E3
٠	Information Sciences Building		F1
	Iroquois Building	IROQU	D4
	Jewish University Center	JUC	G2
	Kaufmann Medical Building	KAU	C4
٠	Langley Hall	LANGY	E1
	LAW (map abbreviation for Barco Law Building)		_
	Lawrence Hall	LAWRN	E3
	Learning Research and		
	Development Center		C2
	Litchfield Towers	TOWRS	D3
	(residence halls A, B, C)		
	Loeffler Building		D4
	Log Cabin		F2
	Lothrop Hall (residence hall)	LOTHP	C3
	Lutheran University Center		G2
	Magee-Womens Hospital		B5
	Mark A. Nordenberg Hall	NORD	D3
	(Student Health Service)	MOOOD	го
	McCormick Hall (residence hall) Medical Arts Building		E3
			D3 F1
	Mellon Institute		ГІ
	Melwood Maintenance Building		
	off map	MELWD	G1
	Mervis Hall		F4
	UPMC Montefiore		B4
	Music Building		F1
	O'Hara Student Center		D2
•	Old Engineering Hall		D2
	Oxford Building (3501 Forbes Avenue)	OXERD	C4
	Panther Hall (residence hall)	PANTH	B2
	Park Plaza	PLAZA	G1
	Parkvale Building	VALE	D4
	<b>PAVLN</b> (map abbreviation for Forbes Pavilion)		
	Pennsylvania Hall (residence hall)	PAHLL	C2
	The John M. and Gertrude E.		
	Petersen Events Center		B2
	Petersen Sports Complex		A2
	Pharmacy Administration		C3
	Pittsburgh Athletic Association	PAA	E2
	Pittsburgh Board of Education	PBE	G2
	Pittsburgh Science and Technology Academy	FRICK	D3
	Post Office (Oakland Branch)	POST	F4

PRES (map abbreviation for Bellefield Presbyterian Church)	_
UPMC PresbyterianPRESB	C3
UPMC Presbyterian South Tower PRESB-S	C3
Public HealthPUBHL	D3
(Crabtree and Parran Halls)	
Rand Building	G1
Ruskin Hall	F1
Ryan Catholic Newman Center CATHO	F1
(The Oratory) off map	
St. Paul Cathedral	G1
Salk Hall	B3
Scaife Hall     SCAIF	C3
Schenley Park	G4
Schenley Plaza	F3
Sennott Square	D4
Soldiers & Sailors Memorial Hall & Museum SOSAM	D2
Space Research Coordination Center	D2
Stephen Foster MemorialSTEPH	F2
Sutherland Hall (residence hall)	B1
• Thackeray Hall (registration)	D2
Thackeray hall (registration)	D2
The University Store on FifthUSOF	E3
(Copy Cat)	LJ
• Thomas Detre Hall of the Western	
Psychiatric Institute and Clinic	C2
TOWRS (map abbreviation for Litchfield Towers)	02
<b>Trees Hall</b> (athletic facilities)TREES	A2
University Center (UPMC)UCTR	F1
University Child Development Center	L 1
off map CHDEV	G1
University Club	D2
University Public Safety BuildingUPSB	C5
University Technology	00
Development Center	G1
VA Pittsburgh Healthcare System—	ui
University Drive Division	B1
VALE (map abbreviation for Parkvale Building)	ы
Van de Graaff Building	D2
Victoria Building	C4
Webster HallWEBSR	F1
Webster Hall	F4
Western Psychiatric Institute and Clinic	L-1
(see Thomas Detre Hall)	
William Pitt Union	E3
Wyndham Pittsburgh University Center WYNUC	F1
Parking     Ibrary in Building	
MP Metered Parking	
E Handicap Parking available in University parking lots.	



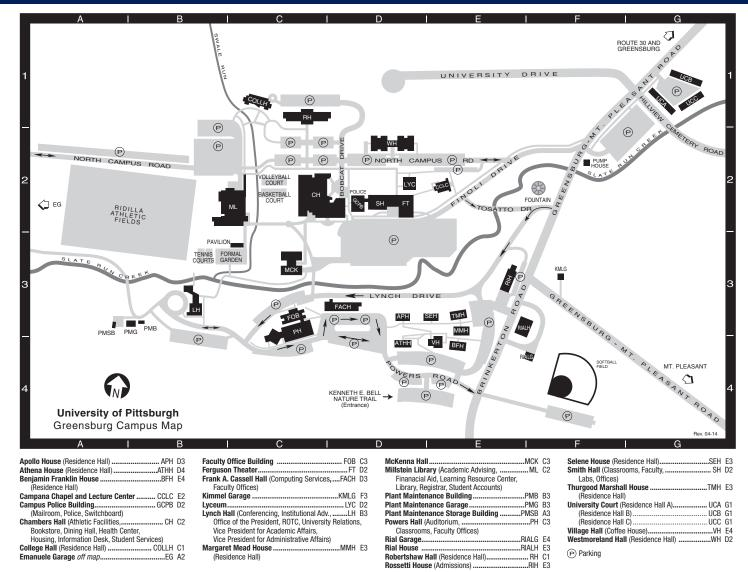
# FACT BOOK 2015

# JOHNSTOWN CAMPUS MAP





# **GREENSBURG CAMPUS MAP**





# TITUSVILLE CAMPUS MAP

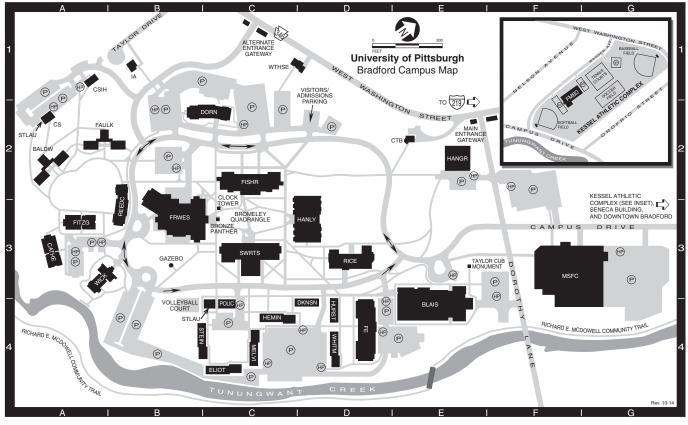


and labs, faculty offices, computer lab,

Henne Auditorium)



# **BRADFORD CAMPUS MAP**



Admissions and Financial Aid Offices		Facilities Management Building (see inset) FMBD	F1	Residence Halls		Willa Cather House CATHE A3
Admissions located in Hanley Library HANLY	D3	Frame-Westerberg Commons FRWES	B3	Emily Dickinson HouseDKNSN	D4	William Faulkner House FAULK A2
Financial Aid located in Hangar Building. HANGR	E2	(Student Union, Book Store,		Ernest Hemingway HouseHEMIN	C4	Zora Neale Hurston HouseHURST D4
Blaisdell Hall (Communication Arts, Fine Arts) BLAIS	E4	Student Affairs, Dining Halls)		F. Scott Fitzgerald House FITZG	A3	Seneca Building (off map)SNECA G3
Campus Police BuildingPOLIC	C4	Hangar Building (Business Affairs, HANGR	E2	Gertrude Stein House STEIN	B4	Student Laundry BuildingSTLAU A2,
Ceramic StudioCS	A2	Financial Aid, Registration, Student Accounts)		Herman Melville House MELVI	C4	C4
Control Tower BuildingCTB	E2	Hanley Library (Library, President's Office, HANLY	D3	Howard L. Fesenmyer House FE	D4	Swarts Hall (Humanities, SWRTS C3
(Human Resources, Payroll)		Institutional Advancement, Admissions,		James Baldwin HouseBALDW	A2	Social Sciences, Nursing)
Crime Scene Investigation (CSI) House CSIH	A1	Communications and Marketing)		Lester and Barbara Rice House RICE	D3	White House (Science in Motion program) WTHSE C1
Richard E. and Ruth McDowell		Harriett B. Wick Chapel WICK	A3	Reed-Coit House REEDC	B3	P Parking (HP) Handicap Parking
Sport and Fitness Center MSFC	F3	International House IA	B1	Sarah B. Dorn House DORN	C2	P Parking HP Handicap Parking
Fisher Hall (Natural Sciences, Engineering, FISHR	C2	Kessel Athletic Complex (see inset)	F2	T. S. Eliot House ELIOT	C4	
Computer Center, Rice Auditorium)				Walt Whitman House WHITM	D4	







# University of Pittsburgh Membership of the Board of Trustees 2014-2015

Stephen R. Tritch, Chairperson Eva Tansky Blum, Chairperson-Elect Morgan K. O'Brien, Vice Chairperson Patrick Gallagher, Chancellor and Chief Executive Officer, Member Ex Officio (voting)

Term Trustees						
2011-2015	2012-2016	2013-2017	2014-2018			
Robert G. Lovett	Eva Tansky Blum	Suzanne W. Broadhurst	Mary Ellen Callahan			
Martha Hartle Munsch	Catherine D. DeAngelis	Ira J. Gumberg	Terrence P. Laughlin			
William E. Strickland Jr.	Brian Generalovich	Dawne S. Hickton	Keith E. Schaefer			
Stephen R. Tritch	Marlee S. Myers	Thomas E. Richards	Sam S. Zacharias			
	Robert P. Randall					
	Speci	al Trustees				
2011-2015	2012-2016	2013-2017	2014-2018			
G. Nicholas Beckwith III	David C. Chavern	Deborah J. Gillotti	James P. Covert			
Craig A. Hartburg	Brenton L. Saunders	Roberta A. Luxbacher	Robert M. Hernandez			
Thomas M. Kurtz	Charles M. Steiner	Larry J. Merlo	John A. Swanson			
John H. Pelusi Jr.	Tracey T. Travis					
	Alum	ni Trustees				
2011-2015	2012-2016	2013-2017	2014-2018			
Michael A. Bryson	Jack D. Smith	Douglas M. Browning	Jane Bilewicz Allred			
		Bryant J. Salter	F. James McCarl III			
	Commony	wealth Trustees				
(G - Governor appointment; H - House appointment; S - Senate appointment)						
2010-2014	2011-2015	2012-2016	2013-2017			
John A. Maher III (H)	John A. Barbour (G)	Jay Costa Jr. (S)	Sy Holzer (G)			
Morgan K. O'Brien (G)	Herbert S. Shear (H)	Thomas O. Johnson III (H)	William K. Lieberman (S)			
John J. Verbanac (S)	Peter C. Varischetti (S)	Bradley J. Franc (G)	Thomas VanKirk (H)			
	Members Ex	Officio (non-voting)				
Tom Corbett, Governor of the Commonwealth of Pennsylvania Carolyn Dumaresq, Acting Secretary of Education of the Commonwealth of Pennsylvania Rich Fitzgerald, Allegheny County Executive William Peduto, Mayor of the City of Pittsburgh						
Emeritus Trustees						
Ruggero J. Aldisert	Herbert P. Douglas Jr.	A. Alice Kindling	Robert A. Paul			
J. David Barnes	Helen S. Faison	Paul E. Lego	James C. Roddey			
Steven C. Beering	D. Michael Fisher	George L. Miles Jr.	Farrell Rubenstein			
Thomas G. Bigley	E. Jeanne Gleason	Frank E. Mosier	Richard P. Simmons			
Frank V. Cahouet	J. Roger Glunt	Alfred L. Moyé	Burton M. Tansky			
John G. Conomikes	Henry L. Hillman	Thomas H. O'Brien	Dick Thornburgh			
George A. Davidson Jr.	Earl F. Hord	Anthony J. F. O'Reilly	Thomas J. Usher Edward P. Zemprelli			

Source: Office of the Secretary, November 2014.



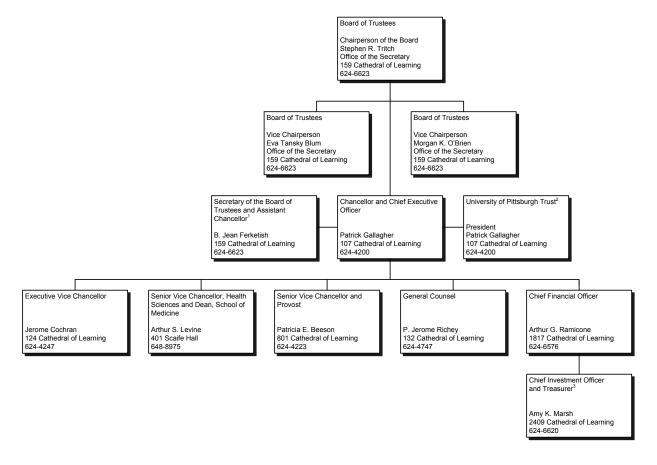
# Officers of the University of Pittsburgh 2014-2015

Steven R. Tritch	Chairperson of the Board of Trustees
Eva Tansky Blum	Chairperson-Elect of the Board of Trustees
Morgan K. O'Brien	Vice Chairperson of the Board of Trustees
Patrick Gallagher	Chancellor and Chief Executive Officer
Jerome Cochran	Executive Vice Chancellor
Patricia E. Beeson	Senior Vice Chancellor and Provost
Arthur S. Levine	
P. Jerome Richey	General Counsel
Arthur G. Ramicone	Chief Financial Officer
Amy K. Marsh	Chief Investment Officer and Treasurer
Susan M. Gilbert	Assistant Treasurer
Paul Lawrence	Assistant Treasurer
B. Jean Ferketish	Secretary of the Board of Trustees and Assistant Chancellor
Mary Lou Rosborough	Executive Associate Secretary of the Board of Trustees
Amy E. Service	Associate Secretary of the Board of Trustees

Source: Office of the Secretary, November 2014.



# UNIVERSITY OFFICERS



<sup>1</sup> Individuals who also serve as University Officers include: Mary Lou Rosborough, Executive Associate Secretary of the Board of Trustees and Amy Service, Associate Secretary of the Board of Trustees.

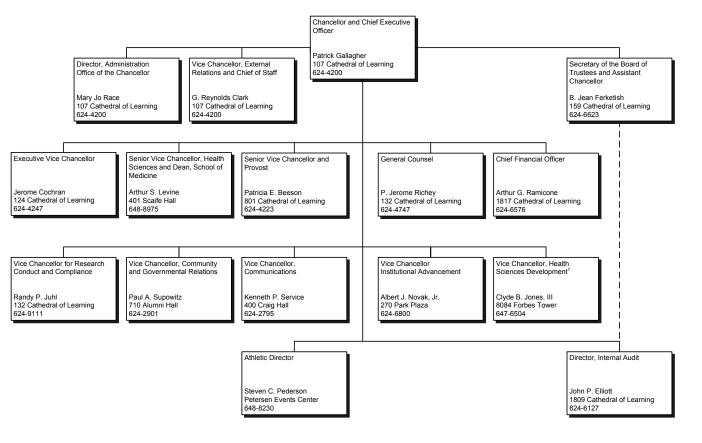
- <sup>2</sup> Independent corporation with its own Board of Directors.
- <sup>3</sup> Individuals who also serve as University officers include: Susan M. Gilbert, Assistant Treasurer and Paul Lawrence, Assistant Treasurer.

Note: All telephone numbers are in the 412 area code unless indicated otherwise.





# CHANCELLOR

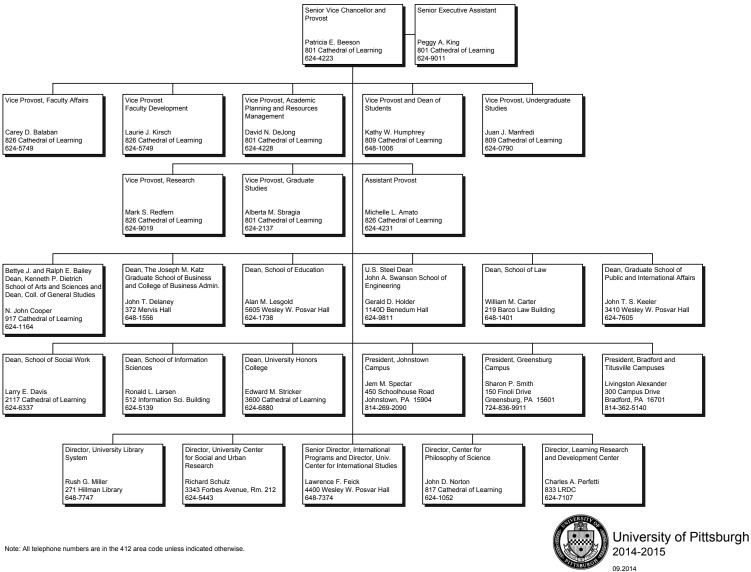




<sup>1</sup> Also serves as President, MHS Foundation and as Chief Development Officer, UPMC.

Note: All telephone numbers are in the 412 area code unless indicated otherwise.



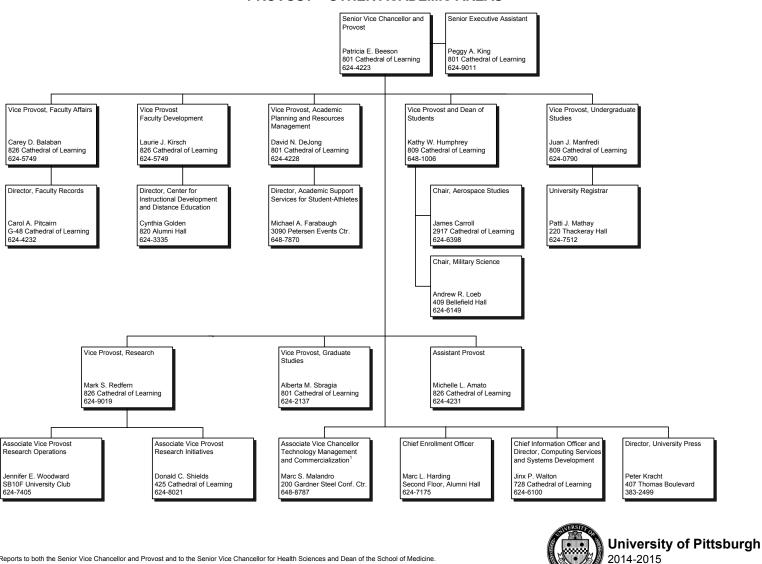


# PROVOST – DEANS/ DIRECTORS/ PRESIDENTS

# FACT BOOK 2015



# UNIVERSITY ORGANIZATION



# **PROVOST – OTHER ACADEMIC AREAS**

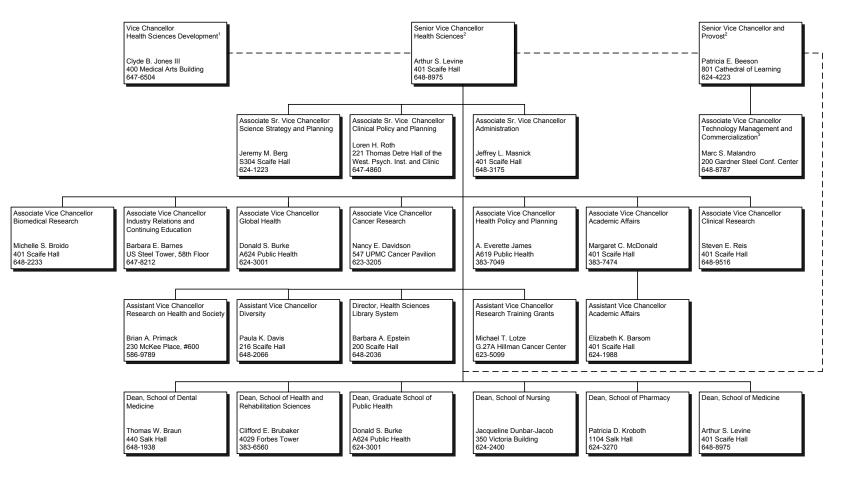
<sup>1</sup>Reports to both the Senior Vice Chancellor and Provost and to the Senior Vice Chancellor for Health Sciences and Dean of the School of Medicine.

Note: All telephone numbers are in the 412 area code unless indicated otherwise.

10.2014



## **HEALTH SCIENCES – DEANS AND VICE CHANCELLORS**



<sup>1</sup>Also serves as President, MHS Foundation and as Chief Development Officer, UPMC, <sup>2</sup> Faculty appointments and academic degree programs require the Provost's approval.

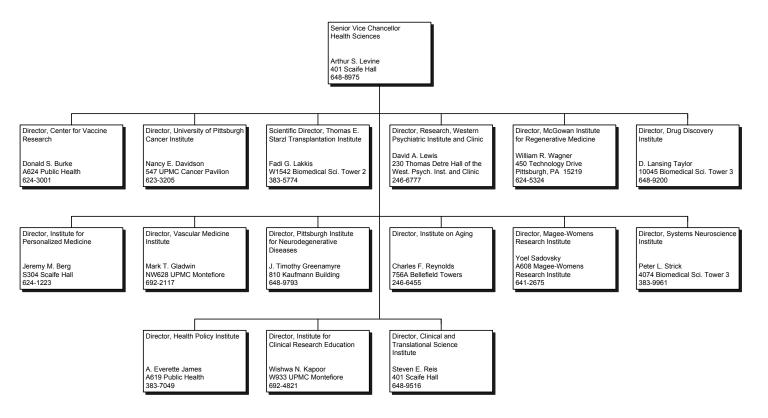
<sup>3</sup> Reports to both the Senior Vice Chancellor for Health Sciences and Dean of the School of Medicine and the Senior Vice Chancellor and Provost.

Note: All telephone numbers are in the 412 area code unless indicated otherwise





# HEALTH SCIENCES – INSTITUTE DIRECTORS





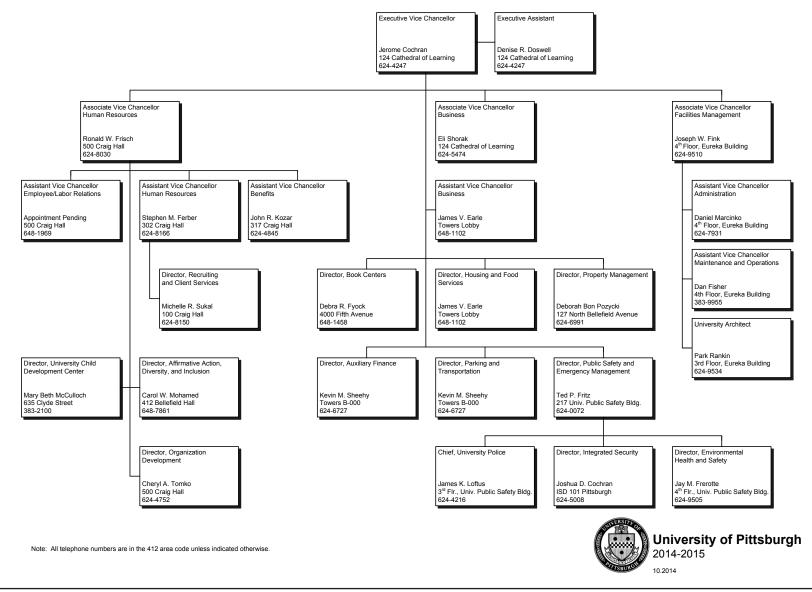
Note: All telephone numbers are in the 412 area code unless indicated otherwise.

# FACT BOOK 2015



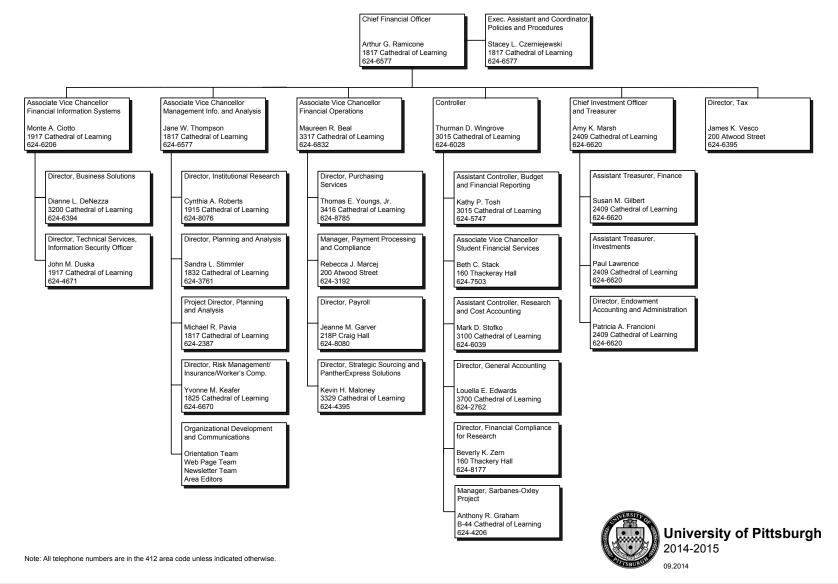
# **UNIVERSITY ORGANIZATION**

### **EXECUTIVE VICE CHANCELLOR**





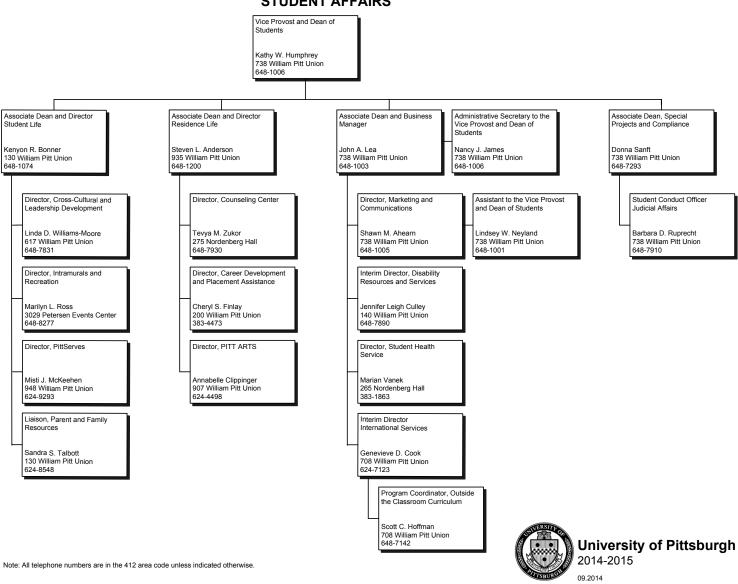




# FACT BOOK 2015



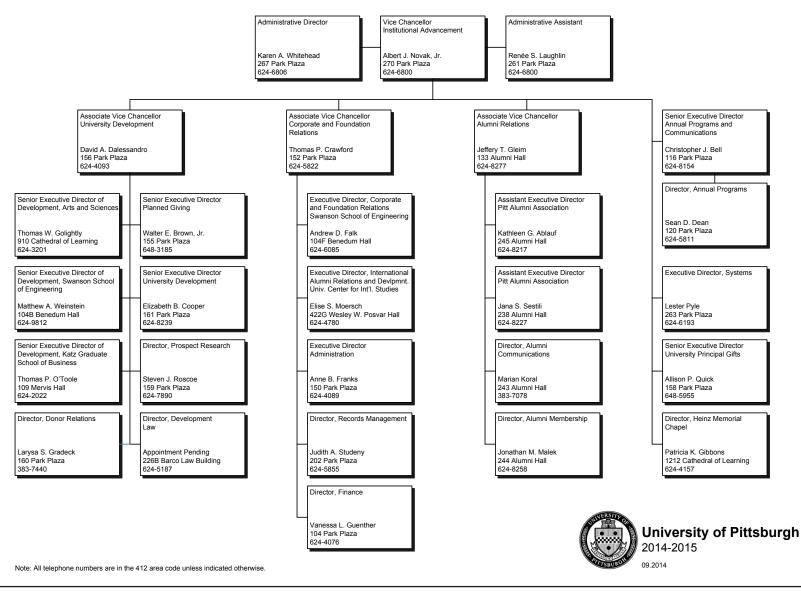
# UNIVERSITY ORGANIZATION



### STUDENT AFFAIRS

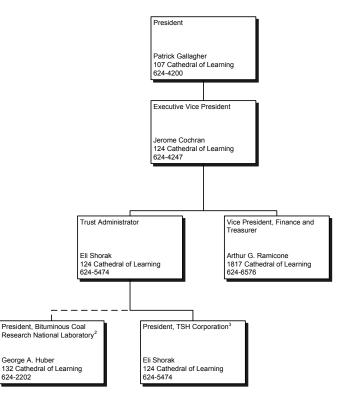


# INSTITUTIONAL ADVANCEMENT





# UNIVERSITY OF PITTSBURGH TRUST<sup>1</sup>



<sup>1</sup>Independent corporation with its own Board of Directors. <sup>2</sup>Affiliated corporation with its own Board of Directors. <sup>3</sup>Subsidiary corporation of the University of Pittsburgh Trust with its own Board of Directors. Formerly Pittsburgh Applied Research Corporation.

Note: All telephone numbers are in the 412 area code unless indicated otherwise.









# HEADCOUNT ENROLLMENT BY CAMPUS, SCHOOL, LEVEL, AND STATUS — FALL TERM 2014

		Undergraduate			G	Graduate			octorate sional Pr		Total	- All Le	evels
		Full- Time	Part- Time	Total	Full- Time	Part- Time	Total	Full- Time	Part- Time	Total	Full- Time	Part- Time	Total
Pittsburgh	Dietrich School of Arts and Sciences	10,429	388	10,817	1,368	70	1,438				11,797	458	12,255
Campus	College of General Studies	555	472	1,027							555	472	1,027
	Katz Graduate School of Business				391	470	861				391	470	861
	School of Education	194	19	213	488	442	930				682	461	1,143
	Swanson School of Engineering	2,749	49	2,798	709	279	988				3,458	328	3,786
	School of Law				18	13	31	525	3	528	543	16	559
	Graduate School of Public and International Affairs				324	68	392				324	68	392
	School of Social Work	87	12	99	408	171	579				495	183	678
	School of Information Sciences	116	34	150	340	143	483				456	177	633
	College of Business Administration	2,123	57	2,180							2,123	57	2,180
	School of Dental Medicine	68	4	72	53	2	55	324		324	445	6	451
	School of Nursing	581	12	593	155	109	264	84	105	189	820	226	1,046
	School of Pharmacy	178		178	75	4	79	267		267	520	4	524
	Graduate School of Public Health				438	175	613				438	175	613
	School of Medicine				250	119	369	613		613	863	119	982
	School of Health and Rehabilitation Sciences	614	16	630	576	61	637	182	18	200	1,372	95	1,467
	University Center for Social and Urban Research				1	19	20				1	19	20
	Total	17,694	1,063	18,757	5,594	2,145	7,739	1,995	126	2,121	25,283	3,334	28,617
Regional	Johnstown	2,787	82	2,869							2,787	82	2,869
Campuses	Greensburg	1,477	101	1,578							1,477	101	1,578
	Titusville	303	68	371							303	68	371
	Bradford	1,385	114	1,499							1,385	114	1,499
	Total	5,952	365	6,317							5,952	365	6,317
University 7	Total	23,646	1,428	25,074	5,594	2,145	7,739	1,995	126	2,121	31,235	3,699	34,934



# FTE ENROLLMENT BY CAMPUS, SCHOOL, AND LEVEL — FALL TERM 2014

		Undergraduate	Graduate	Doctorate - Professional Practice	Total - All Levels
Pittsburgh	Dietrich School of Arts and Sciences	10,584.2	1,396.0		11,980.2
Campus	College of General Studies	743.8			743.8
	Katz Graduate School of Business		579.0		579.0
	School of Education	201.6	664.8		866.4
	Swanson School of Engineering	2,768.6	820.6		3,589.2
	School of Law		23.2	526.2	549.4
	Graduate School of Public and International Affairs		351.2		351.2
	School of Social Work	91.8	476.4		568.2
	School of Information Sciences	129.6	397.2		526.8
	College of Business Administration	2,145.8			2,145.8
	School of Dental Medicine	69.6	53.8	324.0	447.4
	School of Nursing	585.8	198.6	126.0	910.4
	School of Pharmacy	178.0	76.6	267.0	521.6
	Graduate School of Public Health		508.0		508.0
	School of Medicine		297.6	613.0	910.6
	School of Health and Rehabilitation Sciences	620.4	600.4	189.2	1,410.0
	University Center for Social and Urban Research		8.6		8.6
	Total	18,119.2	6,452.0	2,045.4	26,616.6
Regional	Johnstown	2,819.8			2,819.8
Campuses	Greensburg	1,517.4			1,517.4
	Titusville	330.2			330.2
	Bradford	1,430.6			1,430.6
	Total	6,098.0			6,098.0
University 7	Total	24,217.2	6,452.0	2,045.4	32,714.6



# HEADCOUNT ENROLLMENT BY CAMPUS, LEVEL, AND SCHOOL — FALL TERM 2010-2014

			2010	2011	2012	2013	2014
Pittsburgh	Undergraduate	Dietrich School of Arts and Sciences	10,926	,	10,921	10,822	
Campus		College of General Studies	1,239	1,151	1,053	1,048	1,027
		School of Education	238	215	221	221	213
		Swanson School of Engineering	2,191	2,323	2,468	2,625	2,798
		School of Social Work	99	86	94	101	99
		School of Information Sciences	142	148	157	154	150
		College of Business Administration	2,075	2,027	2,032	2,155	2,180
		School of Dental Medicine	75	68	77	67	72
		School of Nursing	673	637	627	609	593
		School of Pharmacy	215	215	220	198	178
		School of Health and Rehabilitation Sciences	498	508	559	615	63
		Total	18,371	18,427	18,429	18,615	18,75
	Graduate	Dietrich School of Arts and Sciences	1,558	1,517	1,566	1,485	1,43
		Katz Graduate School of Business	901	915	913	849	86
		School of Education	1,196	1,138	1,047	970	93
		Swanson School of Engineering	814	862	936	981	98
		School of Law	26	40	32	31	3
		Graduate School of Public and International Affairs	453	417	420	399	39
		School of Social Work	622	561	582	571	57
		School of Information Sciences	659	573	542	531	48
		School of Dental Medicine	44	45	49	53	5
		School of Nursing	385	405	345	291	26
		School of Pharmacy	55	54	67	90	7
		Graduate School of Public Health	637	644	646	619	61
		School of Medicine	411	401	412	375	36
		School of Health and Rehabilitation Sciences	530	613	637	642	63
		University Center for Social and Urban Research	20	23	14	20	2
		Total	8,311	8,208	8,208	7,907	7,73
	Doctorate -	School of Law	748	708	680	592	52
	Professional	School of Dental Medicine	314	314	320	325	32
	Practice	School of Nursing	62	88	130	166	18
		School of Pharmacy	212	215	213	239	26
		School of Medicine	619	628	611	621	61
		School of Health and Rehabilitation Sciences	186	178	178	184	20
		Total	2,141	2,131	2,132	2,127	2,12
	Total		28,823	· · ·	28,769		
Regional	Undergraduate	Johnstown	2,965	2,957	2,932	2,840	2,86
Campuses		Greensburg	1,803	1,846	1,723	1,677	1,57
		Titusville	514	448	388	367	37
		Bradford	1,629	1,564	1,518	1,481	1,49
		Total	6,911	6,815	6,561	6,365	6,31
	Total		6,911	6,815	6,561	6,365	6,31
University 1			,	35,581	,	,	



#### FTE ENROLLMENT BY CAMPUS, LEVEL, AND SCHOOL — FALL TERM 2010-2014

			2010	2011	2012	2013	2014
Pittsburgh	Undergraduate	Dietrich School of Arts and Sciences	10,699.2	10,811.4	10,683.4	10,572.4	10,584.2
Campus		College of General Studies	835.8	788.6	714.0	738.4	743.
		School of Education	220.6	199.4	209.0	210.8	201.
		Swanson School of Engineering	2,170.0	2,297.8	2,437.4	2,596.2	2,768.
		School of Social Work	96.0	81.8	87.4	94.4	91.
		School of Information Sciences	118.6	122.8	136.0	133.6	129.
		College of Business Administration	2,040.2	1,985.6	1,999.6	2,117.2	2,145.
		School of Dental Medicine	73.2	66.8	74.6	67.0	69.
		School of Nursing	645.4	618.4	617.4	604.2	585.
		School of Pharmacy	214.4	214.4	220.0	198.0	178
		School of Health and Rehabilitation Sciences	484.8	495.4	546.4	603.6	620
		Total	17,598.2	17,682.4	17,725.2	17,935.8	18,119
	Graduate	Dietrich School of Arts and Sciences	1,484.8	1,461.8	1,501.8	1,442.4	1,396
		Katz Graduate School of Business	598.6	584.4	580.0	547.2	579
		School of Education	813.8	791.2	738.0	666.4	664
		Swanson School of Engineering	629.8	664.6	748.8	795.6	820
		School of Law	19.4	31.0	28.4	24.4	23
		Graduate School of Public and International Affairs	403.8	378.6	373.2	362.4	351
		School of Social Work	490.6	454.8	480.6	473.2	476
		School of Information Sciences	491.6	428.4	419.0	430.8	397
		School of Dental Medicine	43.4	44.4	47.8	51.2	53
		School of Nursing	256.0	278.4	241.2	207.0	198
		School of Pharmacy	53.2	51.6	64.0	86.4	76
		Graduate School of Public Health	503.8	513.2	526.0	500.2	508
		School of Medicine	347.4	333.2	340.0	310.2	297
		School of Health and Rehabilitation Sciences	484.4	570.4	599.8	600.6	600
		University Center for Social and Urban Research	8.0	9.2	6.2	8.6	8
		Total	6,628.6	6,595.2	6,694.8	6,506.6	6,452
	Doctorate -	School of Law	745.0	704.4	678.2	590.2	526
	Professional	School of Dental Medicine	314.0	314.0	320.0	325.0	324
	Practice	School of Nursing	29.0	40.6	68.8	107.2	126
		School of Pharmacy	212.0	215.0	213.0	238.4	267
		School of Medicine	619.0	628.0	611.0	621.0	613
		School of Health and Rehabilitation Sciences	177.6	170.8	173.8	176.8	189
		Total	2,096.6	2,072.8	2,064.8	2,058.6	2,045
	Total		26,323.4	26,350.4	26,484.8	26,501.0	26,616
Regional	Undergraduate	Johnstown	2,902.0	2,892.2	2,866.6	2,787.8	2,819
Campuses		Greensburg	1,725.0	1,753.6	1,652.8	1,609.2	1,517
		Titusville	470.8	410.8	343.0	325.0	330
		Bradford	1,514.4	1,486.6	1,434.0	1,409.0	1,430
		Total	6,612.2	6,543.2	6,296.4	6,131.0	6,098
	Total	i otai					6,098
			,	,	,	,	32,714
University 1	Total Total		6,612.2 32,935.6	6,543.2 32,893.6	6,296.4 32,781.2	6,131.0 32,632.0	



#### HEADCOUNT ENROLLMENT BY CAMPUS, SCHOOL, LEVEL, AND GENDER — FALL TERM 2014

		Undergraduate Graduate P			octorate sional Pi		Total - All Lev		vels				
		М	F	Total	М	F	Total	М	F	Total	М	F	Total
Pittsburgh	Dietrich School of Arts and Sciences	5,016	5,801	10,817	782	656	1,438				5,798	6,457	12,255
Campus	College of General Studies	468	559	1,027							468	559	1,027
	Katz Graduate School of Business				539	322	861				539	322	861
	School of Education	61	152	213	230	700	930				291	852	1,143
	Swanson School of Engineering	2,053	745	2,798	752	236	988				2,805	981	3,786
	School of Law				16	15	31	294	234	528	310	249	559
	Graduate School of Public and International Affairs				176	216	392				176	216	392
	School of Social Work	13	86	99	100	479	579				113	565	678
	School of Information Sciences	110	40	150	241	242	483				351	282	633
	College of Business Administration	1,304	876	2,180							1,304	876	2,180
	School of Dental Medicine		72	72	28	27	55	172	152	324	200	251	451
	School of Nursing	52	541	593	56	208	264	23	166	189	131	915	1,046
	School of Pharmacy	58	120	178	41	38	79	94	173	267	193	331	524
	Graduate School of Public Health				189	424	613				189	424	613
	School of Medicine				190	179	369	326	287	613	516	466	982
	School of Health and Rehabilitation Sciences	124	506	630	142	495	637	62	138	200	328	1,139	1,467
	University Center for Social and Urban Research				3	17	20				3	17	20
	Total	9,259	9,498	18,757	3,485	4,254	7,739	971	1,150	2,121	13,715	14,902	28,617
Regional	Johnstown	1,565	1,304	2,869							1,565	1,304	2,869
Campuses	Greensburg	759	819	1,578							759	819	1,578
	Titusville	134	237	371							134	237	371
	Bradford	689	810	1,499							689	810	1,499
	Total	3,147	3,170	6,317							3,147	3,170	6,317
University 7	Total	12,406	12,668	25,074	3,485	4,254	7,739	971	1,150	2,121	16,862	18,072	34,934



#### HEADCOUNT ENROLLMENT BY LEVEL, CAMPUS, SCHOOL, AND ETHNICITY - FALL TERM 2014 American Indian Native Black or African Hispanic or Two or More International or Alaskan Asian Hawaiian/Other White Race Unknown Total American Latino Races Pacific Islander Native Undergraduate Pittsburgh Dietrich School of Arts and Sciences 1,102 7,922 10,817 Campus College of General Studies 1,027 School of Education Swanson School of Engineering 2,208 2,798 School of Social Work School of Information Sciences College of Business Administration 1,687 2,180 School of Dental Medicine School of Nursing School of Pharmacy School of Health and Rehabilitation Sciences Total 1,582 14,181 18,757 Regional Johnstown 2,559 2,869 Campuses Greensburg 1,250 1,578 Titusville Bradford 1.094 1.499 Total 5.173 6.317 Total 1.354 1.709 19.354 25.074 Graduate Pittsburgh Dietrich School of Arts and Sciences 1.438 Campus Katz Graduate School of Business School of Education Swanson School of Engineering School of Law Graduate School of Public and International Affairs School of Social Work School of Information Sciences School of Dental Medicine School of Nursing School of Pharmacy Graduate School of Public Health School of Medicine School of Health and Rehabilitation Sciences University Center for Social and Urban Research Total 2,166 4,103 7,739 Total 2,166 4,103 7,739 Doctorate -Pittsburgh School of Law Professional Campus School of Dental Medicine Practice School of Nursing School of Pharmacy School of Medicine School of Health and Rehabilitation Sciences Total 1,339 2,121 Total 1,339 2,121 Total - All Levels and All Campuses 3.063 1,795 2.315 1,019 24.796 1.046 34,934



# HEADCOUNT ENROLLMENT BY CAMPUS, STATUS, LEVEL, AND RESIDENCY — FALL TERM 2014

		Und	dergradu	late	(	Graduate			octorate sional Pr		Tota	ıl - All Le	vels
		In- State	Out-of- State	Total	In- State	Out-of- State	Total	In- State	Out-of- State	Total	In- State	Out-of- State	Total
Pittsburgh	Full-Time	12,318	5,376	17,694	1,975	3,619	5,594	1,076	919	1,995	15,369	9,914	25,283
Campus	Part-Time	977	86	1,063	1,820	325	2,145	90	36	126	2,887	447	3,334
	Total	13,295	5,462	18,757	3,795	3,944	7,739	1,166	955	2,121	18,256	10,361	28,617
Johnstown	Full-Time	2,662	125	2,787							2,662	125	2,787
Campus	Part-Time	81	1	82							81	1	82
	Total	2,743	126	2,869							2,743	126	2,869
Greensburg	Full-Time	1,421	56	1,477							1,421	56	1,477
Campus	Part-Time	100	1	101							100	1	101
	Total	1,521	57	1,578							1,521	57	1,578
Titusville	Full-Time	282	21	303							282	21	303
Campus	Part-Time	68		68							68		68
	Total	350	21	371							350	21	371
Bradford	Full-Time	1,116	269	1,385							1,116	269	1,385
Campus	Part-Time	112	2	114							112	2	114
	Total	1,228	271	1,499							1,228	271	1,499
University Total		19,137	5,937	25,074	3,795	3,944	7,739	1,166	955	2,121	24,098	10,836	34,934





# HEADCOUNT ENROLLMENT BY AGE, LEVEL, AND STATUS — PITTSBURGH CAMPUS — FALL TERM 2014

	Und	lergradu	ate	Graduate			_	octorate sional Pr		Total - All Levels			
	Full- Time	Part- Time	Total	Full- Time	Part- Time	Total	Full- Time	Part- Time	Total	Full- Time	Part- Time	Total	
<18	154	12	166							154	12	166	
18 - 19	7,241	14	7,255							7,241	14	7,255	
20 - 21	7,640	87	7,727	74	1	75	35		35	7,749	88	7,837	
22 - 24	2,080	328	2,408	2,133	297	2,430	1,046	9	1,055	5,259	634	5,893	
25 - 29	376	240	616	2,080	797	2,877	766	34	800	3,222	1,071	4,293	
30 - 34	125	144	269	840	458	1,298	103	17	120	1,068	619	1,687	
35 - 39	31	69	100	274	217	491	33	15	48	338	301	639	
40 - 49	38	84	122	143	251	394	7	27	34	188	362	550	
50 - 64	9	75	84	49	118	167	5	24	29	63	217	280	
65+		10	10	1	3	4				1	13	14	
Unknown					3	3					3	3	
Total	17,694	1,063	18,757	5,594	2,145	7,739	1,995	126	2,121	25,283	3,334	28,617	
Avg. Age	20	30	21	27	32	28	25	37	26	22	31	23	



# HEADCOUNT ENROLLMENT BY AGE, LEVEL, AND STATUS — REGIONAL CAMPUSES — FALL TERM 2014

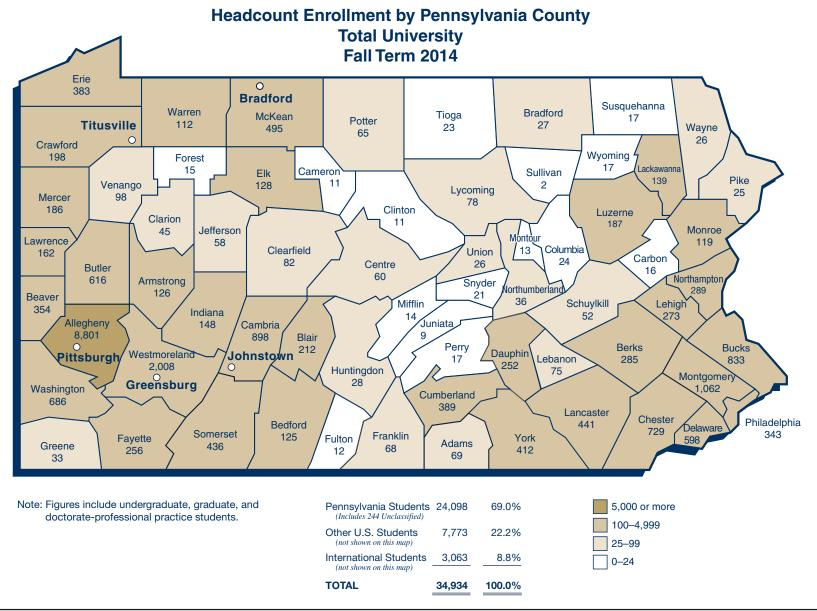
	Jo	ohnstowr	ו ו	Greensburg			٦	Titusville		Bradford			
	Full- Time	Part- Time	Total										
<18	20		20	10		10	7		7	16	16	32	
18 - 19	1,261	2	1,263	645	2	647	201	2	203	632	8	640	
20 - 21	1,020	9	1,029	482	15	497	59	11	70	465	10	475	
22 - 24	377	34	411	251	42	293	11	17	28	169	13	182	
25 - 29	68	10	78	61	23	84	11	12	23	53	19	72	
30 - 34	17	6	23	16	7	23	5	12	17	18	13	31	
35 - 39	14	6	20	8	4	12	2	5	7	13	6	19	
40 - 49	10	11	21	4	7	11	6	6	12	18	19	37	
50 - 64		4	4		1	1	1	3	4	1	10	11	
Total	2,787	82	2,869	1,477	101	1,578	303	68	371	1,385	114	1,499	
Avg. Age	20	29	20	20	26	21	20	29	22	21	30	21	



# HEADCOUNT ENROLLMENT BY PENNSYLVANIA COUNTY — FALL TERM 2014

County	Pittsburgh Campus	Regional Campuses	University Total	County	Pittsburgh Campus	Regional Campuses	University Total	County	Pittsburgh Campus	Regional Campuses	University Total
Adams	57	12	69	Fulton	5	7	12	Sullivan	2		2
Allegheny	7,702	1,099	8,801	Greene	28	5	33	Susquehanna	13	4	17
Armstrong	71	55	126	Huntingdon	10	18	28	Tioga	11	12	23
Beaver	306	48	354	Indiana	81	67	148	Union	19	7	26
Bedford	29	96	125	Jefferson	34	24	58	Venango	48	50	98
Berks	251	34	285	Juniata	5	4	9	Warren	20	92	112
Blair	125	87	212	Lackawanna	128	11	139	Washington	555	131	686
Bradford	16	11	27	Lancaster	376	65	441	Wayne	22	4	26
Bucks	788	45	833	Lawrence	143	19	162	Westmoreland	1,045	963	2,008
Butler	521	95	616	Lebanon	62	13	75	Wyoming	12	5	17
Cambria	172	726	898	Lehigh	253	20	273	York	313	99	412
Cameron	3	8	11	Luzerne	170	17	187	Unknown	227	26	244
Carbon	13	3	16	Lycoming	63	15	78	Total PA			
Centre	50	10	60	McKean	56	439	495	Residents	18,265	5,842	24,098
Chester	687	42	729	Mercer	152	34	186				
Clarion	26	19	45	Mifflin	9	5	14	Other U.S. Residents	7,430	334	7,773
Clearfield	35	47	82	Monroe	98	21	119		1,100	001	1,110
Clinton	9	2	11	Montgomery	1,016	46	1,062	International			
Columbia	23	1	24	Montour	13		13	Students	2,922	141	3,063
Crawford	63	135	198	Northampton	262	27	289	University Total	28,617	6,317	34,934
Cumberland	340	49	389	Northumberland	21	15	36				
Dauphin	207	45	252	Perry	13	4	17				
Delaware	547	51	598	Philadelphia	235	108	343				
Elk	48	80	128	Pike	20	5	25				
Erie	287	96	383	Potter	4	61	65				
Fayette	144	112	256	Schuylkill	46	6	52				
Forest	2	13	15	Snyder	18	3	21				
Franklin	42	26	68	Somerset	93	343	436				





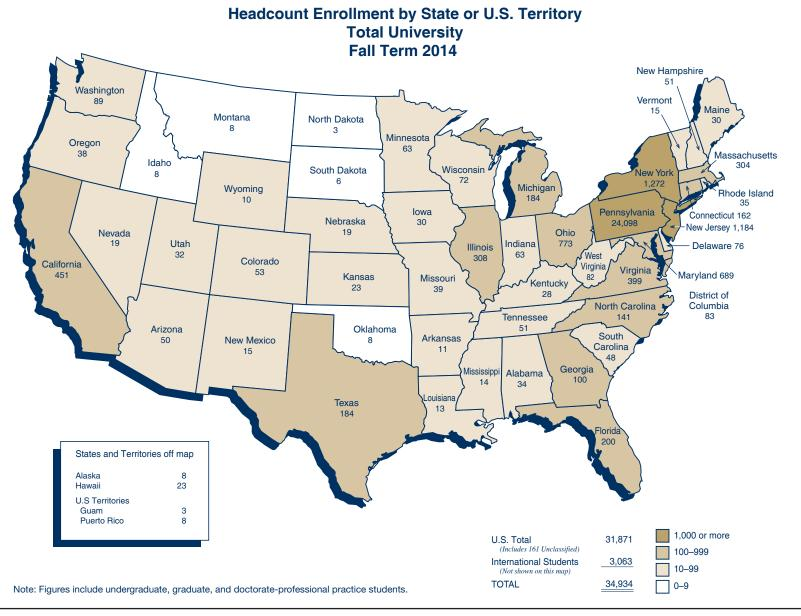


# HEADCOUNT ENROLLMENT BY STATE OR U.S. TERRITORY — FALL TERM 2014

State	Pittsburgh Campus	Regional Campuses	University Total	
Alabama	33	1	34	
Alaska	8		8	
Arizona	48	2	50	N
Arkansas	11		11	N
California	439	12	451	N
Colorado	53		53	N
Connecticut	155	7	162	N
Delaware	74	2	76	C
District of Columbia	62	21	83	C
Florida	195	5	200	C
Georgia	96	4	100	P
Guam	3		3	P
Hawaii	22	1	23	F
Idaho	8		8	S
Illinois	305	3	308	S
Indiana	63		63	Т
Iowa	30		30	Т
Kansas	22	1	23	ι
Kentucky	28		28	V
Louisiana	13		13	V
Maine	29	1	30	V
Maryland	647	42	689	V
Massachusetts	303	1	304	V
Michigan	182	2	184	V
Minnesota	60	3	63	L
Mississippi	12	2	14	Т
Missouri	38	1	39	
Montana	8		8	lr
Nebraska	19		19	l

State	Pittsburgh Campus	Regional Campuses	University Total
Nevada	19		19
New Hampshire	51		51
New Jersey	1,147	37	1,184
New Mexico	15		15
New York	1,146	126	1,272
North Carolina	140	1	141
North Dakota	3		3
Ohio	756	17	773
Oklahoma	8		8
Oregon	37	1	38
Pennsylvania	18,256	5,842	24,098
Puerto Rico	7	1	8
Rhode Island	35		35
South Carolina	47	1	48
South Dakota	6		6
Tennessee	51		51
Texas	180	4	184
Utah	32		32
Vermont	14	1	15
Virginia	381	18	399
Washington	89		89
West Virginia	81	1	82
Wisconsin	72		72
Wyoming	10		10
Unknown	146	15	161
Total U.S. Residents	25,695	6,176	31,871
International Students	2,922	141	3,063
University Total	28,617	6,317	34,934







# HEADCOUNT ENROLLMENT OF INTERNATIONAL STUDENTS BY COUNTRY OF ORIGIN — FALL TERM 2014

Country	Pittsburgh Campus	Regional Campuses	University Total	Country	Pittsburgh Campus	Regional Campuses	University Total	Country	Pittsburgh Campus	Regional Campuses	University Total
Afghanistan	3		3	Estonia	1		1	Kuwait	3	1	4
Albania	3		3	Ethiopia	1		1	Latvia	1	1	2
Argentina	10	1	11	Finland	1		1	Lebanon	4		4
Armenia	1		1	France	12		12	Liberia	1		1
Australia	9		9	Gambia		1	1	Libya	5		5
Austria	2		2	Gaza Strip	1		1	Macedonia	1		1
Bahamas	1	1	2	Georgia	1		1	Malaysia	8		8
Bahrain	1		1	Germany	25	5	30	Mexico	15	2	17
Bangladesh	7		7	Ghana	3	1	4	Mongolia	1		1
Belarus	1		1	Greece	4		4	Montenegro	1		1
Belgium	3	1	4	Guatemala	1		1	Mozambique	1		1
Bolivia	5		5	Guyana	1		1	Myanmar	1		1
Brazil	87		87	Honduras	1		1	Nepal	7		7
Bulgaria	10		10	Hong Kong	9	1	10	Netherlands	2		2
Cameroon	2		2	India	306	2	308	New Zealand	3		3
Canada	50	1	51	Indonesia	11		11	Nicaragua	2		2
Chile	10		10	Iran	53		53	Nigeria	23	6	29
China	1,553	94	1,647	Iraq	2		2	Oman	4		4
Colombia	41	1	42	Israel	6		6	Pakistan	6		6
Congo	1		1	Italy	11	2	13	Panama	2		2
Costa Rica	6		6	Jamaica	2	1	3	Paraguay	1		1
Czech Republic	12		12	Japan	19	1	20	Peru	13		13
Dominican	1		1	Jordan Kazakhstan	9		9	Philippines Poland	6		6
Republic				Kenya	1		1	Portugal	2		2
East Timor	1		1	Korea,	111	7	118	Qatar	1	1	2
Ecuador	5	3	8	Republic of				Romania	8		8
Egypt	14		14	Kosovo	3		3				



#### HEADCOUNT ENROLLMENT OF INTERNATIONAL STUDENTS BY COUNTRY OF ORIGIN - FALL TERM 2014 (continued)

Country	Pittsburgh Campus	Regional Campuses	University Total	Country	Pittsburgh Campus	Regional Campuses	University Total	Country	Pittsburgh Campus	Regional Campuses	University Total
Russia	16		16	Sudan	1		1	United Arab	2		2
Saint Lucia	1		1	Switzerland	3		3	Emirates			
Saudi Arabia	87	2	89	Taiwan	89	4	93	United Kingdom	14		14
Senegal	1		1	Thailand	24		24	Uruguay	5		5
Serbia	7		7	Trinidad and	1		1	Uzbekistan	1	1	2
Singapore	11		11	Tobago				Venezuela	1		2
Slovakia	1		1	Tunisia	1		1		4		4
South Africa	3		3	Turkey	35		35	Vietnam	23		23
	9		0	Uganda	2		2	Total	2,922	141	3,063
Spain Sri Lanka	9		4	Ukraine	7		7				

#### **TOP 10 COUNTRIES OF ORIGIN**

1	China
2	India
3	Korea, Republic of
4	Taiwan
5	Saudi Arabia
6	Brazil
7	Iran
8	Canada
9	Colombia
10	Turkey

Notes: Pittsburgh Campus enrollment figures include undergraduate, graduate, and doctorate-professional practice students. Regional campuses enrollment figures include, exclusively, undergraduate students.







School/Campus and Program	Undergraduate Certificate	Graduate Certificate	Associate	Baccalaureate	Master's	Doctorate Research/Scholarship	Doctorate Professional Practice
Dietrich School of Arts and Sciences - Humanities							
American Sign Language	CERT						
Arabic Language and Literature	CERT						
Architectural Studies				BA			
Bioethics					MA		
Children's Literature	CERT						
Chinese				BA			
Classics				BA			
Communication: Rhetoric and Communication				BA	MA	PhD	
Composition, Literacy, and Pedagogy		ADVCTM ADVCTD					
Creative and Professional Writing				BA			
Cultural Studies		ADVCTM ADVCTD					
East Asian Studies					MA		
English					MA MFA	PhD	
English Literature				BA			
Film Studies		ADVCTM ADVCTD		BA	MA	PhD	
French				BA	MA	PhD	
German Language	CERT						
German Language and Cultural Studies			1	ВА			
German Studies, Interdiciplinary				BA			
Hispanic Language and Literature			1		MA	PhD	
Hispanic Linguistics					MA	PhD	
History and Philosophy of Science			1	BA	MA	PhD	
History of Art and Architecture				BA	MA	PhD	
Italian				BA	MA	FID	
Japanese				BA	MA		
Jewish Studies	CERT			BA			
Linguistics	GERT			BA	MA	PhD	
Medieval and Renaissance Studies	CERT	ADVCT		DA	MA	FID	
Music	CERI	ADVCI		BA	MA	PhD	
Philosophy				BA	MA	PhD	
Polish				BA	MA	FID	
	CERT			DA			
Public and Professional Writing	GERI						
Religious Studies				BA			
Russian				BA			
Slavic Languages and Literatures					MA	PhD	
Slavic Studies				BA			
Spanish				BA			
Studio Arts				BA			
Teaching English to Speakers of Other Languages		ADVCT					
Theatre Arts				BA	MA MFA	PhD	
Netrich School of Arts and Sciences - Natural Sciences							
Actuarial Mathematics				BS			
Applied Mathematics			L	BS	MA MS		
Applied Statistics					MA MS		
Astronomy				BA			
Bioinformatics				BS			
Biological Sciences				BS	MS	PhD	
Chemistry				BS	MS	PhD	



School/Campus and Program	Undergraduate Certificate	Graduate Certificate	Associate	Baccalaureate	Master's	Doctorate Research/Scholarship	Doctorate Professional Practice
Dietrich School of Arts and Sciences - Natural Sciences							
(continued)							
Computer Engineering					MS	PhD	
Computer Science				BS	MS	PhD	
Ecology and Evolution				BS			
Environmental Geology				BS			
Environmental Studies				BA			
Geographic Information Systems	CERT				MS		
Geology				BS			
Geology and Planetary Science					MS	PhD	
Intelligent Systems					MS	PhD	
Life Sciences Research	CERT						
Mathematical Biology				BS			
Mathematics				BS	MA MS	PhD	
Mathematics Professional Program					MS		
Mathematics-Economics				BA BS			
Microbiology				BS			
Molecular Biology				BS			
Molecular Biophysics and Structural Biology					MS	PhD	
NanoScience and Engineering	CERT						
Neuroscience				BS	MS	PhD	
Photonics	CERT						
Physics				BS	MS	PhD	
Physics and Astronomy				BS			
Psychology				BS	MS	PhD	
Statistics				BS	MA MS	PhD	
Dietrich School of Arts and Sciences - Social Sciences							
Africana Studies				BA			
Anthropology				BA	MA	PhD	
Economics				BA BS	MA	PhD	
Economics - Statistics				BS			
History				BA	MA	PhD	
History Education					MA		
Political Science				BA BS	MA	PhD	
Sociology				BA	MA	PhD	
Urban Studies				BA			
Dietrich School of Arts and Sciences - Other			1				
Africana Studies - English				BA			
Business (Dual Major Program)			1	BA BS			
Computational Modeling and Simulation			1		MS	PhD	
Conceptual Foundations of Medicine	CERT						
Gender, Sexuality, and Women's Studies	CERT	ADVCTM ADVCTD					
Interdisciplinary Studies				BA BS			



School/Campus and Program	Undergraduate Certificate	Graduate Certificate	Associate	Baccalaureate	Master's	Doctorate Research/Scholarship	Doctorate Professional Practice
College of General Studies							
Accounting	CERT						
Administration of Justice				BA			
Communication	CERT						
Community Health Assessment	CERT						
Corporate/Community Relations	CERT						
Dental Hygiene				BS			
Digital Media	CERT						
Engineering and Technology Management		ADVCT					
Health Services				BA			
Humanities Area				BA			
Leadership	CERT						
Legal Studies				BA			
Liberal Studies				BA			
Managing Health Services Programs and Projects	CERT						
Media and Professional Communications				BA			
National Preparedness and Homeland Security	CERT						
Natural Sciences Area				BS			
Nonprofit Management	CERT						
Public Service				BA			
Self Design				BA BS			
Social Sciences Area				BA			
Statistical Quality Control	CERT						
Study of Women, Gender, and Sexuality	CERT						
Writing	CERT						
Writing for the Professions	CERT						
Honors College							
Bachelor of Philosophy				BPhil			
Katz Graduate School of Business							
Accounting					MS		
Business Administration (11-Month MBA Program)					MBA	PhD	
Business Administration (Two-Year MBA Program)					MBA		
Executive MBA Program					MBA		
International Business					MIB		
Management of Information Systems					MS		
School of Education							
Administrative and Policy Studies					MA MEd	PhD EdD	
Advanced Study in Special Ed. Teacher Prep. Pre K-8		ADVCT					
Applied Behavior Analysis		ADVCT					
Applied Developmental Psychology				BS	MS	PhD	
Autism		ADVCT ADVCTG					
Educational Administration		ADVCT					
Educational Supervision		ADVCT					
Health and Physical Activity				BS	MS	PhD EdD	
Instruction and Learning					MEd MAT	PhD EdD	
Learning Sciences and Policy						PhD	
Orientation and Mobility		ADVCT					
Psychology in Education					MA MS MEd	PhD	
Reading (Specialist)		ADVCT					
Teaching		ADVCT					



School/Campus and Program	Undergraduate Certificate	Graduate Certificate	Associate	Baccalaureate	Master's	Doctorate Research/Scholarship	Doctorate Professional Practice
Swanson School of Engineering							
Bioengineering				BSE	MSBENG	PhD	
Chemical Engineering				BSE	MSChE	PhD	
Civil Engineering				BSE	MSCE	PhD	
Civil Engineering and Architectural Studies	CERT						
Computational Modeling and Simulation					MS	PhD	
Computer Engineering				BSE	MSCOE	PhD	
Electric Power Engineering		ADVCT ADVCTG ADVCTP					
Electrical Engineering				BSE	MSEE	PhD	
Energy Resource Utilization	CERT						
Engineering for Humanity	CERT						
Engineering Physics				BSE			
Engineering Science				BSE		1	
Fessenden Honors Engineering	CERT			502			
Health Systems Engineering	CERT						
Healthcare Systems Engineering	0LITI	ADVCTM					
Industrial Engineering		7.6701		BSE	MSIE	PhD	
Interdisciplinary PhD Program				DOL	MOL	PhD	
International Engineering Studies	CERT					THE	
Materials Science and Engineering	OEIG			BSE	MSMSE	PhD	
Mechanical Engineering				BSE	MSMSE	PhD	
Medical Product Innovation		ADVCT ADVCTG ADVCTP		DOL	WOWL	FIID	
	CERT	ADVCT ADVCTG ADVCTP					
Mining Engineering	CERT	ADVCI					
NanoScience and Engineering	CERT	ADVCTM ADVCTD			MONE		
Nuclear Engineering	CERI	ADVCTM ADVCTD			MSNE MSPE		
Petroleum Engineering	CERT				MSPE		
Product Realization	CERI						
Safety Engineering		ADVCT ADVCTG					
Supply Chain Management	CERT						
Sustainable Engineering	CERT						
• • •							
School of Law							
Civil Litigation		ADVCT					
Disability Legal Studies		ADVCTM					
Environmental Law Science and Policy		ADVCT					
Health Law		ADVCT					
Intellectual Property and Technology Law		ADVCT					
International and Comparative Law		ADVCT			LLM		
Law					MSL	SJD	JD
Graduate School of Public and International Affairs							
Development Planning and Environmental Sustainability					MID		
Energy and Environment					MPA MID		
Governance and International Public Management					MPA MID		
Human Security					MPIA MID		
International Political Economy					MPIA		
Non-Government Organizations and Civil Society					MID		
Policy Research and Analysis					MPA		
Public and International Affairs						PhD	
Public and Nonprofit Management					MPA		
Public Policy and Management					MPPM		
Security and Intelligence Studies					MPIA		
Urban Affairs and Planning					MPA MID		
Urban and Regional Affairs	1				MPA		



School/Campus and Program	Undergraduate Certificate	Graduate Certificate	Associate	Baccalaureate	Master's	Doctorate Research/Scholarship	Doctorate Professional Practice
School of Social Work							
Behavioral Health Case Management	CERT						
Gerontology		ADVCT					
Integrated Health Care		ADVCTG					
Social Work				BASW	MSW	PhD	
Social Work in Labor and Industry	CERT						
School of Information Sciences							
Big Data Analytics		ADVCT ADVCTG					
Information Science		ADVCT		BS	MSIS	PhD	
Library and Information Science		ADVCT			MLIS	PhD	
Security Assured Information Systems		ADVCT ADVCTG					
Telecommunications		ADVCT			MST		
Callege of Business Administration							
College of Business Administration				BSBA			
Accounting							
Business Information Systems			-	BSBA BSBA			
Finance							
Global Management				BSBA			
Human Resources Management				BSBA			
International Business	CERT						
Leadership and Ethics	CERT		-				
Marketing			_	BSBA			
Supply Chain Management	CERT			BSBA			
School of Dental Medicine							
Anesthesiology		ADVCT					
Dental Hygiene	CERT						
Dental Medicine							DMD
Endodontics		ADVCT			MDS		
Maxillofacial Prosthodontics		ADVCT					
Oral and Maxillofacial Pathology		ADVCTM					
Oral Biology					MS	PhD	
Orthodontics and Dentofacial Orthopedics		ADVCT			MDS		
Pediatric Dentistry		ADVCT			MDS	1	
Periodontics		ADVCT			MDS		
Prosthodontics		ADVCT			MDS		
School of Nursing							
Acute Care Nurse Practitioner		ADVCTM					
Adult-Gerontology Acute Care Nurse Practitioner		ADVCTM					
Adult Nurse Practitioner		ADVCTM					
Clinical Nurse Specialist					MSN		DNP
Healthcare Administration		ADVCTM					
Healthcare Genetics		ADVCTM					
Neonatal Nurse Practitioner		ADVCTM					
Nurse Anesthesia					MSN		DNP
Nurse Practitioner					MSN	-	DNP
Nurse Specialty Role			-	DON	MSN	DI D	DNP
Nursing			-	BSN		PhD	
Nursing Case Management for Primary Care		ADVCTM	-	DON			l
Nursing - RN to BSN				BSN		-	
Nursing - RN to MSN			+	BSN			
Nursing - RN to DNP				BSN			
Nursing Education		ADVCTM	-				
Nursing Informatics		ADVCTM					



School/Campus and Program	Undergraduate Certificate	Graduate Certificate	Associate	Baccalaureate	Master's	Doctorate Research/Scholarship	Doctorate Professional Practice
School of Nursing (continued)							
Nursing Research		ADVCT ADVCTP					
Pediatric Nurse Practitioner		ADVCTM					
Psychiatric Mental Health Nurse Practitioner		ADVCTP					
Women's Health Nurse Practitioner		ADVCTM					
School of Pharmacy							
Pharmaceutical Sciences				BSPS	MS	PhD	
Pharmacy							PharmD
Pharmacy Administration					MS		
Graduate School of Public Health							
Behavioral and Community Health Sciences					MPH	PhD DRPH	
Biostatistics					MS MPH	PhD DRPH	
Community-Based Participatory Research and Practice		ADVCT	1				
Environmental and Occupational Health					MS MPH	PhD DRPH	
Environmental Health Risk Assessment		ADVCTM	1				
Epidemiology					MS MPH	PhD DRPH	
Evaluation of Pub Hith Promotion and Health Ed Programs		ADVCTM ADVCTD					
Genetic Counseling					MS		
Global Health		ADVCT					
Health Equity		ADVCTM					
Health Policy and Management		-			MHA MPH	PhD	
Health Services Research and Policy					MS	PhD	
Health Systems Leadership and Management		ADVCTD					
Healthcare Systems Engineering		ADVCTM					
Human Genetics					MS	PhD	
Industrial Hygiene		ADVCTM					
Infectious Diseases and Microbiology					MS MPH	PhD DRPH	
LGBT Health and Wellness		ADVCTM					
Management Program for Health Professionals		ADVCTM					
Multidisciplinary MPH Program					MPH		
Occupational Medicine					MPH		
Public Health Genetics		ADVCTM			MPH		
Public Health Preparedness and Disaster Response		ADVCT					
School of Medicine							
Biomedical Informatics		ADVCT ADVCTM ADVCTD			MS	PhD	
Cell Biology and Molecular Physiology					MS	PhD	1
Cellular and Molecular Pathology					MS	PhD	
Clinical and Translational Science					ino	PhD	
Clinical Research		ADVCTM			MS		
Comparative Effectiveness Research		ADVCT					
Computational Biology						PhD	
Immunology					MS	PhD	
Integrative Systems Biology					MS	PhD	
Medical Education		ADVCTM			MS		
Medicine							MD
Molecular Biophysics and Structural Biology					MS	PhD	
Molecular Genetics and Developmental Biology					MS	PhD	
Molecular Pharmacology					MS	PhD	
Molecular Virology and Microbiology					MS	PhD	
Neurobiology					MS	PhD	



School/Campus and Program	Undergraduate Certificate	Graduate Certificate	Associate	Baccalaureate	Master's	Doctorate Research/Scholarship	Doctorate Professional Practice
School of Health and Rehabilitation Sciences							
Assistive Technology in Rehabilitation	CERT						
Athletic Training				BS			
Audiology							AuD
Communication Science				BA			
Communication Science and Disorders					MA MS	PhD	
Coordinated Master in Nutrition and Dietetics					MS		
Disability Studies		ADVCT					
Emergency Medicine				BS			
Emergency Medicine in Rehabilitation	CERT						
Health and Rehabilitation Sciences					MS		
Health Information Management				BS			
Nutrition and Dietetics				BS			
Occupational Therapy					MOT		CSCD
Pathokinesiology in Rehabilitation	CERT						
Physical Therapy							DPT
Physician Assistant Studies					MS		
Prosthetics and Orthotics					MS		
Psycho-Social Issues in Rehabilitation	CERT						
Rehabilitation Science				BS		PhD	
Rehabilitation Technology		ADVCTM					
Speech-Language Pathology							CSCD
University Center for International Studies							
African Studies	CERT						
Asian Studies	CERT	ADVCT					
Eastern European Studies	GERT	ADVCT					
European Union Studies	CERT	ADVCT					
Global Studies	CERT	ADVCT					
Latin American Social and Public Policy	OLIVI	ADVCT					
Latin American Studies	CERT	ADVCT					
Russian and East European Studies	CERT	Abvei					
Russian Studies	GERT	ADVCT					
Soviet Studies		ADVCT					
West European Studies	CERT	ADVCT					
West European Studies	OEIN	Abvei					
University Center for Social and Urban Research							
Gerontology		ADVCT					
		10101					
Johnstown - Humanities							
American Studies				BA			
Communication				BA			
English Literature				BA			
English: Writing				BA			



School/Campus and Program	Undergraduate Certificate	Graduate Certificate	Associate	Baccalaureate	Master's	Doctorate Research/Scholarship	Doctorate Professional Practice
Johnstown - Natural Sciences							
Biochemistry				BS			
Biology				BS			
Chemistry				BS			
Computer Science				BS			
Energy and Earth Resources				BS			
Healthcare				BS			
Mathematics				BS			
Natural Science				BS			
Psychology				BS			
Respiratory Care			AS				
Surgical Technology			AS				
Johnstown - Social Sciences							
Business	CERT			BA			
Economics				BA			
Environmental Studies				BA			
Geographic Information Systems	CERT						
Geography				BA			
History				BA			
International Studies	CERT						
Justice Administration and Criminology				BA			
Political Science				BA			
Social Sciences				BA			
Sociology				BA			
Johnstown - Education							
Early Childhood Education				BS			
Early Childhood Education with Special Education				BA			
Middle Level Education				BS			
Middle Level Education with Special Education				BA			
Secondary Education				BA BS			
			1				
Johnstown - Engineering Technology							
Civil Engineering Technology				BSCET			
Computer Engineering Technology				BSCPET			
Electrical Engineering Technology				BSEET			
Mechanical Engineering Technology				BSMET			
monanical Engineering recimology				DOWET			
Johnstown - Other Programs							
Self Design				BA BS			
Greensburg - Humanities							
Children's Literature	CERT						
Communication: Rhetoric and Communication	CERT			BA			
				BA			
Creative and Professional Writing				DA			



School/Campus and Program	Undergraduate Certificate	Graduate Certificate	Associate	Baccalaureate	Master's	Doctorate Research/Scholarship	Doctorate Professional Practice
Greensburg - Natural Sciences							
Applied Mathematics				BS			
Biological Sciences				BS			
Chemistry				BS			
Natural Sciences Area				BS			
Psychology				BS			
Greensburg - Behavioral Sciences				<b>D</b> A			
American Studies				BA			
Anthropology				BA			
Criminal Justice	0507			BA			
Gerontology	CERT			DA			
History	0507			BA			
Latin American Studies	CERT						
Management				BS			
Management Information Systems				BS			
Management-Accounting	0507			BS			
Manufacturing Management	CERT						
Political Science				BA			
Public Policy				BS			
Social Sciences Area				BA			
Spanish Education				BS			
Greensburg - Other Programs							
Early Childhood Education				BS			
Secondary Education				BS			
Self Design				BA BS			
Titusville							
Accounting			AS				
Biological Sciences			AS				
Business			AS				
Business Information Systems			AS				
Computer Technology			AS				
Criminal Justice			AS				
History			AS				
Human Services			AA				
Liberal Arts			AA				
Natural Science			AS				
Nursing			AS				
Physical Therapist Assistant			AS				
Psychology			AS				
Des March 11 march 10 m							
Bradford - Humanities				<b>D</b> A			
Broadcast Communications				BA			
Communications				BA			
English				BA			
Interdisciplinary Arts				BA			



# DEGREE AND CERTIFICATE PROGRAMS OFFERED BY SCHOOL AND DEGREE AND CERTIFICATE TYPE — FALL TERM 2014 (continued)

School/Campus and Program	Undergraduate Certificate	Graduate Certificate	Associate	Baccalaureate	Master's	Doctorate Research/Scholarship	Doctorate Professional Practice
Bradford - Natural Sciences							
Applied Mathematics				BS			
Biology				BS			
Chemistry				BS			
Computer Information Systems and Technology				BA BS			
Environmental Studies				BA			
Information Systems			AS				
Petroleum Technology			AS				
Physical Sciences				BS			
Psychology				BS			
Bradford - Social Sciences							
Accounting				BS			
American Studies				BA			
Business Management				BS			
Criminal Justice				BA			
Economics				BA			
Entrepreneurship				BS			
History - Political Science				BA			
Hospitality Management				BS			
Human Relations				BA			
Social Sciences				BA			
Sociology				BA			
Bradford - Education							
Biology Education 7-12				BS			
Business, Computer and Information Technology K-12				BS			
Chemistry Education 7-12				BS			
Early Level Education (Pre K- 4)				BS			
English Education 7-12				BS			
Environmental Education 7-12				BS			
Health and Physical Education				BS			
Mathematics Education 7-12				BS			
Social Studies Education 7-12				BS			
Bradford - Other Programs							
Athletic Training				BS			
Energy Science and Technology				BS			
Engineering Science			AS				
Exercise Science				BS			
General Studies				BA			
Nursing			AS	BSN			
Radiological Science				BS			
Sport and Recreation Management				BS			

Notes: The degree and certificate programs listed are those which are currently offered.

Application to certain programs and the conferring of specific, non-terminal degrees in these programs are contingent upon departmental guidelines.

CERT and ADVCT denote the undergraduate-level and graduate-level certificates, respectively. ADVCTG, ADVCTD, and ADVCTD denote the graduate-level, masters-level, doctoral-level and post-professional certificates, respectively.

The Bachelor of Philosophy degree (BPhil) is offered through the Honors College and is available in all baccalaureate programs. As such, it is enumerated only once in this table. The one exception is the Dietrich School of Arts and Sciences degree program, International and Area Studies, in which the sole baccalaureate awarded is the BPhil.

Offered in addition to those programs listed here are the combined major and numerous dual, joint, and cooperative degree programs.



#### NUMBER OF DEGREE PROGRAMS OFFERED BY DEGREE CATEGORY AND DEGREE TYPE, PITTSBURGH CAMPUS, REGIONAL CAMPUSES, AND UNIVERSITY TOTAL — FALL TERM 2014

Bassalaurasta Dagress Dragrema, Total		
Baccalaureate Degree Programs, Total		
Bachelor of Arts	BA	
Bachelor of Arts in Social Work	BASW	
Bachelor of Philosophy	BPhil	
Bachelor of Science	BS	
Bachelor of Science in Business Administration	BSBA	
Bachelor of Science in Engineering	BSE	
Bachelor of Science in Nursing	BSN	
Bachelor of Science in Pharmaceutical Sciences	BSPS	
Master's Degree Programs, Total		
Master of Arts	MA	
Master of Arts in Teaching	MAT	
Master of Business Administration	MBA	
Master of Dental Science	MDS	
Master of Education	MEd	
Master of Fine Arts	MFA	
Master of Health Administration	MHA	
Master of International Business	MIB	
Master of International Development	MID	
Master of Laws	LLM	
Master of Library and Information Science	MLIS	
Master of Occupational Therapy	MOT	
Master of Public Administration	MPA	
Master of Public Health	MPH	
Master of Public and International Affairs	MPIA	
Master of Public Policy and Management	MPPM	
Master of Science	MS	
Master of Science in Bioengineering	MSBENG	
Master of Science in Chemical Engineering	MSChE	
Master of Science in Civil Engineering	MSCE	
Master of Science in Computer Engineering	MSCOE	
Master of Science in Electrical Engineering	MSEE	
Master of Science in Industrial Engineering	MSIE	
Master of Science in Information Science	MSIS	
Master of Science in Materials Science and Engineering	MSMSE	
Master of Science in Mechanical Engineering	MSME	
Master of Science in Nuclear Engineering	MSNE	
Master of Science in Nursing	MSN	
Master of Science in Petroleum Engineering	MSPE	
Master of Science in Telecommunications	MST	
Master of Social Work	MSW	
Master of Studies in Law	MSL	
Doctorate - Research/Scholarship Degree Programs, Total		
Doctor of Education	EdD	
Doctor of Jurisprudence	SJD	
Doctor of Philosophy	PhD	
Doctor of Public Health	DrPH	



#### NUMBER OF DEGREE PROGRAMS OFFERED BY DEGREE CATEGORY AND DEGREE TYPE, PITTSBURGH CAMPUS, REGIONAL CAMPUSES, AND UNIVERSITY TOTAL — FALL TERM 2014 (continued)

TTSBURGH CAMPUS (continued) Doctorate - Professional Practice Degree Programs, Total		1:
Doctor of Audiology	AuD	
Doctor of Clinical Science	CSCD	
		1
Doctor of Dental Medicine	DMD	
Doctor of Medicine	MD	·
Doctor of Nursing Practice	DNP	4
Doctor of Pharmacy	PharmD	
Doctor of Physical Therapy	DPT	
Juris Doctor	JD	·
EGIONAL CAMPUSES DEGREE PROGRAMS, TOTAL		124
OHNSTOWN CAMPUS DEGREE PROGRAMS, TOTAL		3
Associate Degree Programs, Total		
Associate of Science	AS	:
Baccalaureate Degree Programs, Total		3
Bachelor of Arts	BA	20
Bachelor of Science	BS	1;
Bachelor of Science in Civil Engineering Technology	BSCET	
Bachelor of Science in Computer Engineering Technology	BSCPET	
Bachelor of Science in Electrical Engineering Technology	BSEET	
Bachelor of Science in Mechanical Engineering Technology	BSMET	
REENSBURG CAMPUS DEGREE PROGRAMS, TOTAL		20
Baccalaureate Degree Programs, Total		2
Bachelor of Arts	BA	1;
Bachelor of Science	BS	1;
ITUSVILLE CAMPUS DEGREE PROGRAMS, TOTAL		1;
Associate Degree Program Total		1:
Associate of Arts	AA	:
Associate of Science	AS	1
RADFORD CAMPUS DEGREE PROGRAMS, TOTAL		4
Associate Degree Programs, Total		
Associate of Arts	AA	
Associate of Science	AS	4
Baccalaureate Degree Programs, Total		4
Bachelor of Arts	BA	10
Bachelor of Science	BS	24
Bachelor of Science in Nursing	BSN	
INIVERSITY DEGREE PROGRAMS, TOTAL		47

Notes: Degree programs enumerated here are those that are currently offered, that is, those to which students can be admitte Application to certain programs and the subsequent conferring of specific, non-terminal degrees in these programs are departmental guidelines.

The Bachelor of Philosophy degree (BPhil) is offered through the Honors College and is available in all baccalaureate is enumerated only once in this table. The one exception is the Dietrich School of Arts and Sciences degree program, Area Studies, in which the sole baccalaureate awarded is the BPhil.

Offered in addition to those programs enumerated here are the combined major and numerous dual, joint and coopera



#### NUMBER OF DEGREE PROGRAMS OFFERED BY DEGREE CATEGORY AND SCHOOL, PITTSBURGH CAMPUS, REGIONAL CAMPUSES AND UNIVERSITY TOTAL — FALL TERM 2014

				Doctorate		
				Research/	Professional	
	Associate	Baccalaureate	Master's	Scholarship	Practice	Total
SCHOOL						
Pittsburgh Campus						
Dietrich School of Arts and Sciences	0	63	45	31	0	139
College of General Studies	0	12	0	0	0	12
Honors College	0	1	0	0	0	1
Katz Graduate School of Business	0	0	6	1	0	7
School of Education	0	2	9	9	0	20
Swanson School of Engineering	0	10	11	10	0	31
School of Law	0	0	2	1	1	4
Graduate School of Public and International Affairs	0	0	16	1	0	17
School of Social Work	0	1	1	1	0	3
School of Information Sciences	0	1	3	2	0	6
College of Business Administration	0	7	0	0	0	7
School of Dental Medicine	0	0	6	1	1	8
School of Nursing	0	4	4	1	4	13
School of Pharmacy	0	1	2	1	1	5
Graduate School of Public Health	0	0	17	13	0	30
School of Medicine	0	0	12	12	1	25
School of Health and Rehabilitation Sciences	0	6	7	2	4	19
Pittsburgh Campus Total	0	108	141	86	12	347
Regional Campuses						
Johnstown	2	37	0	0	0	39
Greensburg	0	26	0	0	0	26
Titusville	13	0	0	0	0	13
Bradford	5	41	0_	0	0	46
Regional Campuses Total	20	104	0	0	0	124
UNIVERSITY TOTAL	20	212	141	86	12	471

Notes: Degree programs enumerated here are those that are currently offered, that is, those to which students can be admitted.

Application to certain programs and the subsequent conferring of specific, non-terminal degrees in these programs are contingent upon departmental guidelines.

The Bachelor of Philosophy degree (BPhil) is offered through the Honors College and is available in all baccalaureate programs. As such, it is enumerated only once in this table. The one exception is the Dietrich School of Arts and Sciences degree program, International and Area Studies, in which the sole baccalaureate awarded is the BPhil.

Offered in addition to those programs enumerated here are the combined major and numerous dual, joint and cooperative degree programs.



#### DEGREES AND CERTIFICATES AWARDED BY CAMPUS AND DEGREE/CERTIFICATE CATEGORY — FISCAL YEAR 2010 TO 2014

				1	1	1	1
			2010	2011	2012	2013	2014
Pittsburgh Campus	Certificate	Undergraduate Certificate	834	901	961	988	999
<b>.</b> .		Graduate Certificate	418	436	447	424	366
		Total	1,252	1,337	1,408	1,412	1,365
	Degree	Baccalaureate	3,974	4,212	4,294	4,345	4,346
		Master's	2,252	2,325	2,399	2,315	2,367
		Doctorate - Research/Scholarship	344	431	408	435	496
		Doctorate - Professional Practice	588	673	636	651	639
		Total	7,158	7,641	7,737	7,746	7,848
	Total		8,410	8,978	9,145	9,158	9,213
Johnstown Campus	Certificate	Undergraduate Certificate	8	6	2	6	13
		Total	8	6	2	6	13
	Degree	Associate	15	27	15	13	16
		Baccalaureate	529	489	506	438	522
		Total	544	516	521	451	538
	Total		552	522	523	457	551
Greensburg Campus	Certificate	Undergraduate Certificate	2	6	5	3	6
		Total	2	6	5	3	6
	Degree	Baccalaureate	234	259	287	261	319
		Total	234	259	287	261	319
	Total		236	265	292	264	325
Titusville Campus	Degree	Associate	49	59	70	46	57
		Total	49	59	70	46	57
	Total		49	59	70	46	57
Bradford Campus	Degree	Associate	43	47	45	40	49
		Baccalaureate	220	259	289	295	238
		Total	263	306	334	335	287
	Total		263	306	334	335	287
University Total			9,510	10,130	10,364	10,260	10,433

Note: In the above table and in the tables that follow, the Pittsburgh Campus data shown for FY 2010, 2011, and 2012 have been restated from those shown in previous Fact Books due to a number of degree reclassifications that were made in FY 2013.



# DEGREES AND CERTIFICATES AWARDED BY DEGREE/CERTIFICATE CATEGORY AND CAMPUS — FISCAL YEAR 2010 TO 2014

		2010	2011	2012	2013	2014
Undergraduate Certificate	Pittsburgh Campus	834	901	961	988	999
	Johnstown Campus	8	6	2	6	13
	Greensburg Campus	2	6	5	3	6
	Total	844	913	968	997	1,018
Associate	Johnstown Campus	15	27	15	13	16
	Titusville Campus	49	59	70	46	57
	Bradford Campus	43	47	45	40	49
	Total	107	133	130	99	122
Baccalaureate	Pittsburgh Campus	3,974	4,212	4,294	4,345	4,346
	Johnstown Campus	529	489	506	438	522
	Greensburg Campus	234	259	287	261	319
	Bradford Campus	220	259	289	295	238
	Total	4,957	5,219	5,376	5,339	5,425
Graduate Certificate	Pittsburgh Campus	418	436	447	424	366
	Total	418	436	447	424	366
Master's	Pittsburgh Campus	2,252	2,325	2,399	2,315	2,367
	Total	2,252	2,325	2,399	2,315	2,367
Doctorate - Research/Scholarship	Pittsburgh Campus	344	431	408	435	496
	Total	344	431	408	435	496
Doctorate - Professional Practice	Pittsburgh Campus	588	673	636	651	639
	Total	588	673	636	651	639
Unversity Total		9,510	10,130	10,364	10,260	10,433



#### DEGREES AND CERTIFICATES AWARDED BY DEGREE/CERTIFICATE CATEGORY AND SCHOOL/CAMPUS — FISCAL YEAR 2010 TO 2014

		2010	2011	2012	2013	201
Undergraduate Certificate	Dietrich School of Arts and Sciences	300	311	377	411	41
	College of General Studies	121	102	114	130	13
	Swanson School of Engineering	47	75	86	82	8
	School of Social Work					
	College of Business Administration	62	92	72	60	5
	School of Dental Medicine	31	27	26	35	1
	School of Health and Rehabilitation Sciences	55	36	49	53	6
	University Center for Social and Urban Research	6	5	6	6	1
	University Center for International Studies	212	253	231	211	21
	Johnstown	8	6	2	6	1
	Greensburg	2	6	5	3	
	Total	844	913	968	997	1,01
Associate	Johnstown	15	27	15	13	1
	Titusville	49	59	70	46	5
	Bradford	43	47	45	40	4
	Total	107	133	130	99	12
Baccalaureate	Dietrich School of Arts and Sciences	2,212	2,185	2,296	2,235	2,14
	College of General Studies	250	253	275	260	25
	School of Education	113	108	102	87	10
	Swanson School of Engineering	396	434	465	472	53
	School of Social Work	37	43	41	36	4
	School of Information Sciences	47	63	66	69	7
	College of Business Administration	535	626	543	594	60
	School of Nursing	163	201	203	240	22
	School of Pharmacy		81	92	103	8
	School of Health and Rehabilitation Sciences	221	218	211	249	27
	Johnstown	529	489	506	438	52
	Greensburg	234	259	287	261	31
	Bradford	220	259	289	295	23
	Total	4,957	5,219	5,376	5,339	5,42
Graduate Certificate	Dietrich School of Arts and Sciences	35	22	29	31	3
	School of Education	159	134	203	121	7
	Swanson School of Engineering	2	19	26	19	2
	School of Law	68	66	45	67	4
	School of Social Work	11	13	15	16	
	School of Information Sciences	2	12	11	9	
	School of Dental Medicine	15	15	14	16	1
	School of Nursing	4		2	1	
	Graduate School of Public Health	29	37	29	44	4
	School of Medicine	27	24	23	34	3



# DEGREES AND CERTIFICATES AWARDED BY DEGREE/CERTIFICATE CATEGORY AND SCHOOL/CAMPUS — FISCAL YEAR 2010 TO 2014 (continued)

		2010	2011	2012	2013	201
Graduate Certificate	School of Health and Rehabilitation Sciences	5	16	5	10	1
	University Center for International Studies	61	78	45	56	6
	Total	418	436	447	424	36
Master's	Dietrich School of Arts and Sciences	151	180	168	150	17
	Katz Graduate School of Business	375	410	363	384	37
	School of Education	349	373	401	361	28
	Swanson School of Engineering	132	166	189	176	24
	School of Law	21	15	26	20	2
	Graduate School of Public and International Affairs	184	180	190	166	19
	School of Social Work	227	224	256	204	24
	School of Information Sciences	326	309	283	255	25
	School of Dental Medicine	2	2	6	3	
	School of Nursing	95	81	103	111	8
	School of Pharmacy	2	6	7	3	
	Graduate School of Public Health	162	126	151	175	1
	School of Medicine	28	20	33	44	:
	School of Health and Rehabilitation Sciences	198	233	223	263	2
	Total	2,252	2,325	2,399	2,315	2,3
Doctorate - Research/Scholarship	Dietrich School of Arts and Sciences	129	167	185	172	19
	Katz Graduate School of Business	7	8	11	7	
	School of Education	35	48	34	54	:
	Swanson School of Engineering	52	57	50	58	(
	School of Law			2		
	Graduate School of Public and International Affairs	10	7	6	11	
	School of Social Work	5	5	2	4	
	School of Information Sciences	9	13	13	5	
	School of Nursing	1	4	4	7	
	School of Pharmacy	1	3	5	2	
	Graduate School of Public Health	37	53	34	46	
	School of Medicine	51	55	46	50	(
	School of Health and Rehabilitation Sciences	7	11	16	19	
	Total	344	431	408	435	49
Doctorate - Professional Practice	School of Law	209	253	222	241	22
	School of Dental Medicine	85	80	77	78	8
	School of Nursing	4	11	8	20	2
	School of Pharmacy	107	103	109	106	10
	School of Medicine	131	149	155	144	1
	School of Health and Rehabilitation Sciences	52	77	65	62	(
	Total	588	673	636	651	63
Unversity Total		9,510	10,130	10,364	10,260	10,4



#### DEGREES AND CERTIFICATES AWARDED BY SCHOOL/CAMPUS AND DEGREE/CERTIFICATE CATEGORY — FISCAL YEAR 2010 TO 2014

		2010	2011	2012	2013	2014
Dietrich School of Arts and Sciences	Undergraduate Certificate	300	311	377	411	418
	Baccalaureate	2,212	2,185	2,296	2,235	2,148
	Graduate Certificate	35	22	29	31	35
	Master's	151	180	168	150	172
	Doctorate - Research/Scholarship	129	167	185	172	193
	Total	2,827	2,865	3,055	2,999	2,966
College of General Studies	Undergraduate Certificate	121	102	114	130	132
ů	Baccalaureate	250	253	275	260	256
	Total	371	355	389	390	388
Katz Graduate School of Business	Master's	375	410	363	384	379
	Doctorate - Research/Scholarship	7	8	11	7	7
	Total	382	418	374	391	386
School of Education	Baccalaureate	113	108	102	87	105
	Graduate Certificate	159	134	203	121	78
	Master's	349	373	401	361	287
	Doctorate - Research/Scholarship	35	48	34	54	59
	Total	656	663	740	623	529
Swanson School of Engineering	Undergraduate Certificate	47	75	86	82	83
	Baccalaureate	396	434	465	472	537
	Graduate Certificate	2	19	26	19	21
	Master's	132	166	189	176	241
	Doctorate - Research/Scholarship	52	57	50	58	69
	Total	629	751	816	807	951
School of Law	Graduate Certificate	68	66	45	67	45
	Master's	21	15	26	20	20
	Doctorate - Research/Scholarship			2		1
	Doctorate - Professional Practice	209	253	222	241	220
	Total	298	334	295	328	286
Graduate School of Public and International Affairs	Master's	184	180	190	166	193
	Doctorate - Research/Scholarship	10	7	6	11	5
	Total	194	187	196	177	198
School of Social Work	Undergraduate Certificate					5
	Baccalaureate	37	43	41	36	43
	Graduate Certificate	11	13	15	16	9
	Master's	227	224	256	204	246
	Doctorate - Research/Scholarship	5	5	2	4	5
	Total	280	285	314	260	308



# DEGREES AND CERTIFICATES AWARDED BY SCHOOL/CAMPUS AND DEGREE/CERTIFICATE CATEGORY — FISCAL YEAR 2010 TO 2014 (continued)

		2010	2011	2012	2013	2014
School of Information Sciences	Baccalaureate	47	63	66	69	72
	Graduate Certificate	2	12	11	9	1
	Master's	326	309	283	255	257
	Doctorate - Research/Scholarship	9	13	13	5	16
	Total	384	397	373	338	346
College of Business Administration	Undergraduate Certificate	62	92	72	60	54
ő	Baccalaureate	535	626	543	594	605
	Total	597	718	615	654	659
School of Dental Medicine	Undergraduate Certificate	31	27	26	35	18
	Graduate Certificate	15	15	14	16	15
	Master's	2	2	6	3	2
	Doctorate - Professional Practice	85	80	77	78	80
	Total	133	124	123	132	115
School of Nursing	Baccalaureate	163	201	203	240	220
<u> </u>	Graduate Certificate	4	-	2	1	2
	Master's	95	81	103	111	89
	Doctorate - Research/Scholarship	1	4	4	7	5
	Doctorate - Professional Practice	4	11	8	20	24
	Total	267	297	320	379	340
School of Pharmacy	Baccalaureate		81	92	103	89
	Master's	2	6	7	3	12
	Doctorate - Research/Scholarship	1	3	5	2	5
	Doctorate - Professional Practice	107	103	109	106	104
	Total	110	193	213	214	210
Graduate School of Public Health	Graduate Certificate	29	37	29	44	48
	Master's	162	126	151	175	151
	Doctorate - Research/Scholarship	37	53	34	46	49
	Total	228	216	214	265	248
School of Medicine	Graduate Certificate	27	24	23	34	30
	Master's	28	20	33	44	35
	Doctorate - Research/Scholarship	51	55	46	50	63
	Doctorate - Professional Practice	131	149	155	144	150
	Total	237	248	257	272	278
School of Health and Rehabilitation Sciences	Undergraduate Certificate	55	36	49	53	63
	Baccalaureate	221	218	211	249	271
	Graduate Certificate	5	16	5	10	13
	Master's	198	233	223	263	283



## DEGREE AND CERTIFICATE PROGRAMS

## DEGREES AND CERTIFICATES AWARDED BY SCHOOL/CAMPUS AND DEGREE/CERTIFICATE CATEGORY — FISCAL YEAR 2010 TO 2014 (continued)

		2010	2011	2012	2013	2014
School of Health and Rehabilitation Sciences	Doctorate - Research/Scholarship	7	11	16	19	19
	Doctorate - Professional Practice	52	77	65	62	61
	Total	538	591	569	656	710
University Center for Social and Urban Research	Undergraduate Certificate	6	5	6	6	11
	Total	6	5	6	6	11
University Center for International Studies	Undergraduate Certificate	212	253	231	211	215
	Graduate Certificate	61	78	45	56	69
	Total	273	331	276	267	284
Johnstown	Undergraduate Certificate	8	6	2	6	13
	Associate	15	27	15	13	16
	Baccalaureate	529	489	506	438	522
	Total	552	522	523	457	551
Greensburg	Undergraduate Certificate	2	6	5	3	6
	Baccalaureate	234	259	287	261	319
	Total	236	265	292	264	325
Titusville	Associate	49	59	70	46	57
	Total	49	59	70	46	57
Bradford	Associate	43	47	45	40	49
	Baccalaureate	220	259	289	295	238
	Total	263	306	334	335	287
Unversity Total		9,510	10,130	10,364	10,260	10,433







## FULL-TIME AND PART-TIME EMPLOYEES BY SCHOOL AND EMPLOYEE TYPE — FALL TERM 2014

		F	aculty		Research Postdocte	Associate oral Asso			Staff		All E	Employee	S
		Full- Time	Part- Time	Total	Full- Time	Part- Time	Total	Full- Time	Part- Time	Total	Full- Time	Part- Time	Total
Pittsburgh	Dietrich School of Arts and Sciences	751	389	1,140	91	3	94	363	18	381	1,205	410	1,615
Campus	College of General Studies		3	3				18	1	19	18	4	22
	Honors College			445	1		1	14	0	14	15	10	15
	Katz Graduate School of Business	83	32	115	2		2	86	8	94	171	40	211
	School of Education <sup>2</sup>	129	1	130	4	1	5	105	17	122	238	19	257
	Swanson School of Engineering	156	13	169	47	3	50	107	5	112	310	21	331
	School of Law	44	3	47				37	2	39	81	5	86
	Graduate School of Public and International Affairs	33	5	38	1		1	23	3	26	57	8	65
	School of Social Work	34	35	69	3	1	4	105	1	106	142	37	179
	School of Information Sciences	34	22	56				21	1	22	55	23	78
	School of Dental Medicine	83	97	180	7		7	170	11	181	260	108	368
	School of Nursing	89	9	98	1		1	73	12	85	163	21	184
	School of Pharmacy	75	10	85	10		10	58	3	61	143	13	156
	Graduate School of Public Health	157	17	174	21		21	315	23	338	493	40	533
	School of Medicine	2,220	95	2,315	527	12	539	1,458	98	1,556	4,205	205	4,410
	School of Health and Rehabilitation Sciences	134	7	141	7		7	59	3	62	200	10	210
	Other Areas <sup>3</sup>	109	11	120	47	5	52	3,187	107	3,294	3,343	123	3,466
	Total	4,131	749	4,880	769	25	794	6,199	313	6,512	11,099	1,087	12,186
Regional	Johnstown	137	13	150				180	9	189	317	22	339
Campuses	Greensburg	78	20	98				101	1	102	179	21	200
	Titusville	25	23	48				37	2	39	62	25	87
	Bradford	71	24	95				125	9	134	196	33	229
	Total	311	80	391				443	21	464	754	101	855
University T	otal	4,442	829	5,271	769	25	794	6,642	334	6,976	11,853	1,188	13,041

<sup>1</sup>Includes the College of Business Administration.

<sup>2</sup>Figures do not include employees in the responsibility center entitled Education - University Service Programs.

<sup>3</sup>Other Areas include the following responsibility centers: Office of the Chancellor, Office of the Secretary of the Board of Trustees, Research Conduct and Compliance, Student Affairs, Office of the Provost and Senior Vice Chancellor, Senior Vice Chancellor for Health Sciences, University Center for International Studies, General Counsel, Pittsburgh Cancer Institute, Office of the Vice Chancellor for Institutional Advancement, Education-University Service Programs, University Library System, Computing Services and Systems Development, Facilities Management, Learning Research and Development Center, Athletics, University Center for Social and Urban Research, School of Medicine Division Administration, Executive Vice Chancellor, Office of the Chief Financial Officer, Office of the Associate Vice Chancellor for Human Resources, and Business Operations.

Notes: Figures include regular full-time and regular part-time employees. Not included are individuals employed on a temporary full-time or temporary part-time basis.



## FULL-TIME EMPLOYEES BY ETHNICITY AND GENDER — FALL TERM 2014

Pittsburgh Campus		Black or African American	Am. Indian or Alaskan Native	Asian	Native Hawaiian/ Other Pacific Islander	Hispanic or Latino	White	Two or More Races	Race Unknown	Total
Faculty	Male	48	1	483	3	78	1,845	4	8	2,470
	Female	60	1	278	2	58	1,255	3	4	1,661
	Total	108	2	761	5	136	3,100	7	12	4,131
<b>Research Associates</b>	Male	4	4	248	2	11	147	1	8	425
and Postdoctoral	Female	8	2	123		19	179	2	11	344
Associates	Total	12	6	371	2	30	326	3	19	769
Staff	Male	268	2	109	7	26	1,976	14	14	2,416
	Female	331	6	198	1	35	3,179	19	14	3,783
	Total	599	8	307	8	61	5,155	33	28	6,199
Total Employees	Male	320	7	840	12	115	3,968	19	30	5,311
	Female	399	9	599	3	112	4,613	24	29	5,788
	Total	719	16	1,439	15	227	8,581	43	59	11,099

#### Johnstown Campus

Fooulty	Male	1	1	4	2	69	1	78
Faculty		1	I	4	2		1	
	Female	1		5		52	1	59
	Total	2	1	9	2	121	2	137
Research Associates	Male							
and Postdoctoral	Female							
Associates	Total							
Staff	Male	2				80	4	86
	Female					93	1	94
	Total	2				173	5	180
Total Employees	Male	3	1	4	2	149	5	164
	Female	1		5		145	2	153
	Total	4	1	9	2	294	7	317

#### Greensburg Campus

Faculty	Male	2	2	1	32		37
	Female	1	2	3	35		41
	Total	3	4	4	67		78
<b>Research Associates</b>	Male						
and Postdoctoral	Female						
Associates	Total						
Staff	Male	3			39		42
	Female		1		58		59
	Total	3	1		97		101
Total Employees	Male	5	2	1	71		79
	Female	1	3	3	93		100
	Total	6	5	4	164		179

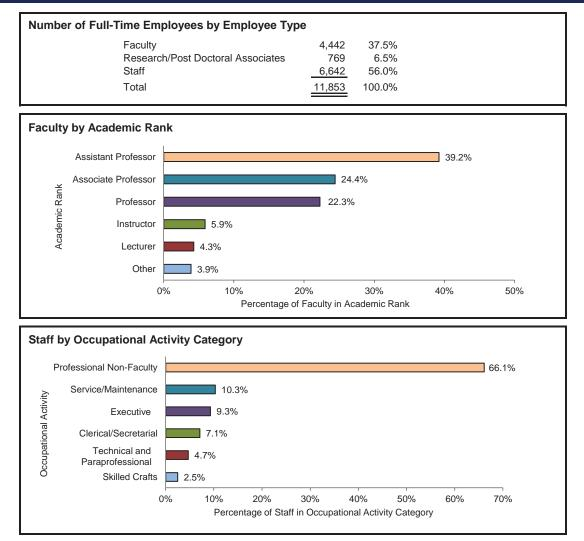


## FULL-TIME EMPLOYEES BY ETHNICITY AND GENDER — FALL TERM 2014 (continued)

Titusville Campus		Black or African American	Am. Indian or Alaskan Native	Asian	Native Hawaiian/ Other Pacific Islander	Hispanic or Latino	White	Two or More Races	Race Unknown	Total
Faculty	Male			2			9			11
	Female	1					13			14
	Total	1		2			22			25
Research Associates	Male									
and Postdoctoral	Female									
Associates	Total									
Staff	Male	1					15			16
	Female						21			21
	Total	1					36			37
Total Employees	Male	1		2			24			27
· · · · · · · · · · · · · · · · · · ·	Female	1					34			35
	Total	2		2			58			62
Bradford Campus Faculty	Male	3		6			33			42
	Female					1	28			29
	Total	3		6		1	61			71
<b>Research Associates</b>	Male									
and Postdoctoral	Female									
Associates	Total									
Staff	Male	1		1			49			51
	Female	2				1	71			74
	Total	3		1		1	120			125
Total Employees	Male	4		7			82			93
	Female	2				2	99			103
	Total	6		7		2	181			196
Total University										
Faculty	Male	54	2	497	3	81	1,988	4	9	2,638
	Female	63	1	285	2	62	1,383	3	5	1,804
	Total	117	3	782	5	143	3,371	7	14	4,442
Research Associates		4	4	248	2	11	147	1	8	425
and Postdoctoral	Female	8	2	123		19	179	2	11	344
Associates	Total	12	6	371	2	30	326	3	19	769
Staff	Male	275	2	110	7	26	2,159	14	18	2,611
	Female	333	6	199	1	36	3,422	19	15	4,031
	Total	608	8	309	8	62	5,581	33	33	6,642
Total Employees	Male	333	8	855	12	118	4,294	19	35	5,674
	Female	404	9	607	3	117	4,984	24	31	6,179
	Total	737	17	1,462	15	235	9,278	43	66	11,853



## SELECTED CHARACTERISTICS OF FULL-TIME EMPLOYEES — TOTAL UNIVERSITY — FALL TERM 2014



Notes: The charts shown on this page provide faculty and staff details, ranks and occupational activity categories, respectively. Figures include regular full-time employees. Individuals employed on a temporary basis are not included.



## FULL-TIME FACULTY BY SCHOOL AND ACADEMIC RANK — FALL TERM 2014

		Professor	Associate Professor	Assistant Professor	Instructor	Lecturer	Other	Total
Pittsburgh	Dietrich School of Arts and Sciences	212	156	164	40	177	2	751
Campus	Katz Graduate School of Business <sup>1</sup>	33	23	26		1		83
	School of Education <sup>2</sup>	18	28	36	2		45	129
	Swanson School of Engineering	48	50	52		2	4	156
	School of Law	25	7	4	2		6	44
	Graduate School of Public and International Affairs	10	8	12		3		33
	School of Social Work	3	13	15		3		34
	School of Information Sciences	9	14	9		2		34
	School of Dental Medicine	12	20	41	10			83
	School of Nursing	17	18	52	2			89
	School of Pharmacy	14	21	36	3		1	75
	Graduate School of Public Health	36	44	74	3			157
	School of Medicine	500	550	1,049	96		25	2,220
	School of Health and Rehabilitation Sciences	18	25	58	33			134
	Other Areas <sup>3</sup>	5	2	4	8		90	109
	Total	960	979	1,632	199	188	173	4,131
Regional	Johnstown	12	47	49	28	1		137
Campuses	Greensburg	4	28	30	16			78
	Titusville	2	5	9	9			25
	Bradford	11	26	23	10	1		71
	Total	29	106	111	63	2		311
University T	otal	989	1,085	1,743	262	190	173	4,442

<sup>1</sup>Includes the College of Business Administration.

<sup>2</sup>Figures do not include faculty in the responsibility center entitled Education-University Service Programs.

<sup>3</sup>Includes the following responsibility centers: Office of the Chancellor, Office of the Provost and Senior Vice Chancellor, Senior Vice Chancellor for Health Sciences, University Center for International Studies, Education-University Service Programs, University Library System, University Center for Social and Urban Research, and School of Medicine Division Administration.

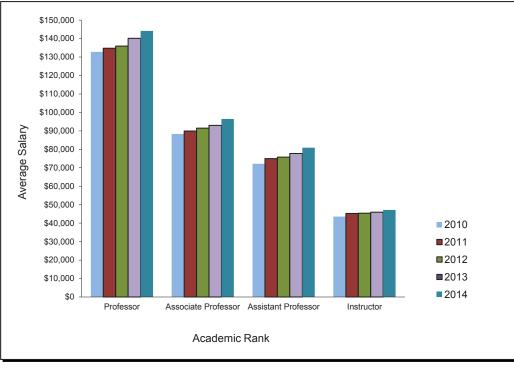
Note: Academic Rank of Other includes faculty with a primary job classification that does not correspond to a particular academic rank, such as Librarian or Teacher.

## FACT BOOK 2015



## FACULTY AND STAFF INFORMATION

## AVERAGE SALARY OF FULL-TIME INSTRUCTIONAL FACULTY BY ACADEMIC RANK, PITTSBURGH CAMPUS — FALL TERM 2010-2014



Fall Term	Professor	Associate Professor	Assistant Professor	Instructor
2010	\$132,849	\$88,372	\$72,169	\$43,555
2011	134,814	89,957	74,957	45,281
2012	135,920	91,511	75,815	45,380
2013	140,175	93,002	77,780	45,939
2014	144,189	96,431	80,915	47,149

Note: Salary figures reflect only those faculty included by definition in the American Association of University Professors (AAUP) instructional faculty salary report: *Annual Faculty Compensation Survey*. All twelve-month contract salaries have been converted to a nine-month equivalent by using a factor of 9/11 (.818181). All other contract salaries are unadjusted.



## FULL-TIME FACULTY BY SCHOOL AND HIGHEST EARNED DEGREE — FALL TERM 2014

Pittsburgh	Dietrich School of Arts and Sciences	Bachelor's	– Master's 92	PhD/ScD/ EdD 646	DMD/DDS	MD 2	JD 2	DO	DVM	Other Professional	<b>Total</b> 751
Campus	Katz Graduate School of Business <sup>1</sup>	Ū	8	75		_	_				83
	School of Education <sup>2</sup>	5	41	82			1				129
	Swanson School of Engineering	1	3	151		1					156
	School of Law		5	1			38				44
	Graduate School of Public and International Affairs		2	30			1				33
	School of Social Work		12	21						1	34
	School of Information Sciences		4	30							34
	School of Dental Medicine	3	3	20	51	5				1	83
	School of Nursing	1	6	74						8	89
	School of Pharmacy	1	3	42		1				28	75
	Graduate School of Public Health		3	132		16	5			1	157
	School of Medicine	7	11	689	4	1,475		22	5	7	2,220
	School of Health and Rehabilitation Sciences	7	36	85						6	134
	Other Areas <sup>3</sup>	2	85	13		1			8		109
	Total	35	314	2,091	55	1,501	47	22	13	53	4,131
Regional	Johnstown	3	43	91							137
Campuses	Greensburg	4	18	55						1	78
	Titusville	1	12	12							25
	Bradford	1	24	46							71
	Total	9	97	204						1	311
University	Total	44	411	2,295	55	1,501	47	22	13	54	4,442

<sup>1</sup>Includes the College of Business Administration.

<sup>2</sup>Figures do not include faculty in the responsibility center entitled Education-University Service Programs.

<sup>3</sup>Includes the following responsibility centers: Office of the Chancellor, Office of the Provost and Senior Vice Chancellor, Senior Vice Chancellor for Health Sciences, University Center for International Studies, Education-University Service Programs, University Library System, University Center for Social and Urban Research, and School of Medicine Division Administration.

Note: In some disciplines, the master's degree is considered to be the terminal degree.



## FULL-TIME FACULTY BY SCHOOL AND TENURE STATUS — FALL TERM 2014

		Tenu	ired	Tenure	Stream	Non-Tenu Non-Tenu		Tot	tal
		Total	% of Total	Total	% of Total	Total	% of Total	Total	% of Total
Pittsburgh	Dietrich School of Arts and Sciences	356	47.4%	130	17.3%	265	35.3%	751	100.0%
Campus	Katz Graduate School of Business <sup>1</sup>	44	53.0%	11	13.3%	28	33.7%	83	100.0%
	School of Education <sup>2</sup>	36	27.9%	16	12.4%	77	59.7%	129	100.0%
	Swanson School of Engineering	89	57.1%	27	17.3%	40	25.6%	156	100.0%
	School of Law	22	50.0%	3	6.8%	19	43.2%	44	100.0%
	Graduate School of Public and International Affairs	16	48.5%	9	27.3%	8	24.2%	33	100.0%
	School of Social Work	14	41.2%	2	5.9%	18	52.9%	34	100.0%
	School of Information Sciences	20	58.8%	6	17.6%	8	23.5%	34	100.0%
	School of Dental Medicine	10	12.0%	4	4.8%	69	83.1%	83	100.0%
	School of Nursing	20	22.5%	15	16.9%	54	60.7%	89	100.0%
	School of Pharmacy	16	21.3%	6	8.0%	53	70.7%	75	100.0%
	Graduate School of Public Health	46	29.3%	15	9.6%	96	61.1%	157	100.0%
	School of Medicine	428	19.3%	176	7.9%	1,616	72.8%	2,220	100.0%
	School of Health and Rehabilitation Sciences	24	17.9%	8	6.0%	102	76.1%	134	100.0%
	Other Areas <sup>3</sup>	2	1.8%			107	98.2%	109	100.0%
	Total	1,143	27.7%	428	10.4%	2,560	62.0%	4,131	100.0%
Regional	Johnstown	57	41.6%	31	22.6%	49	35.8%	137	100.0%
Campuses	Greensburg	29	37.2%	15	19.2%	34	43.6%	78	100.0%
•	Titusville	6	24.0%			19	76.0%	25	100.0%
	Bradford	34	47.9%	7	9.9%	30	42.3%	71	100.0%
	Total	126	40.5%	53	17.0%	132	42.4%	311	100.0%
University 7	Fotal	1,269	28.6%	481	10.8%	2,692	60.6%	4,442	100.0%

<sup>1</sup>Includes the College of Business Administration.

<sup>2</sup>Figures do not include faculty in the responsibility center entitled Education-University Service Programs.

<sup>3</sup>Includes the following responsibility centers: Office of the Chancellor, Office of the Provost and Senior Vice Chancellor, Senior Vice Chancellor for Health Sciences, University Center for International Studies, Education-University Service Programs, University Library System, University Center for Social and Urban Research, and School of Medicine Division Administration.

Note: Due to rounding, percentages shown may not add to 100%.



## RESEARCH ASSOCIATES, POSTDOCTORAL ASSOCIATES, AND POSTDOCTORAL SCHOLARS— FALL TERM 2014

			Postdoct Full-	oral Asso Part-	ciates		toral Sch Part-	olars	Total Full- Part-			
	Time	Time	Total	Time	Time	Total	Full- Time	Time	Total	Time	Time	Total
Dietrich School of Arts and Sciences	7	2	9	84	1	85	3		3	94	3	97
Honors College	1		1							1		1
Katz Graduate School of Business				2		2				2		2
School of Education	2	1	3	2		2				4	1	5
Swanson School of Engineering	4		4	43	3	46	3		3	50	3	53
School of Social Work	3	1	4							3	1	4
Graduate School of Public and International Affairs				1		1				1		1
School of Dental Medicine	3		3	4		4				7		7
School of Nursing	1		1				6		6	7		7
School of Pharmacy	4		4	6		6	2		2	12		12
Graduate School of Public Health				21		21	5		5	26		26
School of Medicine	226	9	235	301	3	304	155	1	156	682	13	695
School of Health and Rehabilitation Sciences				7		7				7		7
Office of the Provost				2		2				2		2
University Center for International Studies	4		4	2		2				6		6
Learning Research and Development Center	29	4	33	7		7				36	4	40
University Center for Social and Urban Research	2	1	3							2	1	3
School of Medicine - Division Administration				1		1				1		1
University Total	286	18	304	483	7	490	174	1	175	943	26	969

Note: Research Associates and Postdoctoral Associates are University of Pittsburgh employees, while individuals classified as Postdoctoral Scholars, even as they are similarly invollved in postdoctoral activities, are not.





# FINANCIAL INFORMATION



## **FINANCIAL INFORMATION**

## CONSOLIDATED STATEMENTS OF ACTIVITIES — FISCAL YEAR 2013 TO 2015

	2013 Actual	2014 Actual	2015 Budget
OPERATING REVENUES			
Tuition and Fees	\$703,914	\$724,080	\$746,837
Tuition Discounts	(158,216)	(162,642)	(167,654)
Net Tuition and Fees	545,698	561,438	579,183
Commonwealth Appropriation	144,308	147,797	147,392
Commonwealth Construction Grants	43,996	40,392	30,962
Grants and Contracts	738,502	693,526	669,402
Grants and Contracts - ARRA	20,890	4,051	-
Contributions for Operations	37,359	47,047	42,078
Investment Income - Operating Investments	8,532	5,618	5,281
Endowment Distributions for Operations	87,513	96,629	103,933
Sales and Services, Rental Revenue, and Other	359,033	409,355	390,736
TOTAL OPERATING REVENUES	\$1,985,831	\$2,005,853	\$1,968,967
<b>OPERATING EXPENSES</b> See these figures expressed as functional expenses below.			
Salaries and Wages	\$867,745	\$866,178	\$877,169
Fringe Benefits	264,221	255,279	255,604
Total Compensation	1,131,966	1,121,457	1,132,773
Supplies	107,384	101,930	100,011
Business and Professional	297,487	298,161	294,785
Utilities	47,093	48,719	50,807
Maintenance and Facilities	43,248	44,046	43,754
Depreciation	151,542	159,266	170,095
Interest	44,784	42,559	42,427
Other	57,216	64,954	66,617
TOTAL OPERATING EXPENSES	\$1,880,720	\$1,881,092	\$1,901,269
CHANGE IN NET ASSETS FROM OPERATING ACTIVITIES	\$105,111	\$124,761	\$67,698
OTHER ACTIVITIES <sup>1</sup>			
Investment Gains (Losses), net of Endowment			
Distributions for Operations	187,018	446,570	n/a
Contributions for Endowment	26,015	23,755	n/a
Change in Fair Value of Interest Rate Swaps	41,166	(1,343)	n/a
Nonperiodic Changes in Benefit Plans	43,398	(23,518)	n/a
TOTAL OTHER ACTIVITIES	\$297,597	\$445,464	n/a
CHANGE IN NET ASSETS	\$402,708	\$570,225	\$67,698
NET ASSETS, BEGINNING OF YEAR	\$3,400,406	\$3,803,114	\$4,373,339
NET ASSETS, END OF YEAR	\$3,803,114	\$4,373,339	\$4,441,037
(continued on next page)			•



## **FINANCIAL INFORMATION**

## CONSOLIDATED STATEMENTS OF ACTIVITIES — FISCAL YEAR 2013 TO 2015 (continued)

FUNCTIONAL EXPENSES Based on Expenses shown above.		
Instruction	\$526,347	\$524,781
Research	671,241	638,949
Public Service	86,827	81,674
Academic Support	174,345	183,817
Libraries	48,537	48,582
Student Services	124,437	133,426
Institutional Support	125,691	137,341
Auxiliary Enterprises	123,295	132,522
TOTAL FUNCTIONAL EXPENSES	\$1,880,720	\$1,881,092

Note: Actual and budgeted figures are for the total University and are reported in thousands.

<sup>1</sup>These nonoperating activities are not included in the budget due to the inherent difficulty of projecting investment decisions, market fluctuations and changes in actuarial assumptions.

Source: Office of Budget and Financial Reporting, October 2014.

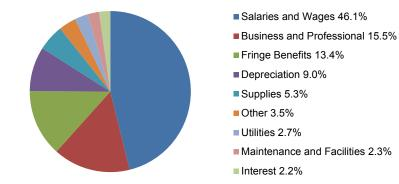


## DISTRIBUTION OF THE BUDGET, TOTAL UNIVERSITY, FISCAL YEAR 2015

#### Revenues

- Grants and Contracts 34.0%
- Net Tuition and Fees 29.4%
- Sales and Services, Rental Revenue, and Other 19.8%
- Commonwealth Appropriation 7.5%
- Endowment Distributions for Operations 5.3%
- Contributions for Operations 2.1%
- Commonwealth Construction Grants 1.6%
- Investment Income Operating Investments 0.3%

#### Expenses



Note: The revenue percentages are based upon budgeted Total Revenues of \$1.97 billion. The expense percentages are based upon budgeted Total Expenses of \$1.9 billion. The dollar amounts upon which these percentages are derived are displayed in the table "Consolidated Statements of Activites - Fiscal Year 2013 to 2015".

Source: Office of Budget and Financial Reporting, October 2014.



## UNDERGRADUATE FULL-TIME TWO-TERM TUITION RATES BY PENNSYLVANIA AND OUT-OF-STATE RESIDENCY PITTSBURGH CAMPUS SCHOOLS AND REGIONAL CAMPUSES, ACADEMIC YEAR 2010-11 TO 2014-15

For specific programs, rates may vary from those displayed in this table. These rates and those that are applicable to other students are displayed in a comprehensive schedule at the following website: <u>www.ir.pitt.edu/tuition/index.php</u>.

School / Campus	2010-11	2011-12	2012-13	2013-14	2014-15
Dietrich School of Arts and Sciences, College of General Studies,					
School of Education, and School of Social Work					
Pennsylvania residents	\$14,076	\$15,272	\$15,730	\$16,240	\$16,872
Out-of-State residents	\$23,732	\$24,680	\$25,420	\$26,246	\$27,268
College of Business Administration					
Pennsylvania residents	\$15,722	\$17,058	\$17,568	\$18,138	\$18,844
Out-of-State residents	\$26,736	\$27,804	\$28,638	\$29,568	\$30,720
Swanson School of Engineering					
Pennsylvania residents	\$15,016	\$16,292	\$16,780	\$17,324	\$17,998
Out-of-State residents	\$25,932	\$26,968	\$27,776	\$28,678	\$29,796
School of Information Sciences					
Pennsylvania residents	\$15,160	\$16,448	\$16,940	\$17,490	\$18,172
Out-of-State residents	\$25,640	\$26,664	\$27,462	\$28,354	\$29,458
School of Dental Medicine					
Pennsylvania residents	\$13,676	\$14,838	\$15,282	\$15,778	\$16,392
Out-of-State residents	\$23,618	\$24,562	\$25,298	\$26,120	\$27,138
School of Nursing and School of Health and Rehabilitation Sciences					
Pennsylvania residents	\$17,720	\$19,226	\$19,802	\$20,444	\$21,240
Out-of-State residents	\$30,162	\$31,368	\$32,308	\$33,358	\$34,658
Johnstown, Greensburg, and Bradford					
Pennsylvania residents	\$11,286	\$11,736	\$11,970	\$12,208	\$12,452
Out-of-State residents	\$21,086	\$21,928	\$22,366	\$22,812	\$23,268
Titusville					
Pennsylvania residents	\$9,942	\$10,338	\$10,544	\$10,544	\$10,754
Out-of-State residents	\$18,778	\$19,528	\$19,918	\$19,918	\$20,316

**Office of Institutional Research** 



## UNDERGRADUATE PART-TIME PER CREDIT TUITION RATES BY PENNSYLVANIA AND OUT-OF-STATE RESIDENCY PITTSBURGH CAMPUS SCHOOLS AND REGIONAL CAMPUSES, ACADEMIC YEAR 2010-11 TO 2014-15

For specific programs, rates may vary from those displayed in this table. These rates and those that are applicable to other students are displayed in a comprehensive schedule at the following website: <u>www.ir.pitt.edu/tuition/index.php</u>.

	2010-11	2011-12	2012-13	2013-14	2014-15
School / Campus					
Dietrich School of Arts and Sciences, College of General Studies,					
School of Education and School of Social Work					
Pennsylvania residents	\$586	\$636	\$655	\$676	\$703
Out-of-State residents	\$988	\$1,028	\$1,059	\$1,093	\$1,136
College of Business Administration					
Pennsylvania residents	\$655	\$710	\$732	\$755	\$785
Out-of-State residents	\$1,114	\$1,158	\$1,193	\$1,232	\$1,280
Swanson School of Engineering					
Pennsylvania residents	\$625	\$678	\$699	\$721	\$749
Out-of-State residents	\$1,080	\$1,123	\$1,157	\$1,194	\$1,241
School of Information Sciences					
Pennsylvania residents	\$631	\$685	\$705	\$728	\$757
Out-of-State residents	\$1,068	\$1,111	\$1,144	\$1,181	\$1,227
School of Dental Medicine					
Pennsylvania residents	\$569	\$618	\$636	\$657	\$683
Out-of-State residents	\$984	\$1,023	\$1,054	\$1,088	\$1,130
School of Nursing and School of Health and Rehabilitation Sciences					
Pennsylvania residents	\$738	\$801	\$825	\$851	\$885
Out-of-State residents	\$1,256	\$1,307	\$1,346	\$1,389	\$1,444
Johnstown, Greensburg, and Bradford					
Pennsylvania residents	\$470	\$489	\$498	\$508	\$518
Out-of-State residents	\$878	\$913	\$931	\$950	\$969
Titusville					
Pennsylvania residents	\$414	\$430	\$439	\$439	\$448
Out-of-State residents	\$782	\$813	\$829	\$829	\$846



### GRADUATE AND DOCTORATE-PROFESSIONAL PRACTICE FULL-TIME TWO-TERM TUITION RATES BY PENNSYLVANIA AND OUT-OF-STATE RESIDENCY PITTSBURGH CAMPUS SCHOOLS, ACADEMIC YEAR 2010-11 TO 2014-15

For specific programs, rates may vary from those displayed in this table. A comprehensive tuition rate schedule is available at the following website: <a href="http://www.ir.pitt.edu/tuition/index.php">www.ir.pitt.edu/tuition/index.php</a>.

	2010-11	2011-12	2012-13	2013-14	2014-15
School District School of Arts and Sciences, School of Education					
Dietrich School of Arts and Sciences, School of Education, and Graduate School of Public and International Affairs Pennsylvania residents Out-of-State residents	\$17,304 \$29,554	\$18,774 \$30,736	\$19,336 \$31,658	\$19,964 \$32,686	\$20,742 \$33,960
School of Social Work Pennsylvania residents Out-of-State residents	\$17,304 \$24,412	\$18,774 \$25,388	\$19,336 \$26,148	\$19,964 \$26,996	\$20,742 \$28,048
Katz Graduate School of Business Pennsylvania residents Out-of-State residents	\$23,006 \$32,510	\$24,960 \$33,810	\$25,708 \$34,824	\$26,542 \$35,954	\$27,576 \$37,356
Swanson School of Engineering Pennsylvania residents Out-of-State residents	\$19,862 \$33,934	\$21,550 \$35,290	\$22,196 \$36,348	\$22,916 \$37,528	\$23,808 \$38,990
School of Law (not LLM) Pennsylvania residents Out-of-State residents	\$25,708 \$33,334	\$27,892 \$34,666	\$28,728 \$35,704	\$29,660 \$36,864	\$30,816 \$38,300
School of Law (LLM) Pennsylvania residents Out-of-State residents	\$31,000 \$31,000	\$33,000 \$33,000	\$34,000 \$34,000	\$34,680 \$34,680	\$35,280 \$35,280
School of Information Sciences Pennsylvania residents Out-of-State residents	\$18,194 \$31,080	\$19,740 \$32,322	\$20,332 \$33,290	\$20,992 \$34,370	\$21,810 \$35,710
School of Dental Medicine (not DMD) Pennsylvania residents Out-of-State residents	\$38,668 \$47,770	\$41,954 \$49,680	\$43,212 \$51,170	\$44,616 \$52,832	\$46,356 \$54,892
School of Dental Medicine (DMD) Pennsylvania residents Out-of-State residents	\$35,984 \$43,472	\$39,042 \$45,210	\$40,212 \$46,566	\$41,518 \$48,078	\$43,136 \$49,952
School of Nursing Pennsylvania residents Out-of-State residents	\$20,288 \$24,412	\$22,012 \$25,388	\$22,672 \$26,148	\$23,408 \$26,996	\$24,320 \$28,048



### GRADUATE AND DOCTORATE-PROFESSIONAL PRACTICE FULL-TIME TWO-TERM TUITION RATES BY PENNSYLVANIA AND OUT-OF-STATE RESIDENCY PITTSBURGH CAMPUS SCHOOLS, ACADEMIC YEAR 2010-11 TO 2014-15 (continued)

For specific programs, rates may vary from those displayed in this table. A comprehensive tuition rate schedule is available at the following website: <a href="http://www.ir.pitt.edu/tuition/index.php">www.ir.pitt.edu/tuition/index.php</a>.

	2010-11	2011-12	2012-13	2013-14	2014-15
School of Pharmacy (not PharmD) Pennsylvania residents Out-of-State residents	\$20,288 \$21,800	\$22,012 \$22,672	\$22,672 \$23,352	\$23,408 \$24,110	\$24,320 \$25,050
School of Pharmacy (PharmD) Pennsylvania residents Out-of-State residents	\$21,526 \$24,946	\$23,354 \$25,942	\$24,054 \$26,720	\$27,798 \$30,870	\$28,882 \$32,072
Graduate School of Public Health Pennsylvania residents Out-of-State residents	\$20,288 \$34,682	\$22,012 \$36,068	\$22,672 \$37,150	\$23,408 \$38,356	\$24,320 \$39,850
School of Health and Rehabilitation Sciences (not AuD, CSCD, or DPT) Pennsylvania residents Out-of-State residents	\$20,288 \$34,682	\$22,012 \$36,068	\$22,672 \$37,150	\$23,408 \$38,356	\$24,320 \$39,850
School of Health and Rehabilitation Sciences (AuD, CSCD) Pennsylvania residents Out-of-State residents	\$20,288 \$24,412	\$22,012 \$25,388	\$22,672 \$26,148	\$23,408 \$26,996	\$24,320 \$28,048
School of Health and Rehabilitation Sciences (DPT) <sup>1</sup> Pennsylvania residents Out-of-State residents	\$26,307 \$32,433	\$28,863 \$34,239	\$34,344 \$39,033	\$35,460 \$40,299	\$37,944 \$43,125
School of Medicine (not MD) Pennsylvania residents Out-of-State residents	\$18,630 \$31,114	\$20,864 \$32,980	\$21,488 \$33,968	\$22,562 \$35,666	\$23,440 \$37,056
School of Medicine (MD) Pennsylvania residents Out-of-State residents	\$38,772 \$41,994	\$43,424 \$44,512	\$44,726 \$45,846	\$46,962 \$48,138	\$48,792 \$50,014

<sup>1</sup>Rates shown for this program are for three (not two) terms.



## GRADUATE PART-TIME PER CREDIT TUITION RATES BY PENNSYLVANIA AND OUT-OF-STATE RESIDENCY PITTSBURGH CAMPUS SCHOOLS, ACADEMIC YEAR 2010-11 TO 2014-15

For specific programs, rates may vary from those displayed in this table. A comprehensive tuition rate schedule is available at the following website: www.ir.pitt.edu/tuition/index.php.

Doctorate - Professional Practice figures are not shown as various rates apply, such as fractional full-time rates and per credit rates for courses that are outside the curriculum.

School	2010-11	2011-12	2012-13	2013-14	2014-15
Dietrich School of Arts and Sciences, School of Education, and Graduate School of Public Health					
Pennsylvania residents	\$701	\$760	\$782	\$807	\$838
Out-of-State residents	\$1,210	\$1,258	\$1,295	\$1,337	\$1,389
School of Social Work					
Pennsylvania residents	\$701	\$760	\$782	\$807	\$838
Out-of-State residents	\$999	\$1,038	\$1,069	\$1,103	\$1,146
Katz Graduate School of Business					
Pennsylvania residents	\$991	\$1,075	\$1,107	\$1,145	\$1,189
Out-of-State residents	\$1,546	\$1,607	\$1,655	\$1,710	\$1,776
Swanson School of Engineering					
Pennsylvania residents	\$944	\$1,024	\$1,054	\$1,088	\$1,130
Out-of-State residents	\$1,607	\$1,671	\$1,721	\$1,776	\$1,845
School of Law					
Pennsylvania residents	\$972	\$1,054	\$1,085	\$1,120	\$1,163
Out-of-State residents	\$1,464	\$1,522	\$1,567	\$1,617	\$1,680
School of Information Sciences					
Pennsylvania residents	\$743	\$806	\$830	\$856	\$889
Out-of-State residents	\$1,281	\$1,332	\$1,371	\$1,415	\$1,470
School of Dental Medicine	A4 500	<b>6</b> 4 <b>7</b> 0 4	<b>A</b> 4 <b>T</b> 00	<b>*</b> 1 • 1 1	<b>A</b> 4 045
Pennsylvania residents	\$1,599	\$1,734	\$1,786	\$1,844	\$1,915
Out-of-State residents	\$1,982	\$2,061	\$2,122	\$2,190	\$2,275
School of Nursing Pennsylvania residents	\$829	\$899	\$925	\$955	\$992
Out-of-State residents	\$829 \$999	\$099 \$1,038	\$925 \$1,069	\$955 \$1,103	\$992 \$1,146
	4999	φ1,000	ψ1,009	ψ1,103	ψ1,1 <del>4</del> 0
School of Pharmacy Pennsylvania residents	\$829	\$899	\$925	\$955	\$992
Out-of-State residents	\$893	\$928	\$955	\$986	\$992 \$1,024
	4090	ψ <del>3</del> 20	ψ <del>3</del> 55	4900	ψ1,024
Graduate School of Public Health and School of Health and Rehabilitation Sciences					
Pennsylvania residents	\$829	\$899	\$925	\$955	\$992
Out-of-State residents	\$1,423	\$1,479	\$1,523	\$1,572	\$1,633
School of Medicine					
Pennsylvania residents	\$761	\$852	\$877	\$920	\$955
Out-of-State residents	\$1,277	\$1,353	\$1,393	\$1,462	\$1,519







## SPONSORED RESEARCH AND OTHER SPONSORED PROGRAMS EXPENSES BY SCHOOL AND OTHER AREA OR PROGRAM — FISCAL YEAR 2014

	Sponsored Research	Other Sponsored <u>Programs</u>	Total
School			
School of Medicine	\$281,192	\$44,307	\$325,499
Graduate School of Public Health	53,383	12,670	66,053
Dietrich School of Arts and Sciences	47,427	5,589	53,016
School of Engineering	24,151	2,060	26,211
School of Social Work	718	17,546	18,264
School of Health and Rehabilitation Sciences	12,602	3,245	15,847
School of Education	3,905	11,824	15,729
School of Nursing	5,003	2,711	7,714
School of Pharmacy	6,145	1,330	7,475
School of Dental Medicine	5,844	320	6,164
University Center for International Studies	54	2,145	2,199
School of Information Sciences	867	919	1,786
Katz Graduate School of Business	901	549	1,450
Graduate School of Public and International Affairs	610	333	943
Bradford Campus	141	341	482
School of Law	0	292	292
Greensburg Campus	0	137	137
Johnstown Campus	0	22	22
Other Area or Program			
Western Psychiatric Institute and Clinic	61.289	12,356	73,645
University of Pittsburgh Cancer Institute	44.509	6.026	50.535
Pell Grant Program	44,509	21.792	21,792
School of Medicine Division Administration	7,593	2,709	10.302
Learning Research and Development Center	5,370	623	5,993
College Work Study Program	0	2,387	2,387
University Center for Social and Urban Research	836	1,113	1,949
Supplemental Educational Opportunity Grant Program	0	1,317	1,317
Office of the Senior Vice Chancellor, Health Sciences	26	1,317	1,309
Office of the Provost	12	1,265	1,309
National Science and Mathematics Access to Retain Talent (SMART) Grants	0	22	22
Academic Competitiveness Grant	0	3	3
Teacher Education Assistance for College and Higher Education Grants (TEACH Grants)	0	о О	0
Other	23	1,203	1,226
Other		1,203	1,220
Total	\$562,601	\$157,327	\$719,928
Less Financial Statement Adjustments			-22,351
Total per the Financial Statements			\$697,577

Notes: Figures are for the total University and are reported in thousands.

Sponsored Research, as referenced in this table, comprises both the direct costs attributable to the "Research" expense category and the indirect costs attributed to other expense categories. The direct cost portion and institutionally-funded (i.e., non-sponsored) research expenses (the latter not shown in this table) comprise the amount shown for the functional expense category "Research" for FY 2014. These data appear in the *Fact Book* table, *Consolidated Statements of Revenues, Expenses, and Changes in Net Assets, Fiscal Year 2013 to 2015.* 



## SPONSORED RESEARCH AND OTHER SPONSORED PROGRAMS — EXPENSES BY SPONSOR — FISCAL YEAR 2014

Federal	Sponsored Research	Other Sponsored Programs	Total
National Institutes of Health	\$374,952	\$35,398	\$410,350
Department of Education	4,671	29,083	33,754
National Science Foundation	19,026	3,397	22,423
Department of the Army	14,668	88	14,756
Health Resources and Services Administration	1,805	8,383	10,188
Department of Navy	7,607	0	7,607
Centers for Disease Control	5,481	30	5,511
Department of Veterans Affairs	2,220	3,190	5,410
Department of Energy	4,516	537	5,053
Department of the Air Force	3,945	0	3,945
Administration or Children and Families	0	3,847	3,847
Department of Interior	2,511	0	2,511
Agency for Healthcare Research and Quality	1,710	289	1,999
Department of Commerce	106	1,002	1,108
Other	3,525	1,382	4,907
Pass Through Funding	70,567	31,436	102,003
Total Federal	517,310	118,062	635,372
Companies and Foundations	25,980	22,233	48,213
State and Local Governments	8,855	4,689	13,544
Other Agencies and Institutions	10,456	12,343	22,799
Total	\$562,601	\$157,327	\$719,928
Less Financial Statement Adjustments			-22,351
Total per the Financial Statements			\$697,577

Notes: Figures are for the total University and are reported in thousands.

Sponsored Research, as referenced in this table, comprises both the direct costs attributable to the "Research" expense category and the indirect costs attributed to other expense categories. The direct cost portion and institutionally-funded (i.e., non-sponsred) research expenses (the latter not shown in this table) comprise the amount shown for the functional expenses category "Research" for FY 2014. These data appear in the *Fact Book* table, *Consolidated Statements of Revenues, Expenses, and Changes in Net Assets, Fiscal Year 2013 to 2015.* 



## CENTERS, INSTITUTES, LABORATORIES, AND CLINICS 2014-15

#### University Centers and Institutes<sup>1</sup>

Learning Research and Development Center University Center for International Studies University Center for Social and Urban Research University of Pittsburgh Cancer Institute

#### Centers, Institutes, Laboratories, and Clinics by School

#### **Dietrich School of Arts and Sciences**

Also, see "Jointly-Administered Centers." Academic Resource Center Allegheny Observatory Behavioral Physiology Laboratory Center for American Politics and Society Center for Combinatorial Chemistry Center for Comparative Archaeology Center for Parallel, Distributed, and Intelligent Systems Clinical Psychology Center **Discipline Based Science Education Research Center Economic Policy Institute** English Language Institute Humanities Center Institute for Statistics and Applications Less Commonly Taught Languages Center Math Assistance Center Pittsburgh Bacteriophage Institute Pittsburgh Experimental Economics Laboratory Pittsburgh Particle Physics, Astrophysics, and Cosmology Center (PITTPACC) Pittsburgh Quantum Institute Pymatuning Laboratory of Ecology Robert Henderson Language Media Center Surface Science Center World History Center The Writing Center

#### College of General Studies

McCarl Center for Nontraditional Student Success Osher Lifelong Learning Institute

#### Katz Graduate School of Business

Also, see "Jointly-Administered Centers." Artificial Intelligence Management Laboratory Center for Economic Education Center for Executive Education Center for Health and Care Work Center for Supply Chain Management David Berg Center for Ethics and Leadership

#### School of Education

Center for Motivation and Engagement Center for Urban Education Institute for International Studies in Education Office of Child Development Physical Activity and Weight Management Research Center Pittsburgh Learning Policy Center Reading Center Western Pennsylvania Writing Project

#### Swanson School of Engineering

Also, see "Jointly-Administered Centers." Basic Metals Processing Research Institute Center for Assistive Technologies

#### Swanson School of Engineering (continued)

Center for Bioengineering Center for Complex Engineered Multifunctional Materials Center for Energy Center for Industry Studies Center for Medical Innovation Center for Sustainable Transportation Infrastructure Engineering Education Research Center Engineering Research Center in Biometallics (NSF) McGowan Institute for Regenerative Medicine Manufacturing Assistance Center Mascaro Center for Sustainable Innovation Materials-Micro Characterization Laboratory Musculoskeletal Research Center Radio Frequency Identification (RFID) Center of Excellence Swanson Center for Micro and Nano Systems Swanson Center for Product Innovation

#### School of Law

Also, see "Jointly-Administered Centers." Civil Practice Clinic - Elder Law Civil Practice Clinic - Health Law Environmental Law Clinic Family Law Clinic Immigration Law Clinic Innovation Practice Institute Low Income Taxpayer Clinic Securities Arbitration Clinic



## CENTERS, INSTITUTES, LABORATORIES, AND CLINICS 2014-15

#### Centers, Institutes, Laboratories, and Clinics by School (continued)

#### Graduate School of Public and International Affairs

Also, see "Jointly-Administered Centers." Center for Disaster Management

Center for Metropolitan Studies Graduate School of Public and International Affairs Nonprofit Clinic Johnson Institute for Responsible Leadership

#### School of Social Work

Center on Race and Social Problems Child Welfare Resource Center

#### **School of Information Sciences**

Also, see "Jointly-Administered Centers." Decision Systems Laboratory Geoinformatics Laboratory Information Retrieval, Integration, and Synthesis Lab (iRiS) Institute for Information Ethics and Policy Laboratory of Education and Research on Security Assured Information Systems (LERSAIS) Personalized Adaptive Web Systems (PAWS) Lab Sara Fine Institute Teaching and Learning Research Lab (TALER) Usability Lab (U/Lab)

#### School of Dental Medicine

Also, see "Jointly-Administered Centers." Center for Craniofacial and Dental Genetics Center for Craniofacial Regeneration Center for Dental Health Research in Appalachia Center for Dental Informatics Center for Patients with Special Needs Dental Registry and DNA Repository Multidisciplinary Implant Center School of Nursing Also, see "Jointly-Administered Centers." Center for Research and Evaluation

School of Pharmacy

Also, see "Jointly-Administered Centers." Center for Education and Drug Abuse Research Center for Pharmacogenetics Computational Chemical Genomics Screening Center Pharmacodynamic Research Center Pharmacoinformatics and Outcomes Research

#### Graduate School of Public Health

Also, see "Jointly-Administered Centers." Center for Aging and Population Health Center for Free Radical and Antioxidant Health Center for Global Health Center for Health Equity Center for Healthy Environments and Community Center for LGBT Health Research Center for Occupational Biostatistics and Epidemiology Center for Public Health Practice Center for Rural Health Practice **Comparative Effectiveness Research Core Diabetes Prevention Support Center** Epidemiology Data Center HIV Prevention and Care Project Institute for Evaluation Sciences in Community Health Models of Infectious Disease Agent Study - National Center of Excellence Pennsylvania/Mid-Atlantic AIDS Education and Training Center Pennsylvania Public Health Training Center Public Health Dynamics Laboratory

School of Medicine Also, see "Jointly-Administered Centers." Advanced Center for Interventions and Services Research for Late Life Mood Disorders Alzheimer Disease Research Center Brain Trauma Research Center Center for Biologic Imaging Center for Clinical Pharmacology Center for Primary Care Community-Based Research Center for Research on Health Care Center for Research in Reproductive Physiology Cystic Fibrosis Research Center HIV/AIDS Clinical Research Program Nutrition and Obesity Research Center Ophthalmology and Visual Sciences Research Center Pittsburgh Center for Pain Research Westmoreland County Community Neurosurgery

#### School of Health and Rehabilitation Sciences

Also, see "Jointly-Administered Centers." Center for Balance Disorders - Jordan Center Center for Emergency Medicine Centers for Rehab Services Cognitive Skills Enhancement Program - Hiram G. Andrews Center Department of Communication Science and Disorders, CHP Eye & Ear Institute, University of Pittsburgh Medical Center Engineering Research Center - Quality of Life Technology Neuromuscular Research Laboratory Rehabilitation Engineering Research Center on Spinal Cord Injury Rehabilitation Engineering Research Center on Telerehabilitation



## CENTERS, INSTITUTES, LABORATORIES, AND CLINICS 2014-15

#### Centers, Institutes, Laboratories, and Clinics: Other Academic Units and the Regional Campuses

#### Office of the Provost and Senior Vice Chancellor

Center for Instructional Development and Distance Education Center for Philosophy of Science Real-time Outbreak and Disease Surveillance Laboratory

#### Office of Student Affairs

Student Health Service University Counseling Center

#### University Center for International Studies Also, see "Jointly-Administered Centers." African Studies Program Asian Studies Center Center for Latin American Studies Center for Russian and East European Studies European Studies Center European Union Center of Excellence Global Studies Center

University Library System Center for American Music

#### Johnstown Campus

John P. and Joyce Murtha Center for Continuing Education and Professional Development

#### **Bradford Campus**

Academic Coaching and Tutoring Center Advising Center Allegheny Institute of Natural History American Refining Group/Harry R. Halloran Jr. Energy Institute Center for Leadership and Service Center for Rural Health Practice Mathematics Center Writing Center

#### Centers, Institutes, Laboratories, and Clinics by School: Jointly-Administered Centers

Dietrich School of Arts and Sciences/Health Sciences <sup>2</sup>	Dietrich School of Arts and Sciences/Swanson
Drug Discovery Institute	School of Engineering
	Center for Molecular and Materials Simulations
Dietrich School of Arts and Sciences/Health Sciences <sup>2</sup> /	Center for Simulation and Modeling
School of Law	Petersen Institute of NanoScience and Engineering
Center for Bioethics and Health Law	
	Graduate School of Public and International Affairs/
Dietrich School of Arts and Sciences/School of Medicine	Katz Graduate School of Business
Center for Neuroanatomy with Neurotropic Viruses	Center for Conflict Resolution and Negotiation
Center for the Neural Basis of Cognition	
Center for Neuroscience	Graduate School of Public and International Affairs/
Conte Center for the Neuroscience of Mental Disorders	University Center for International Affairs
Pittsburgh Institute for Neurodegenerative Diseases	Matthew B. Ridgway Center for International Security Studies
University Community Leaders and Individuals with Disabilities Center	

#### Health Sciences<sup>2</sup>

Center for Continuing Education in the Health Sciences Center for Environmental Oncology Center for Injury Research and Control Center for Postdoctoral Affairs Division of Laboratory Animal Resources Genomics and Proteomics Core Laboratories Head and Neck Cancer Specialized Program of Research Excellence Health Policy Institute Institute for Clinical Research Education Lung Cancer Specialized Program of Research Excellence National Center for Multiscale Modeling of Biological Systems Pittsburgh AIDS Center for Treatment Safar Center for Resuscitation Research Systems Neuroscience Institute



## CENTERS, INSTITUTES, LABORATORIES, AND CLINICS 2014-15

#### Centers, Institutes, Laboratories, and Clinics by School: Jointly-Administered Centers (continued)

#### Health Sciences<sup>2</sup>/Bioengineering

Center for Vascular Remodeling and Regeneration Magnetic Resonance Research Center McGowan Institute for Regenerative Medicine Pittsburgh Claude D. Pepper Older Americans Independence Center VA Engineering Resource Center

#### Health Sciences<sup>2</sup>/Children's Hospital of Pittsburgh/ Magee-Womens Hospital and Research Institute Pittsburgh Cytogenetics Laboratory

#### Health Sciences<sup>2</sup>/UPMC

Brain Institute Center for Assistive Technology Center for Health Security Center for Sports Medicine Center for Vaccine Research Clinical and Translational Science Institute Institute on Aging Institute for Personalized Medicine Peter M. Winter Institute of Simulation Education and Research Physical Therapy Clinical and Translational Research Center Swallowing Disorders Center University of Pittsburgh Cancer Institute

Katz Graduate School of Business/University Center for International Studies International Business Center

School of Health and Rehabilitation Sciences/Swanson School of of Engineering/VA Pittsburgh Health Care System/UPMC Human Engineering Research Laboratories (HERL) School of Health and Rehabilitation Sciences/VA Pittsburgh Health Care System/UPMC University of Pittsburgh Model Center on Spinal Cord Injury

School of Law/University Center for International Studies Center for International Legal Education

School of Medicine/Children's Hospital of Pittsburgh Benedum Pediatric Trauma Program Pediatric Center for Neuroscience Pediatric Clinical and Translational Research Center Pediatric Imaging Research Center Pediatric Neurosurgery Division Pediatric Neurotrauma Center

School of Medicine/Children's Hospital of Pittsburgh/ Magee-Womens Hospital and Research Institute Fetal Diagnosis and Treatment Center University of Pittsburgh Diabetes Institute

School of Medicine/Magee-Womens Hospital and Research Institute

Center for Diabetes and Pregnancy Center for Family Planning Research Center for Fertility and Reproductive Endocrinology Ovarian Cancer Center of Excellence Pittsburgh Development Center The Women's Research Program for Bladder and Pelvic Health

School of Medicine/School of Information Sciences/UPMC Division of Pathology Informatics School of Medicine/UPMC

Affect Regulation and Adolescent Brain Center American Parkinson Disease Association Center for Advanced Arthritis Institute Anatomic Pathology Centers of Excellence Asthma Institute Bariatric Center of Excellence **Benedum Geriatrics Center** Brachial Plexus and Peripheral Nerve Injury Center and Clinic Brain and Spine Injury Center Center for Advanced Brain Magnetic Source Imaging Center for ALS Research Center for Audiology Center for Balance Disorders Center for Clinical Neurophysiology Center for Diabetes and Endocrinology Center for Emergency Medicine of Western Pennsylvania Center for Endovascular and Exovascular Therapy Center for Hemochromatosis and Iron Overload Disorders Center for Innovation in Restorative Medicine Center for Image-Guided Neurosurgery Center for Integrative Medicine Center for Intestinal Health and Nutrition Support Center for Liver Diseases Center for Overcoming Problem Eating Center for Pathology Informatics Center for Surgical Pain Management Center for Translational Mental Health Research Center for Women's Digestive Health Charles T. Campbell Eye Microbiology Laboratory Clinical Research, Investigation, and Systems Modeling of Acute Illness Center



## CENTERS, INSTITUTES, LABORATORIES, AND CLINICS 2014-15

School of Medicine/UPMC (continued)

#### Centers, Institutes, Laboratories, and Clinics by School: Jointly-Administered Centers (continued)

#### School of Medicine/UPMC (continued)

Comprehensive Epilepsy Center Comprehensive Lung Center Comprehensive Prostate and Urologic Cancer Center Cosmetic Surgery and Skin Health Center Cranial Base Surgery Center Cranial Nerve and Brainstem Disorders Program Cutaneous Oncology Center **Digestive Disorders Center** Emphysema COPD Research Center Eve Center Fox Center for Vision Restoration Gastrointestinal Cancer Prevention and Treatment Center Heart, Lung, and Esophageal Surgery Institute Heart and Vascular Institute Hillman Cancer Center Human Neural Prosthetics Program Inflammatory Bowel Disease Center Institute for Doctor-Patient Communication Institute for Rehabilitation and Research Institute to Enhance Palliative Care Kidney Stone Center Late-Life Depression Evaluation and Treatment Center LHAS Women's Heart Center Limb Preservation Center Magee-Womens Research Institute Magnetic Resonance Research Center

McGowan Institute for Regenerative Medicine Minimally Invasive Endoneurosurgery Center Model Center on Spinal Cord Injury Model Center on Traumatic Brain Injury Neurogastroenterology and Motility Center Neurosurgical Oncology Center Neurosurgical Spine Services Division Nuclear Magnetic Resonance Spectroscopy Program Osteoporosis Prevention and Treatment Center Pancreas and Biliary Center PET Research Center Rheumatoid Arthritis Center Simmons Center for Interstitial Lung Disease Skull Base Surgery Center Sleep Medicine Center Spasticity Evaluation and Treatment Institute STAR Center (Services for Teens at Risk) Stroke Institute Surgical Epilepsy Center Thomas E. Starzl Transplantation Institute University of Pittsburgh Asthma Center University of Pittsburgh Headache Center Vascular Medicine Institute Weight Management and Wellness Center

School of Medicine/VA Pittsburgh Health Care System Center for Health Equity and Research Promotion Geriatric Research Education and Clinical Center

Swanson School of Engineering/School of Information Scien Graduate School of Public Health/School of Medicine Center for National Preparedness

University of Pittsburgh/Carnegie Mellon University Center for the Neural Basis of Cognition Pittsburgh Center for Social History Pittsburgh Mind/Body Center Pittsburgh NMR Center for Biomedical Research

University of Pittsburgh/Carnegie Mellon University/Duquesn University/UPMC/Windber Research Institute Pittsburgh Tissue Engineering Initiative

University of Pittsburgh/Carnegie Mellon University/Westingh Electric Corporation Pittsburgh Supercomputing Center

University-wide Institute of Politics

'Centers and institutes in the category "University Centers and Institutes" are distinguished by organizational permanence, programmatic autonomy, and an annual operating budget fiscally independent of any other academic, research and/or services unit.

Western Psychiatric Institute and Clinic

<sup>2</sup>Centers and institutes listed are jointly administered by two or more schools of the Health Sciences, including: Graduate School of Public Health, School of Dental Medicine, School of Health and Rehabilitation Sciences, School of Nursing, School of Pharmacy, and School of Medicine.

Notes: The centers, institutes, laboratories, and clinics listed are University of Pittsburgh or University affiliated organizations. They are either single or multidisciplinary in scope, and are generally involved in some combination of education, research or service activities. Each center, institute, laboratory, and clinic is listed under the name of the unit with which it is associated.

Source: Office of the Provost, March 2015.





# LIBRARY COLLECTIONS AND SERVICES



## LIBRARY COLLECTIONS AND SERVICES

## LIBRARY COLLECTIONS — UNIVERSITY LIBRARY SYSTEM, HEALTH SCIENCES LIBRARY SYSTEM, LAW LIBRARY AND UNIVERSITY TOTAL FISCAL YEAR 2013 AND 2014

	2013	2014
University Library System <sup>1</sup>		
Titles Held	4,337,866	4,632,470
Volumes Held	6,297,864	6,621,624
E-books - Included in Volumes Held	1,128,598	1,265,835
Health Sciences Library System <sup>2</sup>		
Titles Held	160,333	148,776
Volumes Held	312,100	284,210
E-books - Included in Volumes Held	4,669	3,622
_aw Library		
Titles Held	384,142	437,054
Volumes Held	221,575	218,243
E-books - Included in Volumes Held		
Jniversity Total		
Titles Held	4,882,341	5,218,300
Volumes Held	6,831,539	7,124,077
E-books - Included in Volumes Held	1,133,267	1,269,457

<sup>1</sup>The University Library System includes the Allegheny Observatory Library, Archives Service Center, African American Collection, Buhl Social Work Collection, Center for American Music, Chemistry Library, Computer Science Collection, Special Collections, Bevier Engineering Library, East Asian Collection, Frick Fine Arts Library, Hillman Library, Katz Graduate School of Business Library, Langley Library, Music Library, Library Collections Storage Unit, and the libraries located at the regional campuses of Bradford, Greensburg, Johnstown and Titusville.

<sup>2</sup>The Health Sciences Library System includes the Falk Library of the Health Sciences, the UPMC Shadyside Libraries, and the Children's Hospital Library.

Note: The figures shown for Titles Held and Volumes Held reflect items in all formats - print and electronic.

Source: University Library System, December 2014.



## LIBRARY COLLECTIONS AND SERVICES

## LIBRARY SERVICES — UNIVERSITY LIBRARY SYSTEM, HEALTH SCIENCES LIBRARY SYSTEM, LAW LIBRARY AND UNIVERSITY TOTAL FISCAL YEAR 2013 AND 2014

	University Li	ibrary System <sup>1</sup>	Health Science	s Library System	າ <sup>2</sup> Law	Library	Univer	sity Total
	2013	2014	2013	2014	2013	2014	2013	2014
Circulation Transactions	201,700	170,594	16,997	11,989	2,359	1,870	221,056	184,453
Interlibrary Loans	53,395	49,915	18,512	20,602	474	300	72,381	70,817
Reference Transactions	41,651	43,239	17,496	15,766	1,851	1,894	60,998	60,899
Library Instruction Sessions	631	601	230	454	87	67	948	1,122
Number of Participants in Instruction Sessions	14,984	13,308	4,419	4,450	1,200	688	20,603	18,444
Visitors (Gate Counts)		1,798,484		231,913				2,030,397
Digital Services – All Libraries								
Number of Regular Searches in Database	es						7,389,327	8,403,027
Number of Full Text Article Downloads							9,467,724	9,222,912

<sup>1</sup>The University Library System includes the Allegheny Observatory Library, Archives Service Center, African American Collection, Buhl Social Work Collection, Center for American Music, Chemistry Library, Computer Science Collection, Special Collections, Bevier Engineering Library, East Asian Collection, Frick Fine Arts Library, Hillman Library, Katz Graduate School of Business Library, Langley Library, Music Library, Library Collections Storage Unit, and the libraries located at the regional campuses of Bradford, Greensburg, Johnstown and Titusville.

<sup>2</sup>The Health Sciences Library System includes the Falk Library of the Health Sciences, the UPMC Shadyside Libraries, and the Children's Hospital Library.

Source: University Library System, December 2014.



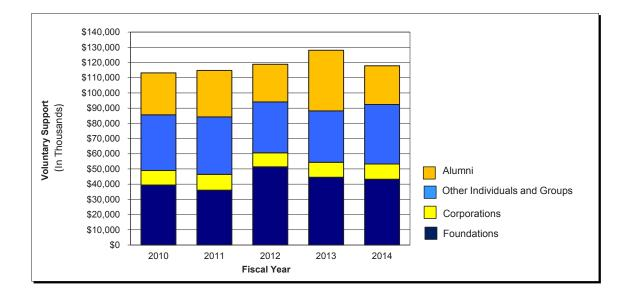


# **INSTITUTIONAL ADVANCEMENT**



## INSTITUTIONAL ADVANCEMENT

## VOLUNTARY SUPPORT BY SOURCE OF GIVING - FISCAL YEAR 2010 TO 2014



		Other Individuals			Voluntary Support
Fiscal Year	Alumni	and Groups	Corporations	Foundations	All Sources
2010 <sup>1</sup>	\$27,570,630	\$36,630,185	\$9,540,956	\$39,461,066	\$113,202,837
2011	30,541,059	37,750,730	10,414,786	36,053,547	114,760,122
2012	24,798,899	33,418,750	9,270,886	51,382,080	118,870,615
2013	39,858,294	33,743,560	9,851,223	44,573,310	128,026,387
2014	25,419,554	39,199,010	9,990,835	43,247,075	117,856,474

<sup>1</sup>*Voluntary Support, All Sources* had initially been reported as \$109,568,495. These FY 2010 figures have been restated to include Gifts Held by Others and other corrections.

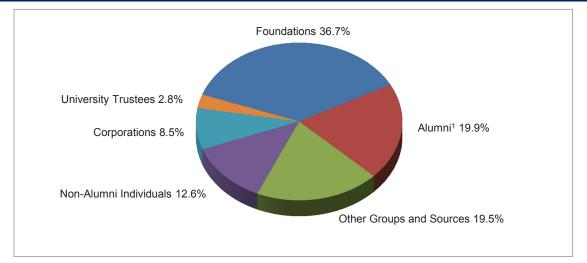
Note: Voluntary Support figures shown in this table are point-in-time, and as such, serve only as a reference point. Other presentations of these data may take into account changes in donor specifications and various other developments.

Source: Institutional Advancement, October 2014.



## INSTITUTIONAL ADVANCEMENT

## VOLUNTARY SUPPORT BY SUPPORT CATEGORY - FISCAL YEAR 2014



Support Category	Voluntary Support
Foundations	\$43,247,075
Alumni <sup>1</sup>	23,446,553
Other Groups and Sources	22,976,923
Non-Alumni Individuals	14,855,295
Corporations	9,990,835
University Trustees	3,339,793
Support Category Total	\$117,856,474

<sup>1</sup>University of Pittsburgh alumni who serve as members of the University Board of Trustees are included under the support category designated as *University Trustees*.

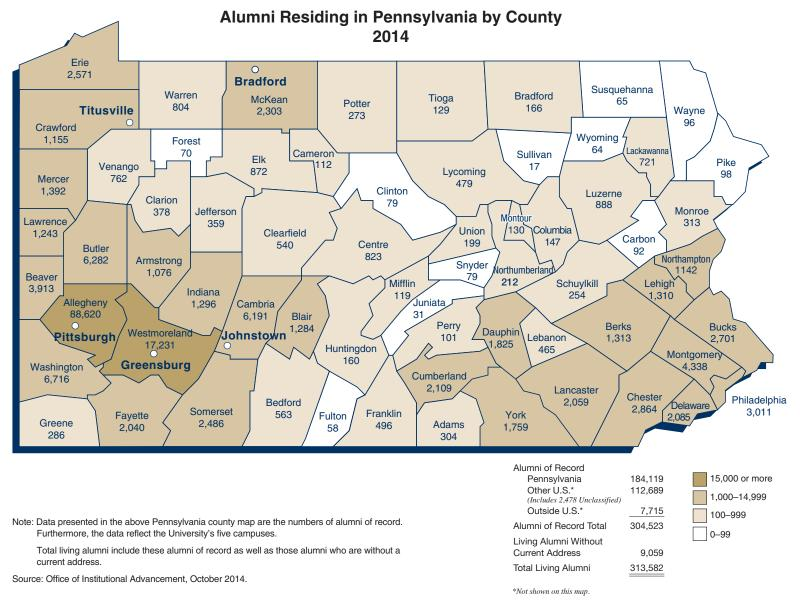
Note: Voluntary Support figures shown in this table are point-in-time, and as such, serve only as a reference point. Other presentations of these data may take into account changes in donor specifications and various other developments.

Source: Institutional Advancement, October 2014.

## FACT BOOK 2015



## **INSTITUTIONAL ADVANCEMENT**



## FACT BOOK 2015



## **INSTITUTIONAL ADVANCEMENT**

